



Complaints made to the Office of the Police Ombudsman for Northern Ireland

Quarterly Statistical Bulletin Quarter 4 2024/25

Published April 2025



Introduction

The Police Ombudsman for Northern Ireland (the Office) provides an independent, impartial system for the assessment and investigation of complaints about the conduct of police officers in Northern Ireland.

A police complaint is an expression of dissatisfaction by a member of the public about the service they have received.

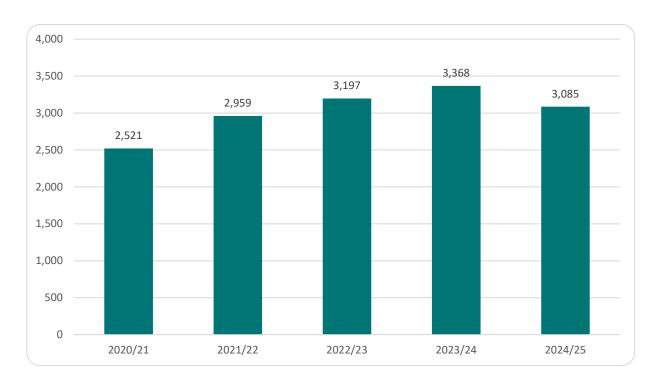
This quarterly bulletin¹ presents statistics on the number of complaints received by the Office in 2024/25.

It also compares the level of complaints with previous years, helping to identify trends in the number and nature of the complaints received.

How many complaints did the Office receive?

- During 2024/25, the Office received 3,085 complaints.
- This was a decrease of 8% when compared with 2023/2024.

Figure 1: Number of complaints received by the Police Ombudsman's Office, 2020/21 to 2024/25.



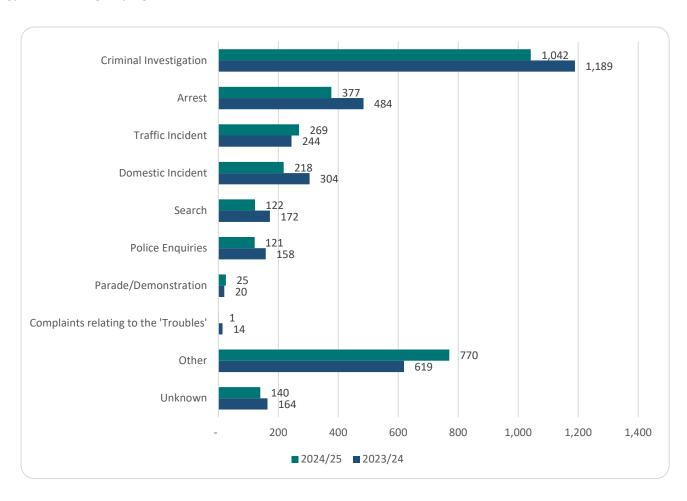
¹ The statistics for this bulletin are based on information extracted from the Police Ombudsman's Case Handling system (CHS) on 14th April 2025.

How did these complaints arise?

In order to try and get a better understanding of what sorts of interactions might give rise to complaints about the police or police conduct, the Police Ombudsman's Office collects information on the background or context of the complaint.

- 'Criminal investigation' was the most common main factor² underlying complaints in 2024/25. This accounted for 34% of complaints received during this time.
- Complaints arising from 'Police Searches' had the largest percentage decrease³ (29%) in 2024/25 when compared with the last year.

Figure 2: Comparison of the main factor behind complaints received between 2023/24 and 2024/25.



² The main complaint factor refers to the main situation giving rise to the complaint.

³ Percentage difference is only calculated when the base number is greater than 50.

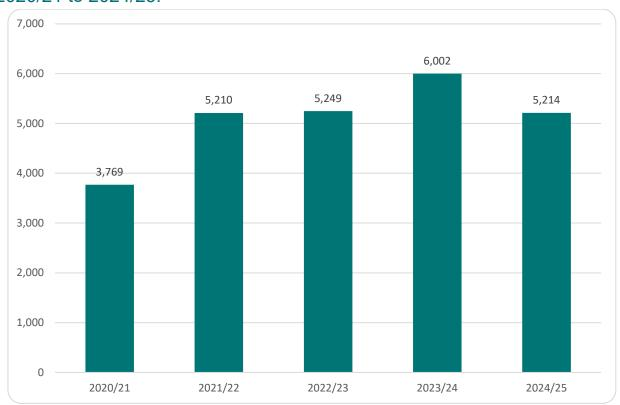
What were the complaints about?

A person who makes a complaint may be dissatisfied with different aspects of their interaction with the police. In such cases, we break the complaint down into 'allegations'. This helps to capture more detailed information about the complaint and often explains the root cause of the person's concerns.

How many allegations did the Office receive?

- During 2024/25, the Office received 5,214 allegations.
- This was a decrease of 13% when compared with 2023/2024.

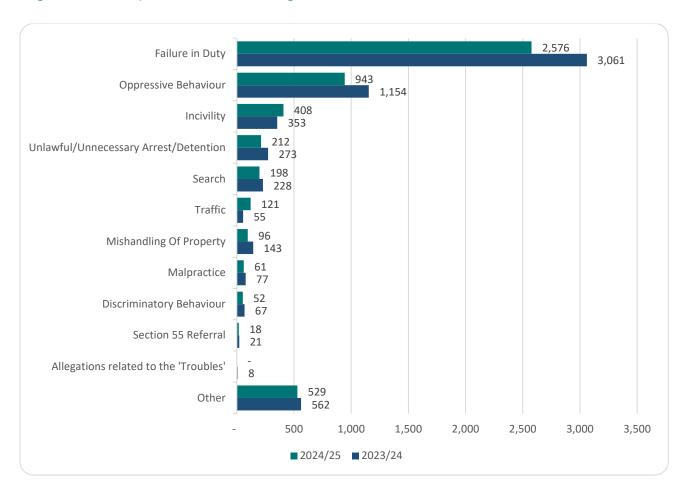
Figure 3: Number of allegations received by the Police Ombudsman's Office, 2020/21 to 2024/25.



What were the allegations?

- The most common allegation received in 2024/25 was 'Failure in Duty', accounting for 49% of all allegations received.
- Allegations received about 'Mishandling of Property' had the largest percentage decrease⁴ (33%) when compared with last year.
- Allegations about 'Traffic Incidents' had the largest percentage increase during the year (120%).
- The top 5 allegations were:
 - Failure in duty: 2,576 allegations (49%)
 - Oppressive behaviour: 943 allegations (18%)
 - Incivility: 408 allegations (8%)
 - Unlawful/Unnecessary Arrest/Detention: 212 allegations (4%)
 - Search: 198 allegations (4%)

Figure 4: Comparison of the allegations received between 2023/24 and 2024/25.



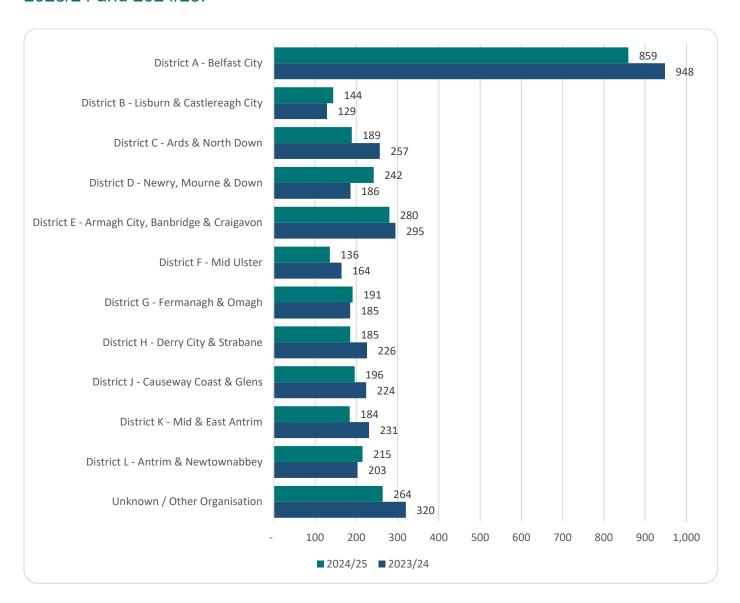
⁴ Percentage difference is only calculated when the base number is greater than 50

Where did the complaints happen?

When a complaint is received we use the location of the incident that led to the complaint to allocate it to a specific policing district.

- The number of complaints decreased across seven of the 11 policing districts during 2024/25, when compared with last year.
- 28% of the complaints received were linked to District A Belfast City.

Figure 5: Comparison of the complaints received in each police district during 2023/24 and 2024/25.



Additional Information

Data Use

The information presented in this document has been produced to meet the needs of our key users who need timely information on the number of complaints and allegations received by the Police Ombudsman's Office (the Ombudsman, the Office or PONI). The main users of this quarterly bulletin are the Police Ombudsman for Northern Ireland the Police Service of Northern Ireland (PSNI) and the Northern Ireland Policing Board (NIPB). This statistical update is the outcome of consultation with these users, and provides them with access to information which they can use to form discussions at their regular meetings.

Prior to the 2024/25 year this report contained an additional table detailing information on Officers who had been complained about multiple times in the last year. After a review of the information we produce for PSNI this data is no longer produced and as a result has been removed from the report.

Understanding the Statistics

The number of complaints received by the Police Ombudsman's Office includes complaints made by members of the public relating to the conduct of PSNI officers or those employed by other organisations under the Office's remit⁵. The number of complaints also includes those matters that have been referred to the Police Ombudsman's Office from other organisations⁶, and any matter that the Police Ombudsman has decided is in the public interest to investigate.

There are a number of factors that may influence whether or not a person makes a complaint to the Police Ombudsman's Office. It is important when drawing conclusions from the statistics not to take a simplistic view but to consider the following factors:

- The number and nature of police operations conducted;
- The performance of police officers;
- The level of interaction between the public and the police;
- The awareness of the Police Ombudsman's Office, knowledge of how to make a complaint, and public confidence in the Office;
- The size of the police service;
- Changes to the PSNI's or the Offices' procedures;
- The level of crime;
- The number of public order incidents; and
- Population demographics.

Each complaint the Police Ombudsman's Office receives is made up of one or more allegations. The allegation describes the types of behaviours being complained about or the separate issues making up the complaint. For example, a person may make a complaint stating a police officer had pushed them *and* was rude. This would be recorded as one complaint with two allegations. The number of allegations received also includes a small number of residual matters, these are matters of concern identified during an investigation that were not originally detailed in the complaint, typically these account for around 1% to 2% of the allegations received.

⁵ The Office's remit extends to: Police Service of Northern Ireland including Designated Civilians, the Belfast Harbour Police, The Belfast International Airport Police, the Ministry of Defence Police, the National Crime Agency, 'serious' complaints regarding mutual aid police officers from Great Britain and 'serious' complaints regarding certain Home Office employees (immigration officers, designated customs officials and custom revenue officials).

⁶ The Police Service of Northern Ireland (PSNI), Public Prosecution Service (PPS), Northern Ireland Policing Board (NIPB) and the Department of Justice (DOJ).

Care should be taken when comparing the number of complaints or allegations received at police district level as some of the differences between districts may reflect variations in their composition, such as the degree of urbanization, level of deprivation and the balance between the resident population, day-time population and the night-time economy.

It is also important to note that the system is live and data may therefore be subject to future revisions.

Further information

A more detailed break-down of the types of complaints and allegations received by the Police Ombudsman's Office over the last five years, as well as presenting information on the outcomes of complaints, is presented in the 'Annual Statistical Bulletin of the Police Ombudsman for Northern Ireland'. This is available on the Office's <u>website</u>.

An additional geographic breakdown of the types of complaints and allegations received by the Police Ombudsman in previous years is available on the NISRA Data Portal.

If you would like information on other statistics published by the Police Ombudsman's Office please see the statistics and research page on the Police Ombudsman's <u>website</u>.

Publication

The Police Ombudsman's Office will publish information throughout the year on a quarterly basis. Where possible, this information will be published on the Police Ombudsman's website at 9:30am on the fourth Thursday of the month following the end of the quarter. In some instances however it may be necessary to publish the bulletin earlier or later in the quarter. A more detailed publication will be published at the end of the financial year concentrating on the trends in the number of complaints and allegations received over the last five years⁷.

The first quarterly update of 2025/26 is due to be published on Thursday 24th July 2025 and it will include statistics up to the 30th June 2025.

User Feedback

We continuously welcome your feedback or comments on the statistics released. If you would like to forward your views or to receive notifications of statistical releases please email your contact details to info@Policeombudsman.org further contact details are available on the back page of this bulletin.

⁷ This year the Annual Statistical Bulletin will be published on our website on 5th June 2025.



Additional copies of this and other publications are available from:

Information and Communications Unit
Police Ombudsman for Northern Ireland
New Cathedral Buildings
11 Church Street
Belfast
BT1 1PG

Telephone: 028 9082 8634

Witness Appeal Line: 0800 0327 880 Email: info@policeombudsman.org

These publications and other information about the work of the Police Ombudsman for Northern Ireland are also available on the Internet at:

Website: www.policeombudsman.org

