

Northern Ireland Estimates

2017-2018





Department of Finance November 2017 The Stationery Office



© Crown Copyright 2017

The text in this document (excluding the Royal Arms and other departmental or agency logos) may be reproduced free of charge in any format or medium providing it is reproduced accurately and not used in a misleading context. The material must be acknowledged as Crown copyright and the title of the document specified.

Where we have identified any third party copyright material you will need to obtain permission from the copyright holders concerned. For any other use of this material please write to:

Office of Public Sector Information, Information Policy Team, Kew, Richmond, Surrey, TW9 4DU or e-mail: licensing@opsi.gov.uk

ISBN 9780339000360

Printed in the UK by The Stationery Office Limited on behalf of the Controller of Her Majesty's Stationery Office P002896560 11/17





	_
 Department of Agriculture, Environment and Rural Affairs	
Department for Communities	
 Department for the Economy	
 Department of Education	
 Department of Education – Teachers' Superannuation	
 Department of Finance	
 Department of Finance – Superannuation and Other Allowances	
 Department of Health	
Department of Health – Health and Social Care Pension Scheme	
Department for Infrastructure	•
 Department of Justice	
Department of Justice – Northern Ireland Judicial Pensions Scheme	
The Executive Office	
Food Standards Agency	_
Northern Ireland Assembly Commission	
Northern Ireland Audit Office	
Northern Ireland Authority for Utility Regulation	
Northern Ireland Public Services Ombudsman	
 Public Prosecution Service for Northern Ireland	







iv



Contents

	Page
Guide to Northern Ireland Estimates	
Section 1 Introduction to Northern Ireland Estimates]
Table 1.1 Main Estimates Request for Resources (RfRs) Structure	2
Table 1.2 Summary of provision by Department and RfR – 2015-16 to 2017-18	4
Section 2 Resource-based Supply Arrangements	8
Section 3 Accountability and Audit of Estimates	11
Glossary	12
2017-18 Estimates of Northern Ireland Departments:	
Department of Agriculture, Environment and Rural Affairs	15
Department for Communities	33
Department for the Economy	57
Department of Education	75
Department of Education – Teachers' Superannuation	95
Department of Finance	109
Department of Finance - Superannuation and Other Allowances	127
Department of Health	141
Department of Health – Health and Social Care Pension Scheme	159
Department for Infrastructure	173
Department of Justice	191
Department of Justice – Northern Ireland Judicial Pension Scheme	209
The Executive Office	223
Other Public Bodies	
Food Standards Agency	241
Northern Ireland Assembly Commission	255
Northern Ireland Audit Office	271
The Northern Ireland Authority for Utility Regulation	289
Northern Ireland Public Services Ombudsman	305





319

Public Prosecution Service for Northern Ireland







SECTION 1

Introduction to Northern Ireland Estimates

Role of Estimates

1.1. Estimates set out the detailed spending plans of Northern Ireland departments and form the basis for the authorisation of sufficient funding and resources for services as detailed in the corresponding Budget Act.

Resource-based format of the Estimates

- 1.2. Estimates are presented on a resource basis but approval is required for both resource consumption and cash spend. The resource-based Supply arrangements are described in detail in **Section 2**.
- 1.3. The Estimates along with the associated legislation provide the appropriate authority for the Northern Ireland departments' spending. Departments draw up Resource Accounts on the basis of their actual expenditure and these accounts are subject to audit by the Comptroller and Auditor General for Northern Ireland. Accounts are also laid before the Northern Ireland Assembly.

Main Estimates

1.4. The Main Estimates in this volume give details of provision, both resources and cash, proposed during 2017-18.

Northern Ireland Estimates

1.5. The provision sought in these Estimates is based on the public expenditure plans for the Northern Ireland Departments.

NI Departmental Expenditure Limit and Annually Managed Expenditure

- 1.6. Public expenditure for Northern Ireland is subject to two separate controls Departmental Expenditure Limits (DEL) and Annually Managed Expenditure (AME). DEL and AME together make up Total Managed Expenditure (TME). During the Budget process the main focus was on the DEL, in that the greater part of the DEL (known as the 'Assigned DEL') is subject to allocation in accordance with local needs and priorities.
- 1.7. DEL totals are fixed for a multi-year period in Spending Reviews, whereas AME is controlled on an annual basis, based on updated forecasts. This is because AME is largely comprised of demand-led programmes (e.g. social security benefits, pension schemes, etc.), which cannot be reasonably subject to multi-year limits.

Consolidated Fund of Northern Ireland

.8 Northern Ireland has a separate Consolidated Fund, which is funded by a Block grant voted by Parliament as part of the Supply Estimates of the Northern Ireland Office, and by local revenues. The cash requirements of departments will be met from issues from the Consolidated Fund of Northern Ireland. The detailed accounts of the Consolidated Fund of Northern Ireland will be presented each year by the Department of Finance in the Public Income and Expenditure Account.

Accruing Resources

1.9. Under Section 8 of the Government Resources and Accounts Act (NI) 2001, a direction on the actual use of accruing resources is provided by way of a DoF Minute. The Minute directs the use as accruing resources of such sums shown in the Estimates as would otherwise have been required to be surrendered to the Consolidated Fund of Northern Ireland. The source of all types of income to be offset against the gross requirements is shown in the form of a Note to each Estimate.

Northern Ireland Estimates Structure

- 1.10. Under the resource-based Estimates process, each department presents one Estimate, comprising of one or more Requests for Resources (RfRs)¹. The Estimates consist of a total of 21 RfRs for 2017-18 which are grouped by department see Table 1.1.
- 1.11. Table 1.2 compares the proposed provision for 2017-18, the provision for 2016-17 and the outturn for 2015-16. The table shows the net resources for each RfR and the net cash requirement for each Estimate.

¹ With the exception of DE, DoF, DoH and DoJ that also produce separate Estimates for the Superannuation Schemes.



Table 1.1 Main Estimates Request for Resources (RfRs) Structure

RfR	DEPARTMENT/RfR DESCRIPTOR
	Department of Agriculture, Environment and Rural Affairs
A	Promote sustainable development of the agri-food industry and the countryside; stimulate the economic and social revitalisation of rural areas; protect and enhance the natural environment; promote sustainable development of the sea fishing and aquaculture industries; and manage, protect develop and expand forests in a sustainable way.
	Department for Communities
A	Providing a fair system of financial help to those in need; tackling disadvantage; promoting social and economic equality; personal development; tackling poverty; social exclusion; services that encourage family based child maintenance arrangements; access to decent, affordable, sustainable homes and housing support services; improving the physical, economic, community and social environment of neighbourhoods, towns and cities; securing excellence and equality across culture, arts and leisure, and developing a confident, creative, informed and healthy society; helping people into employment; protecting, conserving and enhancing our diverse built heritage and supporting principles of sustainable development, so that it can be enjoyed by future generations; promoting and protecting the interests of children, older people, people with disabilities, and other socially excluded groups.
	Department for the Economy
A	To promote a competitive, sustainable and inclusive economy through investment in skills, economic infrastructure, research and innovation, and business development.
	Department of Education
A	Ensuring that all young people, through participation at school, reach the highest possible standards of educational achievement, that will give them a secure foundation for lifelong learning and employment; and develop the values and attitudes appropriate to citizenship in an inclusive society.
В	Promoting, through the youth service and children's services, the personal and social development of children and young people and assisting them to gain knowledge, skills and experience to reach their full potential as valued individuals. Encouraging children and young people to develop mutual understanding and promote recognition of, and respect for cultural diversity, human rights, equality of opportunity and social inclusion.
	Department of Education - Teachers' Superannuation
A	Providing a pension scheme for persons covered by the Teachers' Superannuation Scheme.
	Department of Finance
A	To help the Executive secure the most appropriate and effective use of resources and services for the benefit of the community and deliver quality, cost effective and efficient public services and administration in the department's areas of executive responsibility.
	Department of Finance – Superannuation and other allowances
A	Providing for payments to persons covered by the Northern Ireland Civil Service (NICS) Pension Arrangements, the Civil Service Compensation Scheme (NI), [CSCS(NI)] and the Civil Service Injury Benefit Scheme (NI), [CSIB(NI)].
	Department of Health
A	Providing high quality health and social care services and promoting good health and wellbeing.
В	Providing effective fire fighting, rescue and fire safety services.
	Department of Health - Health and Social Care Pension Scheme
A	Providing a pension scheme for persons employed in health and social care.
	Department for Infrastructure
A	Building for the future by shaping the region and promoting economic growth; developing our infrastructure in a sustainable way; and connecting people to opportunities and services.







RfR	DEPARTMENT/RfR DESCRIPTOR
	Department of Justice
A	To support, develop and administer an efficient, effective and responsive justice system; to uphold and sustain the rule of law; to prevent crime; to maintain a secure and humane prison service and reduce the risks of re-offending.
	Department of Justice - Northern Ireland Judicial Pension Scheme
A	Providing a pension scheme for persons covered by the Northern Ireland Judicial Pension Scheme.
	The Executive Office
A	Driving investment and sustainable development; making people's lives better through support for equality, human rights and community relations; and the effective operation of the institutions of Government.
	Food Standards Agency
A	Improving food safety and promoting healthy eating.
	Northern Ireland Assembly Commission
A	Supporting the work of the Northern Ireland Assembly.
	Northern Ireland Audit Office
A	Providing audit and other assurance services and promoting economy, efficiency and effectiveness in the use of public funds and resources.
	Northern Ireland Authority for Utility Regulation
A	Regulating the electricity, gas, water and sewerage industries.
	Northern Ireland Public Services Ombudsman
A	Investigating complaints of maladministration and investigating and adjudicating on local government ethical standards.
	Public Prosecution Service for Northern Ireland
A	Increasing public confidence in the criminal justice system through independent, fair and effective prosecutions.







Table 1.2 Summary of provision by Department and RfR – 2015-16 to 2017-18

£'000

		2017- Prov		2016-2017 Provision		2015- Out	
RfR	Department/RfR Descriptor	(1) Net Resources	Net Cash Require- ment	(1) Net Resources	Net Cash Require- ment	(1) Net Resources	Net Cash Require- ment
	Department of Agriculture, Environment and Rural Affairs	272,571	255,176	275,167	270,813	230,492	245,142
A	Promote sustainable development of the agri-food industry and the countryside; stimulate the economic and social revitalisation of rural areas; protect and enhance the natural environment; promote sustainable development of the sea fishing and aquaculture industries; and manage, protect, develop and expand forests in a sustainable way.	272,571	255,176	275,167	270,813	230,492	245,142
	Department for Communities	4,386,339	4,281,732	4,354,450	4,257,319	4,236,305	4,079,380
A	Providing a fair system of financial help to those in need; tackling disadvantage; promoting social and economic equality; personal development; tackling poverty; social exclusion; services that encourage family based child maintenance arrangements; access to decent, affordable, sustainable homes and housing support services; improving the physical, economic, community and social environment of neighbourhoods, towns and cities; securing excellence and equality across culture, arts and leisure, and developing a confident, creative, informed and healthy society; helping people into employment; protecting, conserving and enhancing our diverse built heritage and supporting principles of sustainable development, so that it can be enjoyed by future generations; promoting and protecting the interests of children, older people, people with disabilities, and other socially excluded groups. Department for the Economy	4,386,339 951,225	4,281,732 1,239,505	4,354,450 998,483	4,257,319 1,189,053	4,236,305 843,733	4,079,380 1,203,739
A	To promote the growth of a competitive, sustainable and inclusive economy through investment in skills, economic infrastructure, research and	<u> </u>		-			
	innovation, and business development.	951,225	1,239,505	998,483	1,189,053	843,733	1,203,739







		2017- Provi		2016- Prov		2015- Out	
RfR	Department/RfR Descriptor	(1) Net Resources	Net Cash Require- ment	(1) Net Resources	Net Cash Require- ment	(1) Net Resources	Net Cash Require- ment
	Department of Education	2,243,186	2,274,175	2,318,797	2,352,122	2,132,767	2,150,594
A	Ensuring that all young people, through participation at school, reach the highest possible standards of educational achievement, that will give them a secure foundation for lifelong learning and employment; and develop the values and attitudes appropriate to citizenship in an inclusive society.	2,192,777		2,268,788		2,089,544	
В	Promoting, through the youth service and children's services, the personal and social development of children and young people and assisting them to gain knowledge, skills and experience to reach their full potential as valued individuals. Encouraging children and young people to develop mutual understanding and promoting recognition of, and respect for cultural diversity, human rights, equality of opportunity and social inclusion.	409		50,009		43,223	
	Department of Education – Teachers' Superannuation	616,777	196,509	471,970	171,778	513,506	156,149
A	Providing a pension scheme for persons covered by the Teachers' Superannuation Scheme.	616,777	196,509	471,970	171,778	513,506	156,149
	Department of Finance	218,061	205,757	195,389	192,217	197,067	181,748
A	To help the Executive secure the most appropriate and effective use of resources and services for the benefit of the community and deliver quality, cost effective and efficient public services and administration in the department's areas of executive responsibility.	218,061	205,757	195,389	192,217	197,067	181,748
	Department of Finance – Superannuation and Other allowances	618,000	135,000	479,823	84,233	558,622	148,659

Table continues

5



T.1.1	a 1 2 acutional						
Tabi	e 1.2 continued	2017- Provi		2016- Prov		2015- Out	
RfR	Department/RfR Descriptor	(1) Net Resources	Net Cash Require- ment	(1) Net Resources	Net Cash Require- ment	(1) Net Resources	Net Cash Require- ment
A	Providing for payments to persons covered by the Northern Ireland Civil Service (NICS) Pension Arrangements, the Civil Service Compensation Scheme (NI), [CSCS(NI)] and the Civil Service Injury Benefit Scheme (NI), [CSIB(NI)].	618,000	135,000	479,823	84,233	558,622	148,659
	Department of Health	5,113,697	5,121,088	4,736,299	4,708,091	4,505,120	4,480,268
A	Providing high quality health and social care services and promoting good health and wellbeing.	5,015,848		4,644,947		4,421,539	
В	Providing effective fire fighting, rescue and fire safety services.	97,849		91,352		83,581	
	Department of Health – Health and Social Care Pension Scheme	1,141,550	-	833,655	-	894,972	-
A	Providing a pension scheme for persons employed in health and social care.	1,141,550		833,655	-	894,972	-
	Department for Infrastructure	786,738	845,246	784,182	783,698	781,212	764,712
A	Building for the future by shaping the region and promoting economic growth; developing our infrastructure in a sustainable way; and connecting people to opportunities and services.	786,738	845,246	784,182	783,698	781,212	764,712
	Department of Justice	1,362,968	1,268,995	1,446,871	1,315,979	1,254,361	1,219,002
A	To support, develop and administer an efficient, effective and responsive justice system; to uphold and sustain the rule of law; to prevent crime; to maintain a secure and humane prison service and reduce the risks of re-offending.	1,362,968	1,268,995	1,446,871	1,315,979	1,254,361	1,219,002
	Department of Justice – Northern Ireland Judicial Pension Scheme	500	350	200	-	-27	-
A	Providing a pension scheme for persons covered by the Northern Ireland Judicial Pension Scheme.	500	350	200	-	-27	-
	The Executive Office	199,013	196,012	65,083	63,964	94,428	79,831
A	Driving investment and sustainable development; making people's lives better through support for equality, human rights and community relations; and the effective operation of the institutions of Government.	199,013	196,012	65,083	63,964	94,428	79,831







			-2018 ision		-2017 ision		-2016 turn
RfR	Department/RfR Descriptor	(1) Net Resources	Net Cash Require- ment	(1) Net Resources	Net Cash Require- ment	(1) Net Resources	Net Cash Require- ment
	OTHER PUBLIC BODIES						
	Food Standards Agency	8,301	8,889	8,163	8,146	8,431	8,434
A	Improving food safety and promoting healthy eating.	8,301	8,889	8,163	8,146	8,431	8,434
	Northern Ireland Assembly Commission	41,054	36,583	45,003	41,333	43,763	40,665
A	Supporting the work of the Northern Ireland Assembly.	41,054	36,583	45,003	41,333	43,763	40,665
	Northern Ireland Audit Office	7,778	8,002	8,006	8,341	8,237	7,604
A	Providing audit and other assurance services and promoting economy, efficiency and effectiveness in the use of public funds and resources.	7,778	8,002	8,006	8,341	8,237	7,604
	Northern Ireland Authority for Utility Regulation	316	2,895	372	1,901	253	-
A	Regulating the electricity, gas, water and sewerage industries.	316	2,895	372	1,901	253	-
	Northern Ireland Public Services Ombudsman	2,586	2,538	2,229	2,155	1,951	2,041
A	Investigating complaints of maladministration and investigating and adjudicating on local government ethical standards.	2,586	2,538	2,229	2,155	1,951	2,041
	Public Prosecution Service for Northern Ireland	36,977	37,596	32,631	33,887	38,073	36,344
A	Increasing public confidence in the criminal justice system through independent, fair and effective prosecutions.	36,977	37,596	32,631	33,887	38,073	36,344
	TOTAL	18,007,637	16,116,048	17,056,773	15,485,030	16,343,266	14,804,312

(

⁽¹⁾ Total resources net of operating accruing resources



SECTION 2

Resource-based Supply Arrangements

2.1 Under the resource-based Estimates process, each Northern Ireland department produces a single Estimate, with the exception of departments administering public service pension schemes. These pension schemes are presented as separate Estimates.

Structure

- 2.2 Each Estimate is produced in a standard format, and is structured on an objective and function basis. Under this presentation the Estimate is subdivided into "Requests for Resources" (RfRs), each of which equates to a departmental objective. Each RfR is further divided by expenditure category i.e. Departmental Expenditure Limits, Annually Managed Expenditure and Non-Budget, each containing lines equating to individual functions. Each RfR within an Estimate is identified by an alpha indicator, with each line denoting an individual function being identified by a numerical indicator.
- 2.3 Estimates consist of the following parts:
 - Introduction;
 - Part I (including the Ambit(s));
 - Part II Subhead detail and Resource to Cash reconciliation table; and
 - Part III Extra receipts payable to the Consolidated Fund (income and cash).
- 2.4 In order to enhance the information available, Estimates may also be accompanied by:
 - Statement of Comprehensive Net Expenditure (SCNE);
 - Reconciliation of resource expenditure between Estimates, Accounts and Budgets;
 - Reconciliation of capital expenditure between Estimates and Budgets;
 - Accruing Resources (ARs) Analysis;
 - Notional Charges Analysis;
 - Consolidated Fund Extra Receipts (CFERs) Analysis; and
 - Explanation of Accounting Officer Responsibilities.

Introduction

- 2.5 The introduction consists of a single page, comprising:
 - the department's main aim;
 - cross-references to any related Estimates;
 - · details of any actual or contingent liabilities; and,
 - reference indicating where the symbols are explained (if applicable).

Part I

- 2.6 Part I of each Estimate will contain the following key facts:
 - (i) the net provision sought (i.e. the amount of resources by RfR and the net cash requirement for the financial year);
 - (ii) a formal description of all the services covered by the Estimate, known as its Ambit. The Ambit clearly indicates the scope of the expenditure cover (including capital expenditure), and associated resources sought in each RfR contained within the Estimate; and
 - (iii) the department which will account for the Estimate,
- 2.7 No expenditure may be incurred or financed from the Estimate which is in excess of the net totals shown, or which is not covered by the Ambit. Ambits are kept under review to ensure that they properly describe the purposes for which expenditure may be incurred.
- 2.8 The Ambit in Part I of the Estimate must be clearly descriptive of the functions to be carried out by the department as should the descriptions attaching to individual lines within an RfR in Part II. However, the title of each RfR must be objective-based in order to provide a link with the Statement of Operating Costs by Departmental Operating Segment of the resource account, the purpose of which is to inform users of the accounts as to how resources have been divided between the department's segments.







Part II and III

- 2.9 The following two parts of the Estimate provide a further breakdown of the expenditure for which approval is being sought and detail of income.
- 2.10 The first section of Part II of the Estimate is in a tabular or matrix format.
- 2.11 Each Estimate is split into one or more RfRs, each relating to one of the department's main objectives. Each RfR shows a breakdown of expenditure in accordance with the following expenditure headings:
 - Departmental Expenditure (DEL),
 - Annually Managed Expenditure (AME), and
 - · Non-Budget.
- 2.12 Beneath these levels, each RfR may contain one or more functional lines as necessary. The individual resource item/cell within the RfR sections is the "subhead" against which the expenditure is accounted for.
- 2.13 The different types of expenditure within the Estimate are shown in the vertical breakdown of the table. Each of the columns numbered 1 to 10 is expressed in accruals terms. Columns 1 to 6 fall within the Resource Budget and show all voted current expenditure scored on an accruals basis. Columns 1 and 2 show direct expenditure by the department and its agencies and other bodies within the resource accounting boundary. Column 3 shows grants and transfers to bodies outside the resource accounting boundary, including grants to persons. All of these three columns include amounts in respect of the current consumption of assets, but do not include the amounts associated with the acquisition of capital items.
- 2.14 Amounts authorised by the Assembly to be applied against gross requirements are referred to as "Accruing Resources" (ARs). ARs within the Resource Budget are shown in column 5 of the Part II table. The total of the ARs amounts identified against each RfR line are subject to the legislature's control. ARs are deducted from the total of gross resource expenditure shown in Column 4 to give a net total amount (Column 6). The identified net totals against each RfR are also subject to the legislature's control.
- 2.15 Columns 7 and 8 show the non-Resource Budget elements of the Estimate and are also scored on an accruals basis. Column 7 shows forecast capital investment and Column 8 shows forecast ARs, which relate to non-operating cost items such as income from the disposal of fixed assets. The total amount of non-operating ARs are subject to the legislature's control.
- 2.16 Column 9 of the Estimate shows net total resource figures for the prior year, while the final column of the Estimate shows net total resources for the outturn year 2015-16. These figures are for comparative purposes and will be adjusted as far as possible to be consistent with the Estimate format for the current year.
- 2.17 A detailed explanation of the reconciliation between the net resource total and the Net Cash Requirement is shown in the second section of Part II. The Net Cash Requirement is also subject to the legislature's control. Capital expenditure is outside the Resource Budget, but the cash required to finance capital expenditure has to be provided. This therefore forms part of the cash requirement, which means that capital expenditure is added to the net resource total. Non-cash items, (e.g. depreciation), which were included in the Resource Budget, are then removed and the cash effects of various adjustments relating to movements in working capital (stock, debtors and creditors) and changes in provisions are shown.
- 2.18 The net effect of these changes results in the identification of the department's Net Cash Requirement, which is the amount of cash required from the Consolidated Fund of Northern Ireland in the year in question for the department to carry out its business as specified in the Ambit.
- 2.19 The net resources required, accruing resource totals, net cash requirement and the Ambit will be reproduced in the Budget Act and together provide the statutory authority for the expenditure and associated financing.







2.20 Part III of the Estimate shows the extra receipts payable to the Consolidated Fund of Northern Ireland. This seeks to notify the legislature of the department's forecast of amounts to be paid directly to the Consolidated Fund of Northern Ireland, and not taken as offsetting ARs. Amounts are shown both for forecast income and forecast cash receipts (the former being an accruals measure). Data for the two prior years analysed by income and cash receipts is also shown.

Other statements, 2.21 tables and notes

- 2.21 The statements and tables are accompanied by notes providing additional information about the specific nature of the department's plans, details of grants in aid, changes in accounting policies etc.
- 2.22 The Estimates and supporting statements and notes provide an explanation of the expenditure to be financed from funds made available through the Budget Act.
- 2.23 Those elements from the departmental Main Estimates which will be reproduced in the Budget Act and which together provide the statutory authority for the expenditure, consist of the net resources required and operating and non-operating accruing resources totals by RfR, the net cash requirement for the Estimate as a whole and the Ambit.

Contingent liabilities

2.24 The Introduction to each Estimate includes details, where appropriate, of any contingent liabilities in force, which, if they matured, would involve the voting of additional expenditure through the Estimate.

Accruing Resources

- 2.25 Certain income specified in the Estimates may be applied as ARs offset against gross requirements and authorised to be used for the service of the year ending 31 March 2018. The source of all types of income making up the ARs is explained in an analysis in the form of a Note to each Estimate which provides a breakdown of forecast ARs for 2017-18 and comparison with the two prior years. Each table distinguishes, where appropriate, between operating ARs and non-operating ARs (the latter mainly the proceeds from asset sales).
- 2.26 Each Note to the Estimate includes comprehensive AR footnotes so that resource AR items are listed first, followed by non-operating AR items.

Symbols

- 2.27 For convenience, the symbols used throughout Northern Ireland Estimates are reproduced below:
 - The accounts of this body are audited by the Comptroller and Auditor General for Northern Ireland and presented to the Northern Ireland Assembly
 - The accounts of this body are audited by auditors appointed by the Department (or Minister) and presented to the Assembly. The books and accounts are also open to inspection by the Comptroller and Auditor General for Northern Ireland.
 - The accounts of this body are audited by auditors appointed by the Department (or Minister) and presented to the Northern Ireland Assembly.
 - The accounts of this body are audited by auditors appointed by its Board and are presented to both the Department and the Northern Ireland Assembly. The accounts are also open to inspection by the Comptroller and Audit General for Northern Ireland.
 - † The accounts of the Northern Ireland Water are audited by auditors appointed by the Board with the consent of the DfI Minister. The accounts are laid before the Assembly in accordance with Article 276 of the Water and Sewerage Services Order (NI) 2006.
 - Extra receipts which are classified as "Non-Budget" and are surrendered to the Consolidated Fund as extra receipts.
 - Items where provision is sought under the sole authority of Part 1 of the Estimate and of the confirming Budget Act.







SECTION 3

Accountability and Audit of Estimates

Accountability

by the Department of Finance as an Accounting Officer for that department. The appointment carries with it responsibility for accounting to the Northern Ireland Assembly for the amounts voted to meet the department's annual Supply Estimate. If additional senior managers within a department are made responsible for particular RfRs within the departmental Estimate the Department of Finance appoints them as Additional Accounting Officers. In such cases, the permanent head of the department will be appointed as Principal Accounting Officer.

Resource accounts

3.2 At the end of the financial year a Resource account is prepared for each Estimate which, after being certified by the Comptroller and Auditor General for Northern Ireland (and reported on where necessary), will be laid before the Northern Ireland Assembly.

Accounting symbols

3.3 The accounting and audit arrangements for grants in aid are indicated by a common set of symbols which are illustrated in the list of symbols at page 10.







Glossary

Accounting officer A person appointed by DoF or designated by a department to be accountable for the operations

of an organisation and the preparation of its accounts. The appointee is, by convention, usually the Head of a department or other organisation or the Chief Executive of a non-departmental

public body (NDPB).

Accruals basis The principle, which may be used as a basis for the preparation of financial statements, that

revenues and costs should be dealt with in the accounts for the period in which they are earned

or incurred, so far as this is consistent with the concept of prudence in accounting.

Accruing resources Income received by a department which it is authorised to retain (rather than surrender to the

> Consolidated Fund of Northern Ireland) to offset related expenditure. Such income is voted in the Estimates and the Budget Bill and accounted for in departmental resource accounts.

Administration costs Administration costs reflect the resources consumed directly by departments and agencies in

providing central government services. Administration costs include pay, superannuation,

travel and subsistence, current expenditure on accommodation etc.

Ambit A formal description of the services for which authority for resource consumption and

associated financing requirements is sought.

Annually Managed Expenditure

Expenditure not subject to firm multi-year limits and is usually demand-led.

Budget Acts Annual Acts, which gives formal approval to departmental Supply Estimates and confers

formal legal authority to departments for expenditure. The Budget Bill when enacted becomes

the Budget Act.

Capital expenditure Spending on the creation of assets, above a certain capitalisation threshold, which are expected

> to be used for a period of at least one year. It includes the construction or extension and alteration of buildings, purchase of buildings, land and equipment, including machinery, plant

and other assets.

Consolidated Fund of Northern Ireland

The NI Executive's current account operated by DoF, into which are paid Northern Ireland's Block Grant, local revenues and other non-tax receipts and from which voted Supply/cash is

paid to departments and statutory Standing Services are also paid.

With effect from 1 April 1998 the Northern Ireland Civil Contingencies Fund ceased to exist. Where there is a need to finance urgent expenditure in anticipation of Assembly approval,

application must now be made to the Consolidated Fund of Northern Ireland.

Consolidated Fund Standing Services

Payments for services which has been decided, by statute, should be met directly from the Consolidated Fund of Northern Ireland rather than being voted annually (e.g. salaries of Judges, the Comptroller and Auditor General, pensions to certain former Office Holders etc.)

Contingent Liability A potential liability where the amount and likelihood of payment are uncertain but recognised

that future expenditure may arise if certain conditions are met or certain events happen.

Depreciation A measure of the wearing out, consumption or other reduction in the useful life of a fixed asset

whether arising from use, deterioration, the passage of time or obsolescence through

technological or market changes.

Departmental **Expenditure Limit**

A budgetary control or limit on spending - both voted and non-voted provision and includes that expenditure which is generally within the department's control and can be managed

within fixed multi-year limits.

Estimates Estimates set out in detail the amounts of cash and net resources required (taking account of

planned receipts) for public services for one financial year for each department.

Extra receipts payable to the Consolidated Fund of Northern Ireland

Receipts and income which the Assembly has not authorised to be used as an Accruing

Resource and is surrendered to the Consolidated Fund of Northern Ireland.

Financial year

(CFERs)

The year from 1 April in one year to 31 March of the following year.

12



Statement of Comprehensive Net Expenditure (SoCNE) A financial statement showing resources that are expected to be consumed during the year in support of the Department's administration and programme expenditure net of departmental income. The SoCNE takes account of both Supply and non-Supply expenditure and income within the departmental accounting boundary as defined in the Financial Reporting Manual (FReM). The SoCNE, thus, shows a broader picture of the department's planned activities for the year than that provided in Part II of the Estimate. Also known as Combined Statement of Comprehensive Net Expenditure.

Grant

An unrequited payment to an individual or body, in the private or public sector to reimburse expenditure on agreed items or functions. See 'Subsidy'.

Grant-in-aid

A grant from voted provision to a particular organisation or body where any unexpended balances of the sums issued during the financial year will not be liable for surrender to the Consolidated Fund of Northern Ireland.

Line

A group of subheads in an estimate equating to a functional area or subdivision of a functional area.

Northern Ireland Audit Office Office of the Northern Ireland Comptroller and Auditor General (C&AG) which audits the resource accounts of government bodies and carries out value for money inspections within the bodies it audits.

Objective

A specifically planned achievement which contributes towards a department's aim. An Objective should be expressed in a way which allows achievement of the aim to be assessed.

Outturn

Actual expenditure.

Request for Resources

(RfRs)

The functional level into which departmental Estimates may be split. RfRs contain a number of functions being carried out by the department in pursuit of one or more of that

department's objectives.

Resource account

An end of year account of a government department's resource consumption and spending of monies voted in the Budget Act which compares the estimate with actual resources consumed, payments made and receipts brought to account, and explains any substantial differences. A resource account is prepared for each Estimate in line with the Financial Reporting Manual (FReM).

Resource accounting

The accruals basis on which annual departmental accounts are prepared.

Resource budgeting

The extension of resource accounting principles and practices to the processes by which public expenditure is planned and controlled by government.

Subhead

A single item/cell within a line in the Part II: Subhead Detail of an Estimate, which is separately identified in the resource account. Subheads within the Estimate are identified by line and column (in that order), for example within an RfR the "other current" subhead within the first line would be identified as subhead X - 1/2 of RfR X.

Subsidy

A grant (i.e. an unrequited payment) to a producer or trader which is deemed to benefit the consumer by reducing the selling price of the products. See also 'grant'.

Supply procedure

This is a collective term for processes that deal with the scrutiny and approval of Estimates.











Main Estimate 2017-18

Department of Agriculture, Environment and Rural Affairs









DEPARTMENT OF AGRICULTURE, ENVIRONMENT AND RURAL AFFAIRS

Introduction

- 1. The vision of the Department of Agriculture, Environment and Rural Affairs is for a thriving and sustainable economy, environment and rural community.
- 2. Symbols are explained in the guide at the front of this volume.







Part I

RfR A: Promote sustainable development of the agri-food industry and the countryside; stimulate the economic and social revitalisation of rural areas; protect and enhance the natural environment; promote sustainable development of the sea fishing and aquaculture industries; and manage, protect, develop and expand forests in a sustainable way.

£.

Net Resource Requirement

272,571,000

Net Cash Requirement

255,176,000

Amounts required in the year ending 31 March 2018 for use by the Department of Agriculture, Environment and Rural Affairs on:

RfR A: Promote sustainable development of the agri-food industry and the countryside; stimulate the economic and social revitalisation of rural areas; protect and enhance the natural environment; promote sustainable development of the sea fishing and aquaculture industries; and manage, protect, develop and expand forests in a sustainable way.

the provision of agricultural and educational services, research and development and grants to societies, associations, institutions and clubs for agri-food purposes and rural development; provision of veterinary services including animal health and welfare, contingency planning and exercising, veterinary public health, international veterinary certification of live animals and animal products, payments of compensation to farmers for animals culled in disease control programmes; developing expertise in wildlife interventions; provision of policy support and legislation for the agri-food and equine industries, veterinary medicines, dog control and rural needs; protection for all aspects of animal, bee and plant health and welfare; protection and conservation of sea fisheries, inland fisheries and aquaculture; grants and grants-in-aid for the Agri-Food and Biosciences Institute, the Loughs Agency of the Foyle, Carlingford and Irish Lights Commission, the Northern Ireland Fishery Harbour Authority, the Livestock and Meat Commission for Northern Ireland and the Agricultural Wages Board for Northern Ireland; grants for scientific services by other bodies; providing hardship assistance; conservation; natural heritage; environmental legislation and protection; operation of the carrier bag levy; payments for Coastal Communities Fund projects; regulation, maintenance, protection, development and conservation of forests and preparation for wind-farm development; payments under European Union Programmes and funds including the Common Agricultural Policy and disallowance; payments to district councils and other approved delivery bodies; administration costs; severance payments and associated non-cash items.

The Department of Agriculture, Environment and Rural Affairs will account for this Estimate.

	£
	Net Total
RfR A:	
Net Resource Requirement	272,571,000
Net Cash Requirement	255,176,000







Part II: Subhead Detail and Resource to Cash Reconciliation

£'000

				2017-18					2016-17	2015-16
			Resources				Cap	oital	Provision	Outturn
	1	2	3	4	5	6	7	8	9	10
	Admin	Other Current	Grants	Gross Total	Accruing Resources	Net Total	Capital	Non- operating Accruing Resources	Net Total Resources	Net Total Resources
RfR A:	the country revitalisati environme fishing and	istainable d yside; stimu on of rural nt; promote l aquacultu d expand fo	llate the ec areas; prote sustainab re industri	onomic an tect and en tele develop es; and ma	d social hance the n ment of the nage, prote	atural sea				
	69,277	509,606	91,232	670,115	397,544	272,571	20,389	515	275,167	230,492
Departn	nental Expend	liture in DE	EL:							
A-1:	Food and F	arming Gro	oup							
	24,587	38,209	22,857	85,653	14,244	71,409	7,406	500	87,415	95,369
A-2:	Veterinary	Service and	Animal H	ealth Grou	р					
	3,890	67,483	575	71,948	16,608	55,340	7,215	-	40,244	46,491
A-3:	Rural Affai	rs Group								
	3,971	7,261	1,057	12,289	266	12,023	981	-	16,127	11,745
A-4:	Environme	nt, Marine a	and Fisheri	es Group						
	10,172	41,794	4,614	56,580	16,116	40,464	3,660	-	40,419	47,182
A-5:	Forest Serv	ice Agency 9	•							
	1,556	14,319	1,073	16,948	9,956	6,992	1,127	15	6,781	6,282
A-6:	Common A	gricultural	Policy (CA	.P)						
	-	319,620	13,243	332,863	332,863	-	-	-	-	-
A-7:	EU Comm	unity Initiat	tives							
	-	-	8,813	8,813	7,491	1,322	-	-	-	84
Annuall	y Managed Ex	xpenditure	(AME):							
A-8:	Forest Serv	ice Timber								
	-	5,000	-	5,000	-	5,000	-	-	5,000	-32,790
A-9:	Provisions									
	-	12,770	-	12,770	-	12,770	-	-	13,620	-3,678
A-10:	Revaluation	ns due to Ch	ange in Ma	arket Value						
	-	3,050	-	3,050	-	3,050	-	-	3,050	623
A-11:	Fisheries									
	-	100	-	100	-	100	-	-	100	91







		2017-18							2016-17	2015-16
]	Resources				Cap	ital	Provision	Outturn
	1	2	3	4	5	6	7	8	9	10
	Admin	Other Current	Grants	Gross Total	Accruing Resources	Net Total	Capital	Non- operating Accruing Resources	Net Total Resources	Net Total Resources
Non-Bud	lget:									
A-12:	The Agri-Fo	ood and Bios	sciences In	stitute ♥						
	-	-	36,941	36,941	-	36,941	-	-	35,170	39,126
A-13:	The Loughs Lights Com		he Foyle, C	Carlingford	and Irish					
	-	-	2,059	2,059	-	2,059	-	-	2,140	1,312
A-14:	Notional Cl	narges								
	25,101	-	-	25,101	-	25,101	-	-	25,101	18,655
Total:	69,277	509,606	91,232	670,115	397,544	272,571	20,389	515	275,167	230,492

Resource to Cash Reconciliation			£'000
	2017-18 Provision	2016-17 Provision	2015-16 Outturn
Net Resource Requirement	272,571	275,167	230,492
Capital Items			
Capital	20,389	32,830	16,240
Non-operating accruing resources	-515	-	-106
Net Capital	19,874	32,830	16,134
Accruals to Cash Adjustments			
Depreciation, impairments and revaluations	-22,496	-21,463	21,539
New provisions and adjustments to previous provisions	-12,770	-13,620	3,678
Notional charges	-25,101	-25,101	-18,655
Movement in working capital	23,000	23,000	-8,686
Use of provisions	98	-	640
Total Accruals to Cash Adjustments	-37,269	-37,184	-1,484
Net Cash Requirement	255,176	270,813	245,142







Part III: Extra Receipts Payable to the Consolidated Fund

£'000

In addition to accruing resources, the following income and receipts relate to this Department and are payable to the Consolidated Fund (*cash receipts being shown in italics*):

	2017-18 Provision		2016-17 Provision		2015-16 Outturn	
	Income	Receipts	Income	Receipts	Income	Receipts
Operating income and receipts - excess accruing resources	-	-	-	-	11	11
Non-operating income and receipts - excess accruing resources		<u>-</u>			216	216
Total:	_	_		_	227	227











•



Supporting Statements, Tables and Notes









Statement of Comprehensive Net Expenditure

£'000

	2017-18 Provision	2016-17 Provision	2015-16 Outturn
Net Administration Costs			
Request for Resources A	68,557	71,782	77,533
Total Net Administration Costs	68,557	71,782	77,533
Net Programme Costs			
Request for Resources A	204,014	203,385	152,732
Total Net Programme Costs	204,014	203,385	152,732
Net Operating Cost	272,571	275,167	230,265
Net Resource Requirement	272,571	275,167	230,492
Resource Budget	233,293	238,500	207,113









Reconciliation of Resource Expenditure between Estimates, Accounts and Budgets

£'000

	2017-18 Provision	2016-17 Provision	2015-16 Outturn
Net Resource Requirement (Estimates)	272,571	275,167	230,492
Adjustments to remove:			
Consolidated Fund Extra Receipts (CFERs) in the SoCNE	-	-	-227
Net Operating Cost (Accounts)	272,571	275,167	230,265
Adjustments to remove:			
Voted resource expenditure outside the budget	-64,101	-62,411	-59,093
Capital grants	-11,477	-10,826	-6,426
Adjustments to include:			
Consolidated Fund Extra Receipts (CFERs) in the SoCNE	-	-	11
Full resource consumption of NDPBs or other bodies	36,300	36,570	42,356
Resource Budget	233,293	238,500	207,113
Of which:			
Departmental Expenditure Limit (DEL)	211,070	215,059	242,126
Annually Managed Expenditure (AME)	22,223	23,441	-35,013









Reconciliation of Capital Expenditure between Estimates and Budgets £'000

	2017-18 Provision	2016-17 Provision	2015-16 Outturn
Net Capital (Estimates)	19,874	32,830	16,134
Adjustments to remove:			
Consolidated Fund Extra Receipts (CFERs)	-	-	-11
Adjustments to include:			
Capital grants	11,477	10,826	6,426
Capital expenditure of NDPBs or other bodies	5,574	5,967	4,454
Capital Budget	36,925	49,623	27,003
Of which:			
Departmental Expenditure Limit (DEL)	36,925	49,623	27,003
Annually Managed Expenditure (AME)	-	-	-









Accruing Resources Analysis

£'000

	2017-18 Provision		2016-17 Provision		2015-16 Outturn	
	Operating Accruing Resources	Non- operating Accruing Resources	Operating Accruing Resources	Non- operating Accruing Resources	Operating Accruing Resources	Accruing
RfR A:						
Food and Farming Group	14,244	500	8,834	-	10,857	57
Veterinary Service and Animal Health Group	16,608	-	16,285	-	14,969	-
Rural Affairs Group	266	-	309	-	259	-
Environment, Marine and Fisheries Group	16,116	-	13,547	-	15,608	32
Forest Service Agency	9,956	15	9,448	-	11,319	17
Common Agricultural Policy (CAP)	332,863	-	259,136	-	255,925	-
EU Community Initiatives	7,491	-	-	-	251	
Total for RfR A:	*397,544	**515	307,559	-	309,188	106

^{*} Amount that may be applied as accruing resources arising from receipts from recoupment of salaries and associated costs for seconded staff; European Union (EU) income; receipts in respect of various goods and services provided by the Department; receipts in respect of leases; miscellaneous licence fees; recoupment from other departments/agencies for various services provided by the Department; receipts in respect of Carrier Bag Levy; sale of timber; the forest estate; salvage of livestock slaughtered under the disease eradication programme and sundry income.





^{**} Amount that may be applied as non-operating accruing resources arising from sale of assets.



Analysis of Notional Charges in Non-Budget

£'000

	2017-18						2016-17 20	2015-16		
		Res	sources				Caj	pital	Provision	Outturn 10
	1	2	3	4	5	6	7	8	9	
	Admin	Other Current	Grants	Gross Total	Accruing Resources	Net Total	Capital	Non- operating Accruing Resources	Net Total Resources	Net Total
RfR A:										
Food and Farn	ning Group									
	9,790	-	-	9,790	-	9,790	-	-	9,790	7,276
Veterinary Ser	vice and An	imal Health	n Group							
	5,020	-	-	5,020	-	5,020	-	-	5,020	3,731
Rural Affairs (Group									
	1,757	-	-	1,757	-	1,757	-	-	1,757	1,306
Environment,	Marine and	Fisheries G	roup							
	6,526	-	-	6,526	-	6,526	-	-	6,526	4,850
Forest Service	Agency									
	2,008	-	-	2,008	-	2,008	-	-	2,008	1,492
Total RfR A:	25,101	-	-	25,101	-	25,101	-	-	25,101	18,655
Total Notiona	l Charges:									
	25,101	-	_	25,101	-	25,101	_	_	25,101	18,655

Detail

	2017-18 Provision	2016-17 Provision	2015-16 Outturn
RfR A:			
Accommodation	6,571	6,571	4,884
Shared services	9,830	9,830	7,305
Audit	118	118	88
Other	8,582	8,582	6,378
Total RfR A:	25,101	25,101	18,655
Total Notional Charges:	25,101	25,101	18,655







Consolidated Fund Extra Receipts (CFERs) analysis

£'000

In addition to accruing resources the following income and receipts relate to this Department and are payable to the Consolidated Fund (*cash receipts being shown in ital*ics):

2017-18 Provision		2016-17 Provision		2015-16 Outturn	
Income	Receipts	Income	Receipt	Income	Receipt
-	-	-	-	11	11
-			-	216	216
_	-	-	_	227	227
	Provi	Income Receipts	Provision Provis Income Receipts Income	Provision Provision Income Receipts Income Receipt	Provision Provision Outtu Income Receipts Income Receipt Income 11 216







Explanation of Accounting Officer Responsibilities

The Department of Finance has appointed the Permanent Head of the Department of Agriculture, Environment and Rural Affairs, Mr Noel Lavery, as Accounting Officer for the Department with responsibility for preparing this Estimate.

The responsibilities of an Accounting Officer, including responsibility for the propriety and regularity of the public finances for which an Accounting Officer is answerable, for keeping proper records and for safeguarding the Department's assets, are set out in Managing Public Money Northern Ireland.

Notes to the Estimate: £'000

- 1. The provision sought for 2017-18 is 0.9% lower than the final net provision for 2016-17.
- 2. This Estimate includes grant-in-aid provision above £ million to the following:

Agri-Food and Biosciences Institute 36,941
The Loughs Agency of the Foyle, Carlingford and Irish Lights Commission 2,059

- 3. The following function within RfR A contains provision sought under the sole authority of Part 1 of the Estimate and of the confirming Budget Act:
 - A-4 Expenditure in connection with Coastal Communities Fund Projects 443













Main Estimate 2017-18

Department for Communities



•





DEPARTMENT FOR COMMUNITIES

Introduction

- 1. This Estimate provides for expenditure by the Department for Communities in taking forward its aim of "Working together to improve communities through tackling poverty and disadvantage, supporting equality and diversity, and promoting employment, culture and heritage". The request for resource corresponds with the Department's main programmes of Social Security, Social Inclusion, Housing, Community Regeneration and Community Cohesion.
- 2. Request for Resources of this Estimate provides for expenditure on providing a fair system of financial help to those in need; tackling disadvantage; promoting social and economic equality; personal development; tackling poverty; social exclusion; services that encourage family based child maintenance arrangements; access to decent, affordable, sustainable homes and housing support services; improving the physical, economic, community and social environment of neighbourhoods, towns and cities; securing excellence and equality across culture, arts and leisure, and developing a confident, creative, informed and healthy society; helping people into employment; protecting, conserving and enhancing our diverse built heritage and supporting principles of sustainable development, so that it can be enjoyed by future generations; promoting and protecting the interests of children, older people, people with disabilities, and other socially excluded groups.
- 3. Symbols are explained in the guide at the front of this volume.







Part I

RfR A: Providing a fair system of financial help to those in need; tackling disadvantage; promoting social and economic equality; personal development; tackling poverty; social exclusion; services that encourage family based child maintenance arrangements; access to decent, affordable, sustainable homes and housing support services; improving the physical, economic, community and social environment of neighbourhoods, towns and cities; securing excellence and equality across culture, arts and leisure, and developing a confident, creative, informed and healthy society; helping people into employment; protecting, conserving and enhancing our diverse built heritage and supporting principles of sustainable development, so that it can be enjoyed by future generations; promoting and protecting the interests of children, older people, people with disabilities, and other socially excluded groups.

£

Net Resource Requirement

4,386,339,000

Net Cash Requirement

4,281,732,000

Amounts required in the year ending 31 March 2018 for use by the Department for Communities on:

RfR A: Providing a fair system of financial help to those in need; tackling disadvantage; promoting social and economic equality; personal development; tackling poverty; social exclusion; services that encourage family based child maintenance arrangements; access to decent, affordable, sustainable homes and housing support services; improving the physical, economic, community and social environment of neighbourhoods, towns and cities; securing excellence and equality across culture, arts and leisure, and developing a confident, creative, informed and healthy society; helping people into employment; protecting, conserving and enhancing our diverse built heritage and supporting principles of sustainable development, so that it can be enjoyed by future generations; promoting and protecting the interests of children, older people, people with disabilities, and other socially excluded groups:

social security administration; payment of social security benefits, other benefits and National Insurance credits to people of working age, to pensioners and customers abroad and to people with disabilities and their carers, provision of grants, compensation, discretionary grants and loans and repayment of loans; Independent Living Fund; provision of youth and adult employment services programmes and skills training programmes; sums payable into the Social Fund for expenditure on grants, loans and payments; sums payable to the Northern Ireland National Insurance Fund for associated statutory payments; payment of the cash value of European Commission officials transferable state pension rights to the pension scheme of the European Union Institution; employment schemes and services, including those for people with disabilities, and career information, advice and guidance services; promoting and protecting the interests of children, older people, people with disabilities, and other socially excluded groups;

Financial Assistance Scheme; child maintenance service; housing services, including discretionary payments, loans and subsidies; housing led regeneration; regulation of the NI Housing Association sector; arts, creativity, museums, libraries, linguistic and cultural diversity, sport and other services; historic environment; acquisition and preservation of, and provision of access to, archival heritage; residual payments in relation to the wind up of the Northern Ireland Events Company; urban regeneration including services such as property maintenance and events; community and voluntary sector; the cost of services provided to the Syrian Vulnerable Person Relocation Scheme; grants to district councils in support of local services and transferred functions; payments to Local Government Staff Commission Northern Ireland; emergency financial assistance; built heritage; North/South Language Body; payments under European Union Structural Funds programmes; sums payable under the Fresh Start Agreement; delivering the Programme for Government; the costs of administering services provided to the Department for Work and Pensions, other departments and partner organisations; administration costs, including developmental work on systems; grants and grants-in-aid; severance payments and associated non-cash items.





16/10/2017 16:47



The **Department for Communities** will account for this Estimate.

	£ Net Total
RfR A:	
Net Resource Requirement	4,386,339,000
Net Cash Requirement	4,281,732,000







Part II: Subhead Detail and Resource to Cash Reconciliation

£'000

				2017-18					2016-17	2015-16
			Resources	6			Сар	oital	Provision	Outturn
	1	2	3	4	5	6	7	8	9	10
	Admin	Other Current	Grants	Gross Total	Accruing Resources	Net Total	Capital	Non- operating Accruing Resources	Net Total Resources	Net Total Resources
RfR A:	Providing a disadvanta development encourage of decent, affor services; immenvironment excellence a developing helping peopenhancing sustainable generations older people excluded gr	ge; promotint; tackling amily base rdable, sus aproving the first of neighbord a confident uple into emour diverse development; promotine, people w	ing social a poverty; so d child ma tainable ho e physical, pourhoods, y across cu t, creative, in ployment; built herit ent, so that g and prote							
	91,004	423,711	3,999,105	4,513,820	127,481	4,386,339	19,071	35,729	4,354,450	4,236,305
Departn	nental Expen	diture in I	DEL:							
A-1:	Social Secu	rity Admin	nistration							
	16,732	270,620	76,810	364,162	12,466	351,696	2,673	-	291,144	228,086
A-2:	Belfast Ben	efit Delive	ry Centre							
	-	36,000	-	36,000	36,000	-	-	-	-	-
A-3:	Eastern Ar	ea (GB Chi	ld Mainter	nance Group	p)					
	-	32,000	-	32,000	32,000	-	-	-	-	-
A-4:	Child Maiı	ntenance Se	ervice							
	796	12,512	-	13,308	517	12,791	10	-	19,236	19,314
A-5:	Mesothelic	ma Compe	ensation Sc	heme						
	-	-	190	190	190	-	-	-	-	-
	Independer	ıt Living Fı	ınd							
	-	-	-	-	-	-	-	-	8,500	1,994
A-6:	Discretion	ary Suppor	t Scheme							
	-	-	6,220	6,220	-	6,220	14,190	15,200	13,720	13,708
A-7:	Housing B	enefit								
	-	-	122,000	122,000	-	122,000	-	-	130,397	121,750

38

16/10/2017 16:47



				2017-18					2016-17	2015-16
			Resources				Cap	ital	Provision	Outturn
	1	2	3	4	5	6	7	8	9	10
	Admin	Other Current	Grants	Gross Total	Accruing Resources	Net Total	Capital	Non- operating Accruing Resources	Net Total Resources	Net Total Resources
	Grants to M	1otability								
	-	-	-	-	-	-	-	-	1,000	808
A-8:	Housing									
	8,478	1,624	7,650	17,752	19,289	-1,537	893	19,999	254	3,869
A-9:	Housing gr	ants to the	Northern I	reland Hou	using Execut	tive				
	-	5,979	32,755	38,734	-	38,734	-	-	36,500	46,076
A-10:	Interest Pay	Interest Payments on Housing Loans								
	-	26,324	-	26,324	26,324	-	-	-	-	-
A-11:	Urban Reg	eneration								
	8,566	3,657	12,384	24,607	-	24,607	268	530	57,280	55,501
A-12:	Community and Voluntary Sector Funding									
	4,608	-	32,851	37,459	-	37,459	-	-	12,634	14,355
A-13:	EU Prograi	mme for Pea	ace and Rec	conciliation	n					
	-	-	127	127	108	19	-	-	-	1,880
A-14:	Library and	d Other Serv	vices							
	571	-	296	867	-	867	-	-	2,128	2,452
A-15:	Arts and M	Iuseums								
	8,456	170	2,787	11,413	-	11,413	-	-	5,864	9,434
A-16:	Sports									
	1,368	2,382	3,090	6,840	134	6,706	-	-	12,865	15,554
A-17:	Cultural Po	olicy and La	nguages							
	721	87	1,121	1,929	-	1,929	-	-	3,337	2,200
A-18:	Public Reco	ord Office of	f Northern	Ireland						
	18	4,212	-	4,230	53	4,177	67	-	4,467	5,234
A-19:	Historic Er	nvironment	Division							
	-	6,928	-	6,928	400	6,528	970	-	6,585	7,839
A-20:	Local Gove	ernment Ser	vices							
	1,845	-	52,515	54,360	-	54,360	-	-	49,071	54,221
A-21:	Employmer	nt and Skills								
	-	-	21,832	21,832	-	21,832	-	-	32,450	36,520







				2017-18					2016-17	2015-16
			Resources	·			Cap	oital	Provision	Outturn
	1	2	3	4	5	6	7	8	9	10
	Admin	Other Current	Grants	Gross Total	Accruing Resources	Net Total	Capital	Non- operating Accruing Resources	Net Total Resources	Net Total Resources
Annual	lly Managed E	xpenditui	re (AME):							
A-22:	Non-contrib	outory and	d means test	ted benefits						
	-	-	1,732,457	1,732,457	-	1,732,457	-	-	1,725,301	1,676,209
	of which:									
	Pensions be	nefits								
	-	-	6,370	6,370	-	6,370	-	-	6,276	5,997
	Disability b	enefits								
	-	-	1,445,701	1,445,701	-	1,445,701	-	-	1,421,212	1,361,073
	Industrial i	njuries bei	nefits							
	-	-	28,543	28,543	-	28,543	-	-	29,464	29,959
	Pension Cre	edit								
	-	-	251,843	251,843	-	251,843	-	-	268,349	279,180
A-23:	Income sup	port - JSA	& ESA & U	IC						
	-	14,300	812,399	826,699	-	826,699	-	-	832,041	762,919
	of which:									
	Income supp	port								
	-	14,300	150,885	165,185	-	165,185	-	-	174,035	177,623
	Jobseeker's	allowance								
	-	-	105,630	105,630	-	105,630	-	-	129,372	126,129
	Employmen		•							
	-	-	555,884	555,884	-	555,884	-	-	528,634	459,167
A-24:	Job grant									
4 0 5	-	-	10	10	-	10	-	-	500	1,641
A-25:	Housing be			505 565		505 5 65			552 425	500.050
1 26	- Diti	-	585,765	585,765	-	585,765	-	-	552,427	580,852
A-26:	Discretiona	,		7.226		7 226			6 601	2 416
A-27:	- Provisions,	- depreciati	,	7,226	-	7,226	-	-	6,681	3,416
Λ-4/;	1 iuvisiuris,	аертестан 6,916	on ana 1mp -	6,916	_	6,916			22,241	101,664
Non-bu	- ıdaet:	0,710	-	0,210	-	0,710	-	-	22,241	101,004
A-28:	Social Fund	l (Regulati	ed)							
11 40.	-	- (1.cguidi -	12,752	12,752	_	12,752	_	_	12,752	3,203
			14,734	14,734		12,732			12,732	3,203



				2017-18						
			Resources				Can	ital	2016-17 Provision	2015-16 Outturn
	1	2	3		5	6		8	9	10
	1	Other	3	Gross	Accruing	v	,	Non- operating Accruing	Net Total	Net Total
	Admin	Current	Grants		Resources	Net Total	Capital	Resources		Resources
A-29:	Social Fund	l in respect	t of Winter	Fuel Payme	nts					
	-	-	52,643	52,643	-	52,643	-	-	52,979	53,185
A-30:	Northern I	reland Nat	tional Insur	rance Fund						
	-	-	69,300	69,300	-	69,300	-	-	66,200	75,700
A-31:	Grant-in-A	id Paid to	the Northe	rn Ireland F	Housing Exe	ecutive				
	-	-	278,063	278,063	-	278,063	-	-	278,063	232,119
A-32:	Charities C	Commissio								
	-	-	1,691	1,691	-	1,691	-	-	1,700	1,745
A-33:	Ulster Supp	ported Em	•							
	-	-	836	836	-	836	-	-	800	733
A-34:	Arts Counc	il of North								
	-	-	,		-	11,099	-	-	11,373	10,952
A-35:	National M				reland ♥					
1.06	-	1.6. 27	,		-	12,227	-	-	12,813	12,313
A-36:	Sports Cou					2.40			0.402	0.006
A 27	- N. (1 - I		8,407		-	8,407	-	-	9,493	9,886
A-37:	Northern II		•	•		22 714			22.424	20.602
۸ 20.	- Armagh Ol			32,714	-	32,714	-	-	33,434	30,693
A-38:	Armagn Ot	servatory -	1,445	1,445		1,445			1,815	1 720
A-39:	Northern I			-	-	1,445	-	-	1,615	1,728
A-39.	Northern	erand with	212	212		212			221	317
A-40:	Language l		212	212	-	212	_	_	221	317
11 10.	-		5,091	5,091	_	5,091	_	_	5,162	4,605
A-41:	Commissio			Young Peop	le for	0,071			0,102	1,000
11 11,	Northern I			1041181101	101					
	-	-	1,297	1,297	-	1,297	-	-	1,357	1,357
A-42:	Commissio	ner for Old	der People f	or Northern	ı Ireland ♥					
	-	-	843	843	-	843	-	-	820	820
A-43:	Notional C	narges								
	38,845	-	-	38,845	-	38,845	-	-	38,845	29,453
Total:	91,004	423,711	3,999,105	4,513,820	127,481	4,386,339	19,071	35,729	4,354,450	4,236,305





Resource to Cash Reconciliation			£'000
	2017-18 Provision	2016-17 Provision	2015-16 Outturn
Net Resource Requirement	4,386,339	4,354,450	4,236,305
Capital Items			
Capital	19,071	36,475	114,904
Non-operating accruing resources	-35,729	-28,204	-34,520
Total Net Capital	-16,658	8,271	80,384
Accruals to Cash Adjustments			
Depreciation, impairments and revaluations	-10,335	-13,180	-35,586
New provisions and adjustments to previous provisions	-4,104	-3,604	-74,000
Notional charges	-38,845	-38,845	-29,453
Housing Benefit Rates Owner-Occupiers	-40,000	-49,773	-40,939
Movement in working capital	-	-	-62,409
Use of provisions	5,335	-	5,078
Total Accruals to Cash Adjustments	-87,949	-105,402	-237,309
Net Cash Requirement	4,281,732	4,257,319	4,079,380







Part III: Extra Receipts Payable to the Consolidated Fund

£'000

In addition to accruing resources, the following income and receipts relate to this Department and are payable to the Consolidated Fund (*cash receipts being shown in italics*):

	2017-18 Provision		2016- Provis		2015-16 Outturn		
	Income	Receipts	Income	Receipts	Income	Receipts	
Operating income and receipts not classified as accruing resources	1,417	1,417	770	770	2,739	2,739	
Total:	1,417	1,417	770	770	2,739	2,739	







igoplus

Supporting Statements, Tables and Notes



•





Statement of Comprehensive Net Expenditure

	2017-18 Provision	2016-17 Provision	2015-16 Outturn
Net Administration Costs			
Request for Resources A	90,950	86,441	79,878
Total Net Administration Costs	90,950	86,441	79,878
Net Programme Costs			
Request for Resources A	4,305,856	4,292,869	4,168,322
Non-voted expenditure in the SoCNE	2,677,060	2,625,274	2,540,822
Total Net Programme Costs	6,982,916	6,918,143	6,709,144
Net Operating Cost	7,073,866	7,004,584	6,789,022
Net Resource Requirement	4,386,339	4,354,450	4,236,305
Resource Budget	6,871,050	6,796,383	6,638,303









Reconciliation of Resource Expenditure between Estimates, Accounts and Budgets

	2017-18 Provision	2016-17 Provision	2015-16 Outturn
Net Resource Requirement (Estimates)	4,386,339	4,354,450	4,236,305
Adjustments			
National Insurance Fund Benefit expenditure	2,677,060	2,625,274	2,540,822
Consolidated Fund Extra Receipts (CFERs) in the SoCNE	-1,417	-770	-2,739
National Insurance Fund Administration receipts	11,884	25,630	14,634
Net Operating Cost (Accounts)	7,073,866	7,004,584	6,789,022
Adjustments to remove:			
Voted resource expenditure outside the budget	-392,770	-395,896	-336,721
Funding which is paid into the Social Fund	-65,395	-65,731	-56,388
Capital grants	-36,534	-50,079	-46,727
ESA10 R & D	-	-15	-
Funding which is paid into the National Insurance Fund	-69,300	-66,200	-75,700
Adjustments to include:			
Social Fund Spend	63,430	63,767	62,448
National Insurance Fund Administration costs (DoF)	600	1,108	1,010
Full resource consumption of NDPBs or other bodies	227,853	235,445	225,659
Payments from the National Insurance Fund	69,300	69,400	75,700
Resource Budget	6,871,050	6,796,383	6,638,303
Of which:			
Departmental Expenditure Limit (DEL)	892,880	885,438	827,475
Annually Managed Expenditure (AME)	5,978,170	5,910,945	5,810,828







Reconciliation of Capital Expenditure between Estimates and Budgets

	2017-18 Provision	2016-17 Provision	2015-16 Outturn
Net Capital (Estimates)	-16,658	8,271	80,384
Adjustments to include:			
Capital grants	36,534	50,079	46,727
Research and Development (R&D) expenditure	-	15	-
Capital expenditure of NDPBs or other bodies	149,094	153,004	129,204
Other adjustments	-43,536	-51685	-54,816
Social Fund net capital	-	-	-255
Capital Budget Of which:	125,434	159,684	201,244
Departmental Expenditure Limit (DEL)	125,434	159,684	201,499
Annually Managed Expenditure (AME)	-	-	-255







Accruing Resources Analysis

	2017 Provi		2016 Provi		2015 Outt	
	Operating Accruing Resources	Non- operating Accruing Resources	Operating Accruing Resources	Non- operating Accruing Resources	Operating Accruing Resources	Non- operating Accruing Resources
RfR A:						
Administration of National Insurance Fund	11,884	-	25,630	-	14,635	-
Administration of DWP agency services	68,000	-	44,000	-	47,708	-
Other administration	1,099	-	265	-	1,041	-
Mesothelioma Compensation Scheme	190	-	190	-	272	-
Crisis Loan repayments	-	15,200	-	14,200	-	13,425
Local Government Services	-	-	-	-	78	-
Repayment of housing association grant	15,212	-	12,951	-	14,218	-
Long term loan repayments by housing associations	-	1,224	-	1,358	-	1,380
Reimbursement of loan interest charges by Housing Executive	26,324	-	39,899	-	34,287	-
Equity Withdrawal from Public Corporation	-	18,775	-	12,646	-	14,005
Fees receivable for landlord registrations	215	-	500	-	458	-
Sale of land and property	-	530	-	-	-	5,745
EU Programme Receipts	108	-	-	-	6,866	-
Nomadic refurbishment recoveries	-	-	-	-	34	-
Syrian Vulnerable Person Relocation Scheme Recoveries	3,862	-	-	-	215	-
Sports	134	-	90	-	188	-
Public Record Office of Northern Ireland	53	-	18	-	62	-
Arts	-	-	-	-	1	-
Historic Monuments	400	-	320	-	894	-
Total for RfR A:	*127,481	**35,729	123,863	28,204	120,957	34,555









- Amount that be applied as operating accruing resources arising from recoupment of salaries and associated costs for staff and seconded staff; receipts from the NI National Insurance Fund for the estimated cost of administering Fund benefits and contributions work in Northern Ireland; recovery of legal costs and DNA fees; charges collected from paying and receiving parents; charges collected from mortgage lenders; recovery of costs from DWP and HMRC for services provided; recovery of mesothelioma payments from compensation awards and contributions from DWP towards meeting the costs of the Scheme in Northern Ireland; recovery of proceeds from crime in respect of benefit fraud and organised fraud; receipts from public bodies for services provided. Income arising from the disposal of surplus equipment or other assets; the recovery of discretionary loans; landlord registration fees and reimbursement of loan interest charges by the Housing Executive; rents; admission fees to historic monuments and events; levies; from publications and the users of the Public Record Office of Northern Ireland; Syrian Vulnerable Person Relocation Scheme; from the recovery of grant payments; from charges collected from licences; recoupment from the International Fund for Ireland and European Union (EU) income; and sundry receipts.
- ** Amount that may be applied as non-operating accruing resources arising from the recovery of discretionary loans; long term loans to housing associations, repayment of grants from housing associations, house and land sales by the Housing Executive; funding from the European Union Structural Funds Programme; and sales receipts from disposals of surplus land, equipment or other assets.







Analysis of Notional Charges in Non-Budget

				2017-18					2016-17	2015-16
			Resources				Ca	pital	Provision	Outturn
	1	2	3	4	5	6	7	8	9	10
Adn	nin	Other Current	Grants	Gross Total	Accruing Resources	Net Total	Capital	Non operating Accruing Resources	Net Total Resources	Net Total Resources
RfR A:										
Social Security Adm	ninis	stration								
26,1	145	-	-	26,145	-	26,145	-	-	26,145	18,568
Child Maintenance	Serv	vice								
3	300	-	-	300	-	300	-	-	300	238
Housing										
5	503	-	-	503	-	503	-	-	503	437
Urban Regeneration	1									
2,4	158	-	-	2,458	-	2,458	-	-	2,458	1,376
Library and Other S	Servi	ces								
	57	-	-	57	-	57	-	-	57	115
Arts										
1	156	-	-	156	-	156	-	-	156	366
Museums										
	30	-	-	30	-	30	-	-	30	63
W5										
	15	-	-	15	-	15	-	-	15	0
Sports										
1,2	267	-	-	1,267	-	1,267	-	-	1,267	605
Cultural Policy										
1	105	-	-	105	-	105	-	-	105	0
Public Record Office	e of	Northern I	reland							
]	178	-	-	178	-	178	-	-	178	552
Language Body Dep	oarti	nental Ove	erheads							
	6	-	-	6	-	6	-	-	6	263
Waterways Ireland	Depa	artmental (Overheads							
	6	-	-	6	-	6	-	-	6	0







2017-18										2015-16
		Resources Capital							2016-17 Provision	Outturn
	1	2	3	4	5	6	7	8	9	10
								Non		
	Admin	Other Current	Grants	Gross Total	Accruing Resources	Net Total	Capital	operating Accruing Resources	Net Total Resources	Net Total Resources
Support for th	ne Governr	nent and oth	ner services							
	65	-	-	65	-	65	-	-	65	61
Employment	and Skills									
	6,554	-	-	6,554	-	6,554	-	-	6,554	5,228
Local Govern	ment Servi	ices								
	456	-	-	456	-	456	-	-	456	718
Historic Envi	ronment D	ivision								
	544	-	-	544	-	544	-	-	544	863
Total RfR A:	38,845	-	-	38,845	-	38,845	-	-	38,845	29,453
Total Notion	al Charges	:								
	38,845	_	_	38,845	_	38,845	-	_	38,845	29,453

Detail

	2017-18 Provision	2016-17 Provision	2015-16 Outturn
RfR A:			
Accommodation	25,992	25,992	18,925
Audit	598	598	439
Other	12,255	12,255	10,089
Total RfR A:	38,845	38,845	29,453
Total Notional Charges:	38,845	38,845	29,453







Consolidated Fund Extra Receipts (CFERs) analysis

£'000

In addition to accruing resources the following income and receipts relate to this Department and are payable to the Consolidated Fund (*cash receipts being shown in italics*):

	2017-18 Provision		2016-17 Provision		2015-16 Outturn	
	Income	Receipts	Income	Receipts	Income	Receipts
Core admin receipts	10	10	-	-	3	3
Housing Association loan interest	-	-	770	770	770	770
Housing receipts	640	640	-	-	8	8
Urban Regeneration receipts	752	752	-	-	1086	1086
Social Security receipts	-	-	-	-	823	823
Child Support receipts	15	15	-	-	15	15
Employment and Training scheme receipts		-			34	34
Total:	1,417	1,417	770	770	2,739	2,739







Explanation of Accounting Officer Responsibilities

The Department of Finance has appointed the Permanent Head of the Department for Communities, Mr Leo O'Reilly, as Accounting Officer for the Department for Communities with responsibility for preparing this Estimate.

The responsibilities of an Accounting Officer, including responsibility for the propriety and regularity of the public finances for which an Accounting Officer is answerable, for keeping proper records and for safeguarding the Department for Communities assets, are set out in Managing Public Money Northern Ireland.

Note	es to the Estimate:	£'000
1.	The provision sought for 2017-18 is 0.7% higher than the final net provision for 2016-17.	
2.	This Estimate includes grant-in-aid provision above £1million to the following:-	
	Northern Ireland Housing Executive	278,063
	Northern Ireland Library Authority	32,714
	National Museums and Galleries Northern Ireland	12,227
	Arts Council of Northern Ireland	11,099
	Sports Council for Northern Ireland	8,407
	Language Body	5,091
	Charities Commission Northern Ireland	1,691
	Armagh Observatory and Planetarium	1,445
	Commissioner for Children and Young People for Northern Ireland	1,297
3.	RFR A contains provision sought under the sole authority of Part I of the Estimate and of the confirming Budget Act as follows:	

A-1 Fresh Start Payments ■ 10,000 A-1 Annual uprating element of Pneumoconiosis ■









•





Main Estimate 2017-18

Department for the Economy



•





•



DEPARTMENT FOR THE ECONOMY

Introduction

- 1. This Estimate provides for expenditure by the Department for the Economy to promote the growth of a competitive and export-led economy, to take forward its aim of promoting a culture of lifelong learning and to equip people to work in a modern economy.
- 2. The Department also has a potential discounted liability of £58m to meet claims in respect of employers and public liability claims arising from the collapse of the Harland & Wolff insurers.
- 3. Non statutory contingent liabilities undertaken in the privatisation of the electricity industry in Northern Ireland were notified to Parliament in May 1992. Two contingent liabilities now remain, the costs of which are unquantifiable.
- 4. As part of the arrangement for the transfer of training centres to Further Education Colleges, the Department agreed that, for staff who became redundant in the future, it would fund any difference between their redundancy payment and that which they would have received had they remained in the Northern Ireland Civil Service. Due to the inherent uncertainty as to the amount and timing of the future redundancy payments the Department has underwritten, it is not practical to quantify the potential liability that might arise from this undertaking.
- 5. Symbols are explained in the guide at the front of this volume.







Part I

RfR A: To promote a competitive, sustainable and inclusive economy through investment in skills, economic infrastructure, research and innovation, and business development.

£

Net Resource Requirement

951,225,000

Net Cash Requirement

1,239,505,000

Amounts required in the year ending 31 March 2018 for use by the DfE on:

RfR A: To promote a competitive, sustainable and inclusive economy through investment in skills, economic infrastructure, research and innovation, and business development:

economic development; Innovation, Research and Development policy including policy evaluation and departmental research; assistance to aircraft and shipbuilding industries (including the residual costs in connection with the privatisation of aircraft and shipbuilding companies); economic infrastructure in support of economic development including regulatory reform, mineral and petroleum licensing, geological research and safeguarding abandoned mines; sustainable energy including energy efficiency measures; assistance to the gas and electricity industries; Renewable Heat Incentive Scheme; investment in telecommunications infrastructure with a view to facilitating improvements in networks or access to services; grant-in-aid to InterTradeIreland and Invest Northern Ireland including hardship payments to industry; grant-in-aid to Northern Ireland Screen; development of tourism including grant-in-aid to the Northern Ireland Tourist Board (trading as Tourism Northern Ireland) and Tourism Ireland Company Limited by Guarantee (trading as Tourism Ireland); grant-in-aid to the General Consumer Council for Northern Ireland and the Health and Safety Executive for Northern Ireland; business regulation including company law, Insolvency Service, trading standards and consumer affairs services; Registry of Credit Unions and Industrial and Provident Societies and repayment of funds made available to the Presbyterian Mutual Society to make payments to eligible persons; social economy; higher education (including universities and colleges of education); further education; youth and adult skills training; management and enterprise training; student support and other matters relating to tertiary education, including grants-in-aid to certain bodies, grants in respect of Educational Maintenance Allowances and certain payments to the Department of Education, Northern Ireland, the Department for Education in England, the Department of Business, Energy and Industry Strategy and the British Council; repayment of loans; labour market services including employment law, tribunals, labour relations and employer support; employment schemes and services, including those for people with disabilities, and career information, advice and guidance services; payments under European Union Structural Funds Programmes; preparations pertaining to the economy for the UK exiting the European Union; administration costs, including redundancy payments, severance payments; associated non-cash items and other related services.

The **Department for the Economy** will account for this Estimate.

Net Total

RfR A:

Net Resource Requirement 951,225,000

Net Cash Requirement 1,239,505,000









Part II: Subhead Detail and Resource to Cash Reconciliation

		2016-17	2015-16							
			Resources				Cap	oital	Provision	Outturn
	1	2	3	4	5	6	7	8	9	10
	Admin	Other Current	Grants	Gross Total	Accruing Resources	Net Total	Capital	Non- operating Accruing Resources	Net Total Resources	Net Total Resources
RfR A:	through ir	-	n skills, ec	onomic inf	inclusive ed frastructure elopment.	•				
	42,668	118,692	860,916	1,022,276	71,051	951,225	421,910	92,000	998,483	843,733
Departm	ental Expend	liture in DI	EL:							
A-1:	Economic I	Developmen	ıt & Infrast	ructure						
	5,755	4,866	5,775	16,396	51	16,345	3,073	-	22,228	25,882
A-2:	Economic I Assistance i	•								
	-	-	-	-	2,700	-2,700	-	8,000	-2,700	-2,618
A-3:	Invest Nort	hern Irelan	d & Touris	m						
	470	-	-	470	2	468	-	-	1,134	445
A-4:	Employmer	nt & Skills								
	23,631	7,594	84,085	115,310	7,338	107,972	105	-	103,676	113,774
A-5:	Student Sup	port & Hig	her Educat	ion						
	2,363	140,999	321,125	464,487	586	463,901	-	-	467,615	229,465
A-6:	Tourism Ire	eland Ltd								
	152	-	-	152	-	152	-	-	184	168
A-7:	InterTradeI	reland								
	163	-	-	163	-	163	-	-	104	105
A-8:	Representat	ion & Regu	latory Serv	rices						
	1,339	16,172	284	17,795	3,384	14,411	229	-	14,418	14,211
A-9:	EU Structu	ral Funds -	ERDF Sup	port for Eco	onomic Dev	elopment				
	-	-	1,791	1,791	1,046	745	-	-	1,026	327
A-10:	EU Progran	nmes - ESF	Support							
	-	1,208	21,966	23,174	12,829	10,345	-	-	9,948	10,125
A-11:	EU Commu	ınity Initiat	ives							
	-	-	4,007	4,007	3,406	601	-	-	-	1,408
A-12:	Peace IV									
	-	-	760	760	646	114	-	-	-	-



	2017-18								2016-17	2015-16
			Resources				Cap	ital	Provision	Outturn
	1	2	3	4	5	6	7	8	9	10
	Admin	Other Current	Grants	Gross Total	Accruing Resources	Net Total	Capital	Non- operating Accruing Resources	Net Total Resources	Net Total Resources
Annuall	y Managed Ex	penditure ((AME):							
A-13:	Provisions									
	-	1,250	-	1,250	-	1,250	-	-	1,250	-509
A-14:	NI Renewab	ole Heat Inc	entive Sche	eme						
	-	-	22,300	22,300	-	22,300	-	-	18,300	35,103
A-15	Student Sup	port								
	-	-55,400	-	-55,400	39,063	-94,463	418,503	84,000	-45,576	-27,358
A-16	Revaluation	s								
	-	5	-	5	-	5	-	-	5	5,642
Non-Bu	dget:									
A-17:	Invest North	nern Ireland	d♥							
	-	-	148,643	148,643	-	148,643	-	-	148,643	167,087
A-18:	Northern Ir	eland Touri	ist Board ♥							
	-	-	25,520	25,520	-	25,520	-	-	24,520	27,509
A-19:	General Cor	nsumer Cou	ancil for No	orthern Ire	land ♥					
	-	-	1,329	1,329	-	1,329	-	-	1,329	1,430
A-20:	Health and	Safety Exec	utive NI ◆							
	-	-	1,177	1,177	-	1,177	-	-	649	605
A-21:	Tourism Ire	land Ltd ♥								
	-	-	11,539	11,539	-	11,539	-	-	11,539	11,694
A-22:	InterTradeIr	eland ♥								
	-	-	2,888	2,888	-	2,888	-	-	2,549	1,863
A-23:	Teachers' Pr	em Retiren	nent - ongo	ing liabiliti	es ♥					
	-	1,998	-	1,998	-	1,998	-	-	1,797	2,012
A-24:	Constructio	n Industry	Training B	oard ♥						
	-	-	257	257	-	257	-	-	1	-
A-25:	Labour Rela	tions Agen	су♥							
	-	-	4,105	4,105	-	4,105	-	-	3,745	3,628
A-26:	Further Edu	ıcation Coll	eges ♥							
	-	-	197,200	197,200	-	197,200	-	-	197,200	206,920





	2017-18									
	Resources							ital	2016-17 Provision	2015-16 Outturn
	1	2	3	4	5	6	7	8	9	10
	Admin	Other Current	Grants	Gross Total	Accruing Resources	Net Total	Capital	Non- operating Accruing Resources	Net Total Resources	Net Total Resources
A-27:	Higher Edu	cation Coll	eges ♥							
	-	-	5,200	5,200	-	5,200	-	-	4,493	5,689
A-28	Northern Ir	eland Scree	en ♥							
	-	-	965	965	-	965	-	-	1,811	2,120
A-29:	Notional Cl	narges								
	8,795	-	-	8,795	-	8,795	-	-	8,595	7,006
Total:	42,668	118,692	860,916	1,022,276	71,051	951,225	421,910	92,000	998,483	843,733

Resource to Cash Reconciliation			£'000
	2017-18 Provision	2016-17 Provision	2015-16 Outturn
Net Resource Requirement	951,225	998,483	843,733
Capital Items			
Capital	421,910	385,951	350,674
Non-operating accruing resources	-92,000	-76,371	-84,307
Net Capital	329,910	309,580	266,367
Accruals to Cash Adjustments			
Depreciation, impairments and revaluations	-86,983	-137,571	95,739
New provisions and adjustments to previous provisions	-850	-511	1,163
Profit/Loss on Sale of Assets	-2	-100	-17
Notional charges	-8,795	-8,595	-7,006
Other non-cash items	-1,208	-1,233	-1,223
Movement in working capital	51,000	29,000	-577
Use of provisions	5,208	-	5,560
Total Accruals to Cash Adjustments	-41,630	-119,010	93,639
Net Cash Requirement	1,239,505	1,189,053	1,203,739









Part III: Extra Receipts Payable to the Consolidated Fund

£'000

In addition to accruing resources, the following income and receipts relate to this Department and are payable to the Consolidated Fund (cash receipts being shown in italics):

	2017-18 Provision		2016-17 Provision		2015-16 Outturn	
	Income	Receipts	Income	Receipts	Income	Receipts
Operating income and receipts not classified as accruing resources	-	-	-	-	1,815	3,088
Non-operating income and receipts – excess accruing resources	_			<u>-</u>	546	-
Total:		-		-	1,269	3,088







Supporting Statements, Tables and Notes











Statement of Comprehensive Net Expenditure

	2017-18 Provision	2016-17 Provision	2015-16 Outturn
Net Administration Costs			
Request for Resources A	42,666	41,485	43,741
Total Net Administration Costs	42,666	41,485	43,741
Net Programme Costs			
Request for Resources A	908,559	956,998	799,992
Consolidated Fund Extra Receipts in the SoCNE	-	-	-1,815
Non-voted expenditure in the SoCNE	4,300	1,200	1,336
Total Net Programme Costs	912,859	958,198	799,513
Net Operating Cost	955,525	999,683	843,254
Net Resource Requirement	951,225	998,483	843,733
Resource Budget	920,000	963,314	765,519







Reconciliation of Resource Expenditure between Estimates, Accounts and Budgets

	2017-18	2016-17	2015-16
	Provision	Provision	Outturn
Net Resource Requirement (Estimates)	951,225	998,483	843,733
Adjustments to include:			
Consolidated Fund Extra Receipts (CFERs) in the SoCNE	-	-	1,815
Non-voted expenditure in the SoCNE	4,300	1,200	1,336
Net Operating Cost (Accounts)	955,525	999,683	843,254
Adjustments to remove:			
Voted resource expenditure outside the budget	-409,616	-406,871	-437,563
Capital grants	-21,097	-25,677	-28,588
Research and Development (R&D) expenditure	-1,405	-1,143	-946
Non-voted resource expenditure outside the budget	-4,300	-1,200	-1,336
Consolidated Fund Extra Receipts (CFERs) outside the budget	-	-	-1,815
Adjustments to include:			
Full resource consumption of NDPBs or other bodies	400,893	398,522	392,513
Resource Budget	920,000	963,314	765,519
Of which:			
Departmental Expenditure Limit (DEL)	935,429	952,311	757,495
Annually Managed Expenditure (AME)	-15,429	11,003	8,024







Reconciliation of Capital Expenditure between Estimates and Budgets £'000 2017-18 2016-17 2015-16 Provision Provision Outturn **Net Capital (Estimates)** 329,910 309,580 266,367 Adjustments to include: Capital grants 21,097 25,677 28,588 Research and Development (R&D) expenditure 1,405 946 1,143 Capital expenditure of NDPBs or other bodies 44,067 51,874 45,410 Consolidated Fund Extra Receipts (CFERs) -546 Capital Budget 340,765 396,479 388,274 Of which: Departmental Expenditure Limit (DEL) 61,976 92,085 61,176

334,503

296,189



Annually Managed Expenditure (AME)



279,589



Accruing Resources Analysis

	2017-18 Provision		2016 Provi		2015-16 Outturn		
	Operating Accruing Resources	Non- operating Accruing Resources	Operating Accruing Resources	Non- operating Accruing Resources	Operating Accruing Resources	Non- operating Accruing Resources	
RfR A:							
Economic Development & Infrastructure	51	-	113	-	223	-	
Economic Development & Infrastructure - Repayment of Assistance in respect of the Presbyterian Mutual Society	2,700	8,000	2,700	6,064	2,618	14,000	
Invest Northern Ireland & Tourism	2	-	2	-	2	-	
Employment & Skills	7,338	-	7,244	-	4,129	-	
Student Support & Higher Education	39,649	84,000	41,023	70,307	32,778	70,307	
Representation & Regulatory Services	3,384	-	2,596	-	3,774	-	
EU Structural Funds - ERDF Support for Economic Development	1,046	-	1,067	-	2,643	-	
EU Programmes - ESF Support	12,829	-	3,011	-	13,140	-	
EU Community Initiatives	3,406	-	-	-	4,225	-	
Peace IV	646		-			-	
Total for RfR A:	*71,051	**92,000	57,756	76,371	63,532	84,307	

^{*} Amount that may be applied as operating accruing resources arising from recoveries of salaries; superannuation costs etc. of seconded staff; recoupment from other Government Departments/Agencies for various services provided by the Department; recoupment of costs in respect of processing mineral and petroleum licences; dead rent and royalties; application fees for mineral and petroleum licences; sale of geological publications and charges for services provided by Geological Survey Northern Ireland; rental income; European Union income in respect of European Investment for Growth & Jobs Programme and Interreg; fees received by Corporate Regulation; Insolvency Service; Consumer Affairs; loan interest in respect of Presbyterian Mutual Society and NI Science Park; McManus Scholarship; the Redundancy Fund; BIS; Higher Education Research Funding; NI Open University Funding; student loans and the recovery of administration costs.

^{**} Amount that may be applied as non-operating accruing resources arising from the repayment of loans in respect of the Presbyterian Mutual Society and repayment of principal on student loans.







Analysis of Notional Charges in Non-Budget

			:	2017-18					2016-17	2015-16
		Re	Capital		Provision	Outturn				
	1	2	3	4	5	6	7	8	9	10
	Admin	Other Current	Grants	Gross Total	Accruing Resources	Net Total	Capital	Non- operating Accruing Resources	Net Total Resources	Net Total Resources
RfR A:										
Economic Dev	velopment 8	k Infrastruc	ture							
	1,573	-	-	1,573	-	1,573	-	-	3,536	2,440
Invest Northe	rn Ireland 8	k Tourism								
	123	-	-	123	-	123	-	-	365	154
Employment &	& Skills									
	6,133	-	-	6,133	-	6,133	-	-	3,952	3,860
Student Suppo	ort & Highe	r Education								
	615	-	-	615	-	615	-	-	483	447
Representation	n & Regulat	ory Service	S							
	351	-	-	351	-	351	-	-	259	105
Total RfR A:	8,795	-	-	8,795	-	8,795	-	-	8,595	7,006
Total Notiona	l Charges:					,				
	8,795	-	-	8,795	-	8,795	-	-	8,595	7,006









Detail

	2017-18 Provision	2016-17 Provision	2015-16 Outturn
RfR A:			
Land & Property Services	36	36	2
Accommodation	4,610	4,610	3,022
Account NI	893	893	851
Shared services	1,550	1,550	1,911
NI Audit Office	167	167	138
Other	1,539	1,339	1,082
Total RfR A:	8,795	8,595	7,006
Total Notional Charges:	8,795	8,595	7,006







Consolidated Fund Extra Receipts (CFERs) Analysis

£'000

In addition to accruing resources the following income and receipts relate to this Department and are payable to the Consolidated Fund (*cash receipts being shown in italics*):

	2017-18 Provision		2016-17 Provision		2015-16 Outturn	
	Income	Receipts	Income	Receipts	Income	Receipts
Operating Income and Receipts						
Other Grant Income	-	-	-	-	(2,002)	2,917
Insolvency Fees	-	-	-	-	146	153
Insolvency Unclaimed Dividends	-	-	-	-	36	18
Fees and Charges	-	-	-	-	5	-
Non-operating Income and Receipts						
Student Loans					-546	
Total:		-			1,269	3,088







Explanation of Accounting Officer Responsibilities

The Department of Finance has appointed the Permanent Head of the Department for the Economy, Dr Andrew McCormick, as Accounting Officer for the Department with responsibility for preparing this Estimate.

The responsibilities of an Accounting Officer, including responsibility for the propriety and regularity of the public finances for which an Accounting Officer is answerable, for keeping proper records and for safeguarding the Department's assets, are set out in Managing Public Money Northern Ireland.

Notes to the Estimate:	£'000
Notes to the Estimate:	£ 000

- 1. The provision sought for 2017-18 is 4.7% lower than the net provision for 2016-17.
- 2. This Estimate includes grant-in-aid provision above £1million to the following:

Invest Northern Ireland	148,643
Northern Ireland Tourist Board	25,520
General Consumer Council for Northern Ireland	1,329
Health & Safety Executive for Northern Ireland	1,177
Tourism Ireland Ltd	11,539
InterTradeIreland	2,888
Labour Relations Agency	4,105
Further Education Colleges	197,200
Higher Education Colleges	5,200

3. RFR A contains provision sought under the sole authority of Part I of the Estimate and of the confirming Budget Act as follows:

A-28 Northern Ireland Screen ■

965







Main Estimate 2017-18

Department of Education









DEPARTMENT OF EDUCATION

Introduction

- 1. The vision of the Department of Education is for "an education system that is recognised internationally for the quality of its teaching and learning, for the achievements of its young people and for a focus on meeting their needs."
- 2. Request for Resources A of the Estimate provides for expenditure on schools, centrally financed services, early years services, and administration; and grants-in-aid to the Education Authority, the Council for the Curriculum, Examinations and Assessment (CCEA), the Council for Catholic Maintained Schools (CCMS), the General Teaching Council for Northern Ireland (GTCNI), the Northern Ireland Council for Integrated Education (NICIE), Comhairle na Gaelscolaíochta (CnaG), Middletown Centre for Autism Ltd.
- 3. Request for Resources B of the Estimate provides for expenditure on youth and children's services, community relations measures for young people, and administration; and grants-in-aid to the Education Authority and the Youth Council for Northern Ireland.
- 4. Symbols are explained in the guide at the front of this volume.







Part I

£

RfR A: Ensuring that all young people, through participation at school, reach the highest possible standards of educational achievement, that will give them a secure foundation for lifelong learning and employment; and develop the values and attitudes appropriate to citizenship in an inclusive society.

2,192,777,000

RfR B: Promoting, through the youth service and children's services, the personal and social development of children and young people and assisting them to gain knowledge, skills and experience to reach their full potential as valued individuals. Encouraging children and young people to develop mutual understanding and promote recognition of, and respect for cultural diversity, human rights, equality of opportunity and social inclusion:

50,409,000

Net Resource Requirement

2,243,186,000

Net Cash Requirement

2,274,175,000

Amounts required in the year ending 31 March 2018 for use by the Department of Education on:

RfR A: Ensuring that all young people, through participation at school, reach the highest possible standards of educational achievement, that will give them a secure foundation for lifelong learning and employment; and develop the values and attitudes appropriate to citizenship in an inclusive society:

pre-school education, schools (including library and support services for schools and pupils), other related services; certain services for children, young people and families, and associated departmental administration and services, including settlement of NICS equal pay claims; grants and grants-in-aid to the Education Authority for certain services (including for core and school-related administration); grants and grants-in-aid to certain other bodies; payments by the Department in respect of certain teachers' salaries; repayment of loans; payments under the European Union Programme for Peace and Reconciliation; severance payments and associated non-cash items.

RfR B: Promoting, through the youth service and children's services, the personal and social development of children and young people and assisting them to gain knowledge, skills and experience to reach their full potential as valued individuals. Encouraging children and young people to develop mutual understanding and promote recognition of, and respect for cultural diversity, human rights, equality of opportunity and social inclusion:

the youth service and children's services, childcare services, community relations measures for young people, other related services and associated departmental administration and services, including settlement of NICS equal pay claims; grants and grants-in-aid to the Education Authority for youth service and community relations provision and directly associated administration; grants and grants-in-aid to certain other bodies; payments under the European Union Programme for Peace and Reconciliation; severance payments and associated non-cash items.

The **Department of Education** will account for this Estimate.

	£ Net Total
RfR A:	2,192,777,000
RfR B:	50,409,000
Net Resource Requirement	2,243,186,000
Net Cash Requirement	2,274,175,000







Part II: Subhead Detail and Resource to Cash Reconciliation

				2017-18					2016-17	2015-16
			Resources				Сар	ital	Provision	Outturn
	1 Admin	Other Current	3 Grants	4 Gross Total	Accruing Resources	6 Net Total	7 Capital	Non- operating Accruing Resources	9 Net Total Resources	Net Total Resources
RfR A:	Ensuring t school, rea achievement lifelong lea attitudes a	ch the high nt, that wil arning and	nest possib Il give then employme	le standard n a secure f ent; and dev	ls of educat oundation velop the va	ional for alues and				
	19,354	18,583	2,177,863	2,215,800	23,023	2,192,777	12,122	-	2,268,788	2,089,544
Departm	nental Expend	diture in D	EL:							
A-1:	Education	Authority -	Departme	ental Overh	eads					
	8,043	12,515	-	20,558	45	20,513	18	-	133,954	25,229
A-2:	Non-Depar	rtmental Pu	ıblic Bodie	s - Departn	nental Over	heads				
	792	14	-	806	-	806	-	-	821	711
A-3:	Voluntary a Departmen			d Integrated	l Schools -					
	5,236	123	-	5,359	-	5,359	-	-	5,953	5,083
A-4:	Centrally F	inanced Se	rvices							
	856	4,531	5,213	10,600	-	10,600	12,104	-	11,880	10,856
A-5:	Early Years	Services								
	151	25	28,928	29,104	-	29,104	-	-	26,703	26,981
A-6:	Further Ed	ucation and	d Student S	Support						
	-	-	-	-	14,759	-14,759	-	-	-14,861	-13,850
A-7:	European U	Union Prog	ramme for	Peace and	Reconciliat	ion				
	-	-	2,387	2,387	2,029	358	-	-	-	-
A-8:	Shared Edu	ication (fro	m Atlantic	Philanthro	pies)					
	-	-	-	-	5,150	-5,150	_	-	_	_
A-9:	Vulnerable	Persons Re	elocation S	cheme						
	-	-	-	-	1,040	-1,040	-	-	_	_







				2017-18					2016-17	2015-16
			Resources				Cap	ital	Provision	Outturn
	1	2	3	4	5	6	7	8	9	10
	A 3 t	Other	Constant	Gross	Accruing	NI -4 Tr. 4 . I	C	Non- operating Accruing	Net Total	Net Total
A	Admin	Current	Grants	10tai	Resources	Net Total	Сарітаі	Resources	Resources	Resources
	y Managed Ex	penaiture	e (AME):							
A-10:	Provisions									
	-	175	-	175	-	175	-	-	175	35
A-11	Impairmen									
	-	1,200	-	1,200	-	1,200	-	-	2,000	-
Non-Buo										
A-12:	Education A	·								
	-			1,674,248		1,674,248	-	-	1,664,248	1,604,843
A-13:	Voluntary a	nd Grant	Maintained	d Integrated	Schools					
	-	-	435,000	435,000	-	435,000	-	-	402,756	395,445
A-14:	Council for	the Curri	culum, Exa	minations	and Assessr	ment ♥				
	-	-	25,000	25,000	-	25,000	-	-	23,990	24,115
A-15:	Council for	Catholic l	Maintained	Schools ♥						
	-	-	3,910	3,910	-	3,910	-	-	3,770	4,194
A-16:	General Tea	ching Co	uncil for No	orthern Irel	and ♥					
	-	-	81	81	-	81	-	-	81	-
A-17:	Comhairle	na Gaelsco	olaíochta 🍨							
	-	-	830	830	-	830	-	-	776	769
A-18:	Northern In	eland Cou	ıncil for Int	egrated Ed	ucation 🍨					
	-	-	700	700	-	700	-	-	700	638
A-19:	Middletown	n Centre fo	or Autism L	imited 🍨						
	-	-	1,566	1,566	-	1,566	_	-	1,566	1,181
A-20:	Notional Cl	narges								
	4,276		-	4,276	-	4,276	_	-	4,276	3,314
	*						l		1 1	,

80

16/10/2017 16:47

44
(4
4

				2017-18					2016-17	2015-16	
			Resources				Cap	ital	Provision	Outturn	
	1	2	3	4	5	6	7	8	9	10	
	Admin	Other Current	Grants	Gross Total	Accruing Resources	Net Total	Capital	Non- operating Accruing Resources	Net Total Resources	Net Total Resources	
RfR B:	Promoting the persona people and experience Encouragin understand cultural di social inclu	al and social assisting the to reach the general the general the general three	al develope hem to gas leir full po and youn comote rec	ment of chi in knowled otential as v ig people to cognition o	ldren and y ge, skills a valued indiv develop m f, and respo	young nd viduals. outual ect for					
	1,277	509	48,623	50,409	-	50,409	-	-	50,009	43,223	
Departn	nental Expend	liture in Dl	EL:								
B-1:	Education A	Authority -	Departme	ental Overh	eads						
	541	-	-	541	-	541	-	-	408	576	
B-2:	Youth Cour	ncil for Nor	thern Irela	and - Depar	tmental O	verheads					
	116	-	-	116	-	116	-	-	93	98	
B-3:	Youth and	Other Child	lren's Serv	ices							
	310	509	5,323	6,142	-	6,142	-	-	518	5,583	
	Voluntary I Community		Other Servi	ices support	ing						
	-	-	-	-	-	-	-	-	285	-	
Non-Bu	dget:										
B-4:	Education	Authority ♥									
	-	-	43,200	43,200	-	43,200	-	-	43,200	32,326	
B-5:	Youth Cou	ncil for Nor	thern Irela	and ♥							
	-	-	100	100	-	100	-	-	5,200	4,371	
B-6:	Notional C	harges									
	310	-	-	310	-	310	-	-	305	269	
Total:	20,631	19,092 2	2,226,486	2,266,209	23,023	2,243,186	12,122	_	2,318,797	2,132,767	







_ ₹■	IJ
_	

Resource to Cash Reconciliation			£'000
	2017-18 Provision	2016-17 Provision	2015-16 Outturn
Total Net Resources	2,243,186	2,318,797	2,132,767
Capital Items			
Capital	12,122	20,253	7,586
Total net capital	12,122	20,253	7,586
Accruals to cash adjustments			
Depreciation, impairments and revaluations	-1,372	-2,172	-158
New provisions and adjustments to previous provisions	-175	-175	-35
Notional charges	-4,586	-4,581	-3,582
Movement in working capital	25,000	20,000	13,955
Use of provisions	-	-	61
Total accruals to cash adjustments	18,867	13,072	10,241
Net Cash Required	2,274,175	2,352,122	2,150,594







Part III: Extra Receipts Payable to the Consolidated Fund

£'000

In addition to accruing resources the following income and receipts relate to the Department and are payable to the Consolidated Fund (*cash receipts being shown in italics*):

	2017-18 Provision		2016-17 Provision		2015-16 Outturn	
	Income	Receipts	Income	Receipts	Income	Receipts
Operating income not classified as accruing resources	-1,000	-1,000	-	-	3,056	3,471
Total:	-1,000	-1,000	-	-	3,056	3,471













Supporting Statements, Tables and Notes











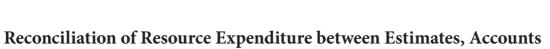
Statement of Comprehensive Net Expenditure

	2017-18 Provision	2016-17 Provision	2015-16 Outturn
Net Administration Costs			
Request for Resources A	19,354	21,169	21,238
Request for Resources B	1,277	1,320	1,205
Total Net Administration Costs	20,631	22,489	22,443
Net Programme Costs			
Request for Resources A	2,172,423	2,247,619	2,065,265
Request for Resources B	49,132	48,689	42,003
Total Net Programme Costs	2,221,555	2,296,308	2,107,268
Net Operating Cost	2,242,186	2,318,797	2,129,711
Net Resource Requirement	2,243,186	2,318,797	2,132,767
Resource Budget	2,178,996	2,051,161	2,088,382





and Budgets



	2017-18 Provision	2016-17 Provision	2015-16 Outturn
Net Resource Requirement (Estimates)	2,243,186	2,318,797	2,132,767
Adjustments:			
Consolidated Fund Extra Receipts (CFERs) in the SoCNE	-1,000	-	-3,056
Net Operating Cost (Accounts)	2,242,186	2,318,797	2,129,711
Adjustments to remove:			
Voted resource expenditure outside the budget	-2,189,221	-2,150,868	-2,071,465
Capital grants	-6,003	-	-4,834
Capital Consolidated Fund Extra Receipts (CFERs) in the SoCNE	1,000	-	3,041
Profit on Disposal CFER	-	-	8
Adjustments to include:			
Full resource consumption of NDPBs or other bodies $\ensuremath{^{(l)}}$	2,131,034	1,883,232	2,031,921
Resource Budget	2,178,996	2,051,161	2,088,382
Of which:			
Departmental Expenditure Limit (DEL)	1,944,111	1,948,076	1,986,029
Annually Managed Expenditure (AME)	234,885	103,085	102,353

⁽¹⁾ Provision includes funding to the Education Authority and voluntary and grant maintained integrated schools.







Reconciliation of Capital Expenditure between Estimates and Budgets £'000 2017-18 2016-17 2015-16 Provision Provision Outturn **Net Capital (Estimates)** 12,122 20,253 7,586 Adjustments: 130,160 Capital expenditure of NDPBs or other bodies⁽¹⁾ 155,472 173,445 Capital Consolidated Fund Extra Receipts (CFERs) -1,000 -3,041 Capital grants 6,003 4,834 Capital Budget 172,597 193,698 139,539 Of which: Departmental Expenditure Limit (DEL) 172,597 193,698 139,539 Annually Managed Expenditure (AME)







⁽¹⁾ Provision includes funding to the Education Authority and voluntary and grant maintained integrated schools.



Accruing Resources Analysis

	2017-18 Provision		2016-17 Provision		2015 Outt	
	Operating ARs	Non - operating ARs	Operating ARs	Non - operating ARs	Operating ARs	Non- operating ARs
RfR A:						
Education Authority - Departmental Overheads	45	-	346	-	143	-
Further Education and Student Support	14,759	-	14,861	-	13,850	-
European Union Programme for Peace and Reconciliation	2,029	-	-	-	-	-
Shared Education (from Atlantic Philanthropies)	5,150	-	-	-	-	-
Vulnerable Persons Relocation Scheme	1,040	-	-	-	-	-
Total for RfR A:	*23,023	-	15,207	-	13,993	-

^{*} Amount that may be applied as accruing resources in addition to the net total, arising from recovery of administration costs and sundry income, income in respect of Further Education and Student Support, income under the European Union Programme for Peace and Reconciliation, income from Atlantic Philanthropies for Shared Education and income under the Vulnerable Persons Relocation Scheme.







Analysis of Notional Charges in Non-Budget

£'000

2017-18									2016-17	2015-16
		Res	sources				Capital		Provision	Outturn
	1	2	3	4	5	6	7	8	9	10
	Admin	Other Current	Grants	Gross Total	Accruing Resources	Net Total	Capital	Non- operating Accruing Resources	Net Total Resources	Net Total Resources
RfR A:										
Education Auth	nority - De	partmental	Overheads	;						
	2,281	-	-	2,281	-	2,281	-	-	2,359	2,067
Non-Departme	ental Public	Bodies - D	epartment	al Overh	eads					
	224	-	-	224	-	224	-	-	199	131
Voluntary and Departmental (ntained Into	egrated Sch	nools -						
	1,485	-	-	1,485	-	1,485	-	-	1,440	934
Centrally Finar	nced Servic	ces								
	243	-	-	243		243	-	-	241	155
Early Years Ser	vices									
	43	-	-	43		43	-	-	37	27
Total RfR A:	4,276	-	-	4,276	-	4,276	-	-	4,276	3,314
RfR B:					-					
Education Auth	nority - De	partmental	Overheads	;						
	174	-	-	174	-	174	-	-	122	108
Youth Council	for Northe	rn Ireland -	Departme	ental Ove	rheads					
	37	-	-	37	-	37	-	-	28	18
Youth and Oth	er Childrer	n's Services								
	99	-	-	99	-	99	-	-	69	143
Voluntary Bodi	ies and Oth	ner Services	support C	ommuni	ty Relations					
	-	-	-	-	-	-	-	-	86	_
Total RfR B:	310	-	-	310	-	310	-	-	305	269
Total Notional	Charges:								ı	

4,586 4,586 4,586 3,583 4,581



91



Detail			£'000
	2017-18 Provision	2016-17 Provision	2015-16 Outturn
RfR A:			
Audit	86	86	84
Accommodation	1,709	1,625	1,095
ICT Services	1,386	1,386	1,121
Personnel Services	47	23	19
Professional Services	996	1,104	946
Miscellaneous	52	52	49
Total RfR A:	4,276	4,276	3,314
RfR B:			
Audit	5	4	4
Accommodation	147	128	104
ICT Services	100	110	106
Personnel Services	4	2	2
Professional Services	51	58	50
Miscellaneous	3	3	3
Total RfR B:	310	305	269
Total Notional Charges:	4,586	4,581	3,583







Consolidated Fund Extra Receipts (CFERs) analysis

£'000

In addition to accruing resources the following income and receipts relate to the Department and are payable to the Consolidated Fund (*cash receipts being shown in italics*):

	2017-18 Provision		2016-17 Provision		2015 Outt	
	Income	Receipts	Income	Receipts	Income	Receipts
Education Authority	-500	-500	-	-	2,356	2,771
Voluntary and Grant Maintained Integrated Schools	-500	-500	-	-	693	693
Departmental	-	-	-	-	7	7
Total:	-1,000	-1,000	-	-	3,056	3,471







Explanation of Accounting Officer Responsibilities

The Department of Finance has appointed the Permanent Head of the Department of Education, Mr Derek Baker, as Accounting Officer for the Department of Education with responsibility for preparing this Estimate.

The responsibilities of an Accounting Officer, including responsibility for the propriety and regularity of the public finances for which an Accounting Officer is answerable, for keeping proper records and for safeguarding the Department of Education's assets, are set out in Managing Public Money Northern Ireland.

Notes to the Estimate: £'000

- 1. The provision sought for 2017-18 is 3.3% lower than the final net provision for 2016-17.
- 2. The following functions within RfR A contain provisions sought under the sole authority of Part 1 of the Estimate and of the confirming Budget Act:

A-13 Expenditure relating to maintenance grants to Voluntary Grammar Schools and Grant Maintained Integrated Schools. ■ 19,000

3. This Estimate includes grant-in-aid provision above £1million to the following:

RfR A	
Education Authority	1,674,248
Voluntary and Grant Maintained Integrated Schools	435,000
Council for the Curriculum, Examinations and Assessment (CCEA)	25,000
Council for Catholic Maintained Schools (CCMS)	3,910
Middletown Centre for Autism Limited	1,566

RfR B

Education Authority 43,200







Main Estimate 2017-18

Department of Education – Teachers' Superannuation



•



96

•



DEPARTMENT OF EDUCATION - TEACHERS' SUPERANNUATION

Introduction

1. This Estimate provides for expenditure by the Department of Education to cover changes in the value of the Teachers' Superannuation Scheme liabilities and interest on Scheme liabilities.







Part I

RfR A: Providing a pension scheme for persons covered by the Teachers' Superannuation Scheme

£

Net Resource Requirement

616,777,000

Net Cash Requirement

196,509,000

Amounts required in the year ending 31 March 2018 for use by the Department of Education on:

RfR A: Providing a pension scheme for persons covered by the Teachers' Superannuation Scheme:

pensions, allowances, gratuities etc; certain payments to the Northern Ireland National Insurance Fund; certain payments in respect of premature retirement compensation made to members of the scheme and on behalf of their employers; and associated non-cash items.

The **Department of Education** will account for this Estimate.

£ Net Total

RfR A:

Net Resource Requirement

616,777,000

Net Cash Requirement

196,509,000





Part II: Subhead Detail and Resource to Cash Reconciliation

	2017-18									
		1	Resources				Cap	ital	2016-17 Provision	2015-16 Outturn
	1	2	3	4	5	6	7	8	9	10
	Admin	Other Current	Grants	Gross Total	Accruing Resources	Net Total	Capital	Non- operating Accruing Resources	Net Total Resources	Net Total Resources
RfR A:		a pension s Superannua			vered by th	e				
	-	870,500	-	870,500	253,723	616,777	-	-	471,970	513,506
Annually	Managed Ex	penditure:								
A-1:	Pensions, Lu Compensati	_	Gratuities	and Prema	ture Retiren	nent				
	-	870,500	-	870,500	251,725	618,775	-	-	473,767	515,519
Non-Bud	get:									
A-2:	Premature l	Retirement (Compensa	tion - receij	pts					
	-	-	-	-	1,998	-1,998	-	-	-1,797	-2,013
Total:	-	870,500	-	870,500	253,723	616,777	-	-	471,970	513,506

Resource to Cash Reconciliation			£'000
	2017-18 Provision	2016-17 Provision	2015-16 Outturn
Net Total Resources	616,777	471,970	513,506
Accruals to cash adjustments			
New provisions and adjustments to previous provisions	-870,500	-725,000	-759,394
Movement in working capital	11,000	11,000	410
Use of provisions	439,232	413,808	401,627
Total accruals to cash adjustments	-420,268	-300,192	-357,357
Net Cash Required	196,509	171,778	156,149





Part III: Extra Receipts Payable to the Consolidated Fund

£'000

In addition to accruing resources, the following income and receipts relate to the Department and are payable to the Consolidated Fund (*cash receipts being shown in italics*):

	2017-18 Provision		2016-17 Provision		2015-16 Outturn	
	Income	Receipts	Income	Receipts	Income	Receipts
Non-operating income not classified as						
accruing resources				-	3	3
Total:		_	_	_	3	3







Supporting Statements, Tables and Notes







•



Statement of Comprehensive Net Expenditure

	2017-18 Provision	2016-17 Provision	2015-16 Outturn
Income			
Contributions receivable	242,725	246,233	240,483
Transfers in	9,000	5,000	3,392
Other income	1,998	1,797	2,013
Total Income	253,723	253,030	245,888
Expenditure			
Increase in scheme liabilities	460,500	315,000	329,394
Interest on scheme liabilities	410,000	410,000	430,000
Total Expenditure	870,500	725,000	759,394
Net Operating Cost	616,777	471,970	513,506
Net Resource Requirement	616,777	471,970	513,506
Resource Budget	618,775	473,767	515,516







Reconciliation of Resource Expenditure between Estimates, Accounts and Budgets

	2017-18 Provision	2016-17 Provision	2015-16 Outturn
Net Resource Requirement (Estimates)	616,777	471,970	513,506
Net Operating Cost (Accounts)	616,777	471,970	513,506
Adjustments:			
Voted resource expenditure outside the budget	1,998	1,797	2,013
Non-operating Consolidated Fund Extra Receipts	-	-	-3
Resource Budget	618,775	473,767	515,516
Of which:			
Departmental Expenditure Limit (DEL)	-	-	-
Annually Managed Expenditure (AME)	618,775	473,767	515,516







Accruing Resources Analysis

	2017-18 Provision		2016-17 Provision		2015-16 Outturn	
	Operating Accruing Resources	Non- operating Accruing Resources	Operating Accruing Resources	Non- operating Accruing Resources	Operating Accruing Resources	Non- operating Accruing Resources
RfR A:						
Pensions, Lump sums, Gratuities and Premature Retirement Compensation	251,725	-	251,233	-	243,875	-
Premature Retirement Compensation - Receipts	1,998	-	1,797	-	2,013	-
Total for RfR A:	*253,723	-	253,030	-	245,888	

^{*} Amount that may be applied as accruing resources in addition to the net total, arising from receipts of superannuation contributions, capitalised costs in respect of enhancements; transfer values from other superannuation schemes and recoveries from the state pension scheme; and receipts from the Department for the Economy (DfE) in respect of certain premature retirement compensation payments.







Consolidated Fund Extra Receipts (CFERs) Analysis

£'000

In addition to accruing resources, the following income and receipts relate to the Department and are payable to the Consolidated Fund (*cash receipts being shown in italics*):

	2017-18 Provision		2016-17 Provision		2015-16 Outturn	
	Income	Receipts	Income	Receipts	Income	Receipts
Other amounts collectable on behalf of the NI Consolidated Fund	-	-	-	-	3	3
Total:	_	-	-	_	3	3







Explanation of Accounting Officer Responsibilities

The Department of Finance has appointed the Permanent Head of the Department of Education, Mr Derek Baker, as Accounting Officer for the Department with responsibility for preparing the Department's Estimate.

The responsibilities of an Accounting Officer, including responsibility for the propriety and regularity of the public finances for which an Accounting Officer is answerable, for keeping proper records and for safeguarding the Department's assets, are set out in Managing Public Money Northern Ireland.

Note to the Estimate:

1. The provision sought for 2017-18 is 30.7% higher than the final net provision for 2016-17.





•



108



Main Estimate 2017-18

Department of Finance





110



DEPARTMENT OF FINANCE

Introduction

- 1. The aim of the Department of Finance is to help the Executive secure the most appropriate and effective use of resources and services for the benefit of the community and deliver quality, cost effective and efficient public services and administration in the department's areas of executive responsibility.
- 2. Symbols are explained in the guide at the front of this volume.





Part I

To help the Executive secure the most appropriate and effective use of resources and services RfR A: for the benefit of the community and deliver quality, cost effective and efficient public services and administration in the department's areas of executive responsibility.

Net Resource Requirement

218,061,000

Net Cash Requirement

205,757,000

Amounts required in the year ending 31 March 2018 for use by the Department of Finance on:

RfR A: To help the Executive secure the most appropriate and effective use of resources and services for the benefit of the community and deliver quality, cost effective and efficient public services and administration in the department's areas of executive responsibility:

finance and personnel policy including Public Sector Reform; Business Consultancy Services; the Central Procurement Directorate; the Departmental Solicitor's Office; Internal Audit Services; NICS shared services for personnel, finance, ICT, training, digital transformation and service related administration costs; NICS Accommodation Services; grant-in-aid payments; receipt of grants; the administration of centralised funds; services provided by the Northern Ireland Statistics and Research Agency and Land and Property Services; grants to district councils; operational and programme costs of the Special European Union Programmes Body; payment and income under the European Union structural funds programmes; the sponsorship and provision of secretariats in respect of other independent bodies; other common services; settlement of NICS equal pay claims; severance payments and associated non-cash items.

The **Department of Finance** will account for this Estimate.

Net Total

RfR A:

Net Resource Requirement 218,061,000 205,757,000 Net Cash Requirement







Part II: Subhead Detail and Resource to Cash Reconciliation

				2017-18					2016-17	2015-16
			Resources				Cap	ital	Provision	Outturn
	1	2	3	4	5	6	7	8	9	10
	Admin	Other Current	Grants	Gross Total	Accruing Resources	Net Total	Capital	Non- operating Accruing Resources	Net Total Resources	Net Total Resources
RfR A:	To help the use of resou deliver qual administrat	rces and ser ity, cost eff	vices for th ective and	e benefit of efficient p	the commu ablic service	nity and es and				
	208,934	105,024	8,027	321,985	103,924	218,061	30,474	4,400	195,389	197,067
A-1:	Finance and	l Personnel	Policy							
	36,173	5,268	1,997	43,438	22,862	20,576	355	-	19,643	23,188
A-2:	NICS Share	d Services								
	102,987	2,782	260	106,029	26,289	79,740	8,031	10	60,750	64,537
A-3:	Northern II	eland Statis	stics and Re	esearch Ago	ency					
	817	26,279	-	27,096	16,069	11,027	1,515	-	9,290	11,728
A-4:	Land and P	roperty Ser	vices							
	1,478	58,121	-	59,599	30,528	29,071	2,162	-	27,722	35,744
A-5:	EU Peace P	rogrammes								
	-	-	1,241	1,241	1,055	186	-	-	-	152
A-6:	EU Commu	ınity Initiat	ives							
	-	-	1,086	1,086	923	163	-	-	-	1,499
A-7:	European R	egional Dev	velopment ?	Fund						
	-	-	57	57	-	57	-	-	-	334
A-8:	NICS Accor	mmodation	Services							
	67,079	654	2,390	70,123	6,198	63,925	18,411	4,390	64,466	57,754
Annuall	y Managed Ex	penditure	(AME):							
A-9:	Provisions									
	-	2,510	-	2,510	-	2,510	-	-	2,678	-127
A-10:	Depreciatio	n and Impa	irment							
	-	9,410	-	9,410	-	9,410	-	-	9,389	924







				2017-18					2016-17	2015-16
			Resources				Cap	ital	Provision	Outturn
	1	2	3	4	5	6	7	8	9	10
	Admin	Other Current	Grants	Gross Total	Accruing Resources	Net Total	Capital	Non- operating Accruing Resources	Net Total Resources	Net Total Resources
Non-Bu	dget:									
A-11:	Special EU	Programme	es Body ♥							
	-	-	996	996	-	996	-	-	996	896
A-12:	Notional Cl	narges								
	400	-	-	400	-	400	-	-	455	438
Total:	208,934	105,024	8,027	321,985	103,924	218,061	30,474	4,400	195,389	197,067

Resource to Cash Reconciliation			£'000
	2017-18 Provision	2016-17 Provision	2015-16 Outturn
Net Resource Requirement	218,061	195,389	197,067
Capital Items			
Capital	30,474	33,567	32,974
Non-operating accruing resources	-4,400	-	-1,677
Net Capital	26,074	33,567	31,297
Accruals to Cash Adjustments			
Depreciation, impairments and revaluations	-45,507	-43,774	-34,517
New provisions and adjustments to previous provisions	-2,510	-2,510	127
Notional charges	-400	-455	-438
Movement in working capital	10,000	10,000	-12,239
Use of provisions	39		451
Total Accruals to Cash Adjustments	-38,378	-36,739	-46,616
Net Cash Requirement	205,757	192,217	181,748





Part III: Extra Receipts Payable to the Consolidated Fund

£'000

In addition to accruing resources, the following income and receipts relate to this Department and are payable to the Consolidated Fund (*cash receipts being shown in italics*):

	2017-18 Provision		2016-17 Provision		2015-16 Outturn	
	Income	Receipts	Income	Receipts	Income	Receipts
Operating income and receipts not classified as accruing resources	-	-	-	-	201	201
Non-operating income and receipts not classified as accruing resources	-	-	-	-	19	19
Total:	-	-	-	-	220	220









116

•



Supporting Statements, Tables and Notes

•



118



Statement of Comprehensive Net Expenditure

	2017-18 Provision	2016-17 Provision	2015-16 Outturn
Net Administration Costs			
Request for Resources A	152,141	145,923	147,253
Total Net Administration Costs	152,141	145,923	147,253
Net Programme Costs			
Request for Resources A	65,920	49,466	49,123
Total Net Programme Costs	65,920	49,466	49,123
Net Operating Cost	218,061	195,389	196,376
Net Resource Requirement	218,061	195,389	197,067
Resource Budget	204,616	186,489	189,886







Reconciliation of Resource Expenditure between Estimates, Accounts and Budgets

2017-18 Provision	2016-17 Provision	2015-16 Outturn
218,061	195,389	197,067
-	-	-201
-	-	-490
218,061	195,389	196,376
-1,396	-1,451	-1,334
-4,340	-	1,943
-130	-130	-96
-	-	490
-	-	153
1,421	1,481	1,423
-9,000	-8,800	-9,069
204,616	186,489	189,886
192,535	174,222	189,406
12,081	12,267	480
	Provision 218,061 -1,396 -1,396 -4,340 -130 - 1,421 -9,000 204,616	Provision Provision 218,061 195,389 - - 218,061 195,389 -1,396 -1,451 -4,340 - -130 -130 - - 1,421 1,481 -9,000 -8,800 204,616 186,489 192,535 174,222









Reconciliation of Capital Expenditure between Estimates and Budgets

	2017-18 Provision	2016-17 Provision	2015-16 Outturn
Net Capital (Estimates)	26,074	33,567	31,297
Adjustments to include:			
Capital grants	4,340	-	-1,943
Research and Development (R&D) expenditure	130	130	96
Capital expenditure of NDPBs or other bodies	20	25	20
Capital Budget	30,564	33,722	29,470
Of which:			
Departmental Expenditure Limit (DEL)	30,564	33,722	29,470
Annually Managed Expenditure (AME)	-	-	-

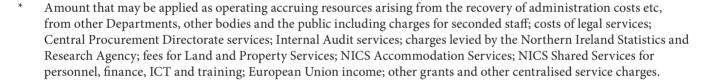




\bigoplus

Accruing Resources Analysis

	2017-18 Provision		2016-17 Provision		2015-16 Outturn	
	Operating Accruing Resources	Non- operating Accruing Resources	Operating Accruing Resources	Non- operating Accruing Resources	Operating Accruing Resources	Non- operating Accruing Resources
RfR A:						
Finance & Personnel Policy	22,862	-	18,979	-	17,682	78
NICS Shared Services	26,289	10	24,526	-	27,376	25
Northern Ireland Statistics and Research Agency	16,069	-	14,975	-	14,989	-
Land and Property Services	30,528	-	27,742	-	27,906	54
EU Peace Programmes	1,055	-	-	-	589	-
EU Community Initiatives	923	-	-	-	4,596	-
NICS Accommodation Services	6,198	4,390	4,079	-	5,283	1,520
Total for RfR A:	*103,924	**4,400	90,301	-	98,421	1,677



^{**} Amount that may be applied as accruing resources in relation to the disposal of assets.







Analysis of Notional Charges in Non-Budget

£'000

	2017-18									2015-16
		Res	sources				Caj	pital	2016-17 Provision	Outturn
	1	2	3	4	4 5	6	7	8		10
								Non		
	Admin	Other Current	Grants	Gross Total	Accruing Resources	Net Total	Capital	operating Accruing Resources	Net Total Resources	Net Total Resources
RfR A:										
Finance and P	ersonnel Pol	icy								
	120	-	-	120	-	120	-	-	243	108
NICS Shared S	Services									
	90	-	-	90	-	90	-	-	125	208
Northern Irela	and Statistics	and Resear	ch Agency							
	60	-	-	60	-	60	-	-	-	37
Land and Prop	perty Service	es								
	70	-	-	70	-	70	-	-	65	45
NICS Accomm	nodation Ser	vices								
	60	-	-	60	-	60	-	-	22	40
Total RfR A:	400	-	-	400	-	400	-	-	455	438
Total Notiona	l Charges:									
	400	-	-	400	-	400	_	-	455	438

Detail

	2017-18 Provision	2016-17 Provision	2015-16 Outturn
RfR A:			
Audit	220	170	214
Other	180	285	224
Total RfR A:	400	455	438
Total Notional Charges:	400	455	438





16/10/2017 16:47



Consolidated Fund Extra Receipts (CFERs) analysis

£'000

In addition to accruing resources the following income and receipts relate to this Department and are payable to the Consolidated Fund (cash receipts being shown in italics):

	2017-18 Provision		2016-17 Provision		2015-16 Outturn	
	Income	Receipts	Income	Receipts	Income	Receipts
Operating Income and Receipts						
Miscellaneous	-	-	-	-	220	220
Total:		-	_	-	220	220







Explanation of Accounting Officer Responsibilities

The Department of Finance has appointed the Permanent Head of the Department, Mr Hugh Widdis, as Accounting Officer for the Department with responsibility for preparing this Estimate.

The responsibilities of an Accounting Officer, including responsibility for the propriety and regularity of the public finances for which an Accounting Officer is answerable, for keeping proper records and for safeguarding the Department's assets, are set out in Managing Public Money Northern Ireland.

Note to the Estimate:

1. The provision sought for 2017-18 is 11.6% higher than the final net provision for 2016-17.









Main Estimate 2017-18

Department of Finance -Superannuation and Other Allowances





DEPARTMENT OF FINANCE - SUPERANNUATION AND OTHER ALLOWANCES

Introduction

1. This Estimate provides for expenditure by the Department of Finance to cover changes in the value of liabilities and interest on liabilities of the Northern Ireland Civil Service Pension Arrangements, and payments to persons covered by the Civil Service Compensation Scheme (NI), and the Civil Service Injury Benefit Scheme (NI).







Part I

RfR A: Providing for payments to persons covered by the Northern Ireland Civil Service (NICS)
Pension Arrangements, the Civil Service Compensation Scheme (NI), [CSCS(NI)] and the
Civil Service Injury Benefit Scheme (NI), [CSIB(NI)].

£

Net Resource Requirement

618,000,000

Net Cash Requirement

135,000,000

Amounts required in the year ending 31 March 2018 for use by the Department of Finance on:

RfR A: Providing for payments to persons covered by the Northern Ireland Civil Service (NICS) Pension Arrangements, the Civil Service Compensation Scheme (NI), [CSCS(NI)] and the Civil Service Injury Benefit Scheme (NI), [CSIB(NI)]:

pensions, lump sums, transfers out, refunds, injury benefit, compensation, tax and gratuities to or in respect of persons covered by the NICS Pension Arrangements, the Civil Service Compensation Scheme (NI), the Civil Service Injury Benefit Scheme (NI) and associated non-cash items.

The **Department of Finance** will account for this Estimate.

£ Net Total

RfR A:

Net Resource Requirement	618,000,000
Net Cash Requirement	135,000,000





Part II: Subhead Detail and Resource to Cash Reconciliation

2017-18									2016-17	2015-16
	Resources					Cap	ital	Provision	Outturn	
	1	2	3	4	5	6	7	8	9	10
	Admin	Other Current	Grants	Gross Total	Accruing Resources	Net Total	Capital	Non- operating Accruing Resources	Net Total Resources	Net Total Resources
RfR A: Providing for payments to persons covered by the Northern Ireland Civil Service (NICS) Pension Arrangements, the Civil Service Compensation Scheme (NI), [CSCS(NI)] and the Civil Service Injury Benefit Scheme (NI), [CSIB(NI)].										
	-	872,000	-	872,000	254,000	618,000	-	-	479,823	558,622
Departm	ental Expend	iture in DE	L:							
A-1: I	Redundancy a	and Early Re	tirement Co	osts						
	-	15,000	-	15,000	15,000	-	-	-	-	-
Annually	Annually Managed Expenditure (AME):									
A-2:	A-2: Pensions, Lump Sum and Gratuities									
	-	857,000	-	857,000	239,000	618,000	-	-	479,823	558,622
Total:	-	872,000	-	872,000	254,000	618,000	-	-	479,823	558,622

Resource to Cash Reconciliation			£'000
	2017-18 Provision	2016-17 Provision	2015-16 Outturn
Net Resource Requirement	618,000	479,823	558,622
Accruals to Cash Adjustments			
New provisions and adjustments to previous provisions	-857,000	-708,372	-839,679
Movement in working capital	39,000	-	80,541
Use of provisions	335,000	312,782	349,175
Total Accruals to Cash Adjustments	-483,000	-395,590	-409,963
Net Cash Requirement	135,000	84,233	148,659





DoF

Part III: Extra Receipts Payable to the Consolidated Fund

£'000

In addition to accruing resources, the following income and receipts relate to this Department and are payable to the Consolidated Fund (*cash receipts being shown in italics*):

	2017-18 Provision		2016-17 Provision		2015-16 Outturn	
	Income	Receipts	Income	Receipts	Income	Receipts
Operating income and receipts – excess						
accruing resources	-	-	-	-	1,761	1,761
Total:	_	_	-	-	1,761	1,761

132



Supporting Statements, Tables and Notes





Statement of Comprehensive Net Expenditure

	2017-18 Provision	2016-17 Provision	2015-16 Outturn
Income			
Contributions receivable	231,000	226,549	236,721
Transfers in	8,000	2,000	46,097
Total Income	239,000	228,549	282,818
Expenditure			
Increase in scheme liabilities	475,000	286,974	381,000
Interest on scheme liabilities	382,000	421,398	410,000
Other expenditure	-	-	48,679
Total Expenditure	857,000	708,372	839,679
Net Operating Cost	618,000	479,823	556,861
Net Resource Requirement	618,000	479,823	558,622
Resource Budget	618,000	479,823	556,861









DoF-S

Reconciliation of Resource Expenditure between Estimates, Accounts and Budgets

	2017-18 Provision	2016-17 Provision	2015-16 Outturn
Net Resource Requirement (Estimates)	618,000	479,823	558,622
Adjustments to include:			
Consolidated Fund Extra Receipts (CFERs) in the SoCNE	-	-	-1,761
Net Operating Cost (Accounts)	618,000	479,823	556,861
Resource Budget	618,000	479,823	556,861
Of which:			
Departmental Expenditure Limit (DEL)	-	-	-
Annually Managed Expenditure (AME)	618,000	479,823	556,861







Accruing Resources Analysis

	2017-18 Provision		2016-17 Provision		2015-16 Outturn	
	Operating Accruing Resources	Non- operating Accruing Resources	Operating Accruing Resources	Non- operating Accruing Resources	Operating Accruing Resources	Non- operating Accruing Resources
RfR A:						
Redundancy, early retirement and taxations costs to or in respect of Scheme Members	15,000	-	5,229	-	101,660	-
Pensions, lump sums and gratuities	239,000	-	228,549	-	281,057	-
Total for RfR A:	*254,000	-	233,778	-	382,717	-

^{*} Amount that may be applied as accruing resources arising from receipts of superannuation contributions in respect of employees and employers; transfer values received; recovery of contribution equivalent premiums; refunds of superannuation payments and repayment of taxation paid on behalf of scheme members; and recovery of payments made in respect of those covered by the CSCS(NI) and the CSIB(NI) schemes.





<u>Do</u>

Consolidated Fund Extra Receipts (CFERs) analysis

£'000

In addition to accruing resources the following income and receipts relate to the Department of Finance, Superannuation and other allowances and are payable to the Consolidated Fund (*cash receipts being shown in italics*):

	2017-18 Provision		2016-17 Provision		2015-16 Outturn	
	Income	Receipts	Income	Receipts	Income	Receipts
Operating Income and Receipts						
Group transfers in				-	1,761	1,761
Total:		_	-	_	1,761	1,761



Explanation of Accounting Officer Responsibilities

The Department of Finance has appointed the Permanent Head of the Department, Mr Hugh Widdis, as Accounting Officer for the Department with responsibility for preparing this Estimate.

The responsibilities of an Accounting Officer, including responsibility for the propriety and regularity of the public finances for which an Accounting Officer is answerable, for keeping proper records and for safeguarding the Department's assets, are set out in Managing Public Money Northern Ireland.

Note to the Estimate:

1. The provision sought for 2017-18 is 28.8% higher than the final net provision for 2016-17.









•



Main Estimate 2017-18

Department of Health





142



DEPARTMENT OF HEALTH

Introduction

- 1. The aim of the Department of Health is to improve the health, wellbeing and public safety of the people of Northern Ireland.
- 2. Request for Resources A provides for expenditure on the provision of health and social care services.
- 3. Request for Resources B provides for expenditure on the provision of fire fighting, rescue and fire safety services.
- 4. Symbols are explained in the guide at the front of this volume.







Part I

£

RfR A:Providing high quality health and social care services and promoting good health and wellbeing.5,015,848,000RfR BProviding effective fire fighting, rescue and fire safety services.97,849,000Net Resource Requirement5,113,697,000Net Cash Requirement5,121,088,000

Amounts required in the year ending 31 March 2018 for use by the Department of Health on:

RfR A: Providing high quality health and social care services and promoting good health and wellbeing:

hospital and paramedic services; community health services; family health services; social care services; public health and wellbeing programmes; training; European Union programmes; severance payments; administration; related services and associated non-cash items.

RfR B: Providing effective fire fighting, rescue and fire safety services:

fire fighting, rescue and fire safety services; severance payments; administration; related services and associated non-cash items.

The **Department of Health** will account for this Estimate.

	£ Net Total
RfR A:	5,015,848,000
RfR B:	97,849,000
Net Resource Requirement	5,113,697,000
Net Cash Requirement	5,121,088,000



Part II: Subhead Detail and Resource to Cash Reconciliation

				2017-18					2016-17	2015-16
			Resources				Caj	oital	Provision	Outturn
	1	2	3	4	5	6	7	8	9	10
	Admin	Other Current	Grants	Gross Total	Accruing Resources	Net Total	Capital	Non- operating Accruing Resources	Net Total Resources	Net Total Resources
RfR A:		high quali g good heal	•		care service	es and				
	35,310	1,208,966	4,349,950	5,594,226	578,378	5,015,848	2,512	113	4,644,947	4,421,539
Departn	nental Expend	diture in D	EL:							
A-1:	Hospital an	ıd Paramed	ic Services							
	1,902	153,750	3,155	158,807	25,429	133,378	-	-	114,358	97,867
A-2:	Social Care	Services								
	5,282	54,164	15,125	74,571	6,618	67,953	-	-	47,312	54,941
A-3:	Family Health Service - General Medical Services									
	409	263,916	-	264,325	10	264,315	1,472	113	251,287	250,106
A-4:	Family Hea	lth Service	- Pharmac	eutical Serv	vices					
	192	471,783	-	471,975	-	471,975	-	-	479,769	478,408
A-5:	Family Hea	lth Service	- Dental Se	ervices						
	98	131,922	-	132,020	23,310	108,710	-	-	104,703	104,101
A-6:	Family Hea	lth Service	- Ophthalı	mic Service	s					
	98	23,661	-	23,759	-	23,759	-	-	22,385	22,624
A-7:	Health Sup	port Service	es							
	20,698	47,410	-	68,108	4,125	63,983	1,000	-	71,033	54,571
A-8:	Public Heal	lth Services								
	1,586	61,517	4,664	67,767	1,295	66,472	40	-	62,301	68,370
Annuall	nnually Managed Expenditure (AME):									
A-9:	Provisions									
	-	195	-	195	-	195	-	-	17,547	18,017
A-10:	Social Care	Depreciati	on and Imp	pairments						
	-	573	-	573	-	573	-	-	628	663
Non-Buo										
A-11:	Health Serv	vice Contrib	outions							
	-	-	-	-	517,591	-517,591	-	-	-495,752	-495,751





				2017-18					2016-17	2015-16
]	Resources				Caj	pital	Provision	Outturn
	1	2	3	4	5	6	7	8	9	10
	Admin	Other Current	Grants	Gross	Accruing Resources	Net Total	Canital	Non- operating Accruing Resources	Net Total Resources	Net Total Resources
A-12:		Social Care		Total	Resources	Net Iotal	Capitai	Resources	Resources	Resources
71-12.	-			4,251,257	-	4,251,257	_	-	3,889,371	3,688,905
A-13:	Business Se	ervices Orga								
	-	-	37,966	37,966	-	37,966	-	-	37,966	37,590
A-14:	Northern I	reland Blood	d Transfus	sion Service	. ♥					
	-	-	295	295	-	295	-	-	96	84
A-15:	Northern I	reland Guar	dian Ad L	item Agenc	cy ♥					
	-	-	4,156	4,156	-	4,156	-	-	4,441	4,343
A-16:	Northern I	reland Medi	cal and D	ental Train	ing Agency	♥				
	-	-	18,500	18,500	-	18,500	-	-	15,751	16,286
A-17:	Northern Is and Midwif	reland Pract ery ♥	ice and Ed	ducation Co	ouncil for N	ursing				
	-	-	1,196	1,196	-	1,196	-	-	1,409	1,396
A-18:	Northern I	reland Socia	l Care Co	uncil ♥						
	-	-	2,677	2,677	-	2,677	-	-	3,151	3,053
A-19:	Patient and	Client Cou	ncil ♥							
	-	-	1,640	1,640	-	1,640	-	-	1,640	1,617
A-20:	Regulation	and Quality	Improve	ment Autho	ority ♥					
	-	-	7,105	7,105	-	7,105	-	-	7,566	7,482
A-21:	Food Safety	y Promotion								
	-	-	1,792	1,792	-	1,792	-	-	1,792	1,900
A-22:	Institute of	Public Heal								
4 22	- N :: 10	-	422	422	-	422	-	-	332	332
A-23:	Notional C			F 100		F 100			F 0.63	4.60.1
D£D D	5,045	75	- 	5,120	- .1 6 6 . t	5,120	-	-	5,861	4,634
RfR B:		effective fir			ia nre safet	•			01 252	02 501
	186	245	97,418	97,849	-	97,849	-	-	91,352	83,581





	2017-18									
	Resources							oital	Provision	Outturn
	1	2	3	4	5	6	7	8	9	10
	Admin	Other Current	Grants	Gross Total	Accruing Resources	Net Total	Capital	Non- operating Accruing Resources	Net Total Resources	Net Total Resources
Departm	nental Expen	diture in I	DEL:							
B-1:	Fire, Rescu	e and Fire	Safety Serv	ices						
	186	245	-	431	-	431	-	-	206	321
Non-Buc	lget:									
B-2:	Northern I	reland Fire	and Rescu	e Service ♥						
	-	-	90,853	90,853	-	90,853	-	-	84,581	79,233
B-3:	Northern In Pension Sch		and Rescue	e Service - F	irefighters					
	-	-	6,565	6,565	-	6,565	-	-	6,565	4,027
Total:	35,496	1,209,211	4,447,368	5,692,075	578,378	5,113,697	2,512	113	4,736,299	4,505,120

Resource to Cash Reconciliation			£'000
	2017-18 Provision	2016-17 Provision	2015-16 Outturn
Net Resource Requirement	5,113,697	4,736,299	4,505,120
Capital Items			
Capital	2,512	14,000	3,555
Non-operating accruing resources	-113	-130	-113
Net Capital	2,399	13,870	3,442
Accruals to Cash Adjustments			
Depreciation, impairments and revaluations	-5,838	-4,386	-6,685
New provisions and adjustments to previous provisions	-195	-17,547	-18,017
Notional charges	-5,120	-5,861	-4,634
Movement in working capital	6,722	-14,284	-15,240
Use of provisions	9,423	-	16,282
Total Accruals to Cash Adjustments	4,992	-42,078	-28,294
Net Cash Requirement	5,121,088	4,708,091	4,480,268







Part III: Extra Receipts Payable to the Consolidated Fund

£'000

In addition to accruing resources, the following income and receipts relate to this Department and are payable to the Consolidated Fund (*cash receipts being shown in italics*):

		2017-18 Provision		2016-17 Provision		2015-16 Outturn	
	Income	Receipts	Income	Receipts	Income	Receipts	
Operating income not classified as accruing resources					112	139	
Total:	-	-	-	-	112	139	







Supporting Statements, Tables and Notes



150



Statement of Comprehensive Net Expenditure

	2017-18 Provision	2016-17 Provision	2015-16 Outturn
Net Administration Costs			
Request for Resources A	35,110	36,797	32,228
Request for Resources B	186	186	164
Total Net Administration Costs	35,296	36,983	32,392
Net Programme Costs			
Request for Resources A	4,908,738	4,608,150	4,389,311
Request for Resources B	97,663	91,166	83,417
Consolidated Fund Extra Receipts in the SoCNE			-112
Total Net Programme Costs	5,078,401	4,699,316	4,472,616
Net Operating Cost	5,113,697	4,736,299	4,505,008
Net Resource Requirement	5,113,697	4,736,299	4,505,120
Resource Budget	5,331,798	5,176,984	5,000,224







Reconciliation of Resource Expenditure between Estimates, Accounts and Budgets

	2017-18 Provision	2016-17 Provision	2015-16 Outturn
Net Resource Requirement (Estimates)	5,113,697	4,736,299	4,505,120
Adjustments to include:			
Consolidated Fund Extra Receipts (CFERs) in the SoCNE	-	-	-112
Net Operating Cost (Accounts)	5,113,697	4,736,299	4,505,008
Adjustments to remove:			
Voted resource expenditure outside the budget	-3,911,953	-3,564,770	-3,355,131
Capital grants	-4,228	-4,600	-4,663
Research and Development (R&D) expenditure	75	-	-
Adjustments to include:			
Full resource consumption of NDPBs or other bodies	4,134,207	4,010,055	3,855,010
Resource Budget	5,331,798	5,176,984	5,000,224
Of which:			
Departmental Expenditure Limit (DEL)	5,262,254	4,988,086	4,945,658
Annually Managed Expenditure (AME)	69,544	188,898	54,566





Reconciliation of Capital Expenditure between Estimates and Budgets £'000

	2017-18 Provision	2016-17 Provision	2015-16 Outturn
Net Capital (Estimates)	2,399	13,870	3,442
Adjustments to include:			
Capital grants	4,228	4,600	4,663
Research and Development (R&D) expenditure	-75	-	-
Capital expenditure of NDPBs or other bodies	210,585	223,630	206,529
Capital Budget	217,137	242,100	214,634
Of which:			
Departmental Expenditure Limit (DEL)	217,129	242,100	212,188
Annually Managed Expenditure (AME)	8	-	2,446







Accruing Resources Analysis

£'000

	2017-18 Provision		2016-17 Provision		2015-16 Outturn	
	Operating Accruing Resources	Non- operating Accruing Resources	Operating Accruing Resources	Non- operating Accruing Resources	Operating Accruing Resources	Non- operating Accruing Resources
RfR A:						
Hospital and Paramedic Services	25,429	-	24,727	-	24,517	-
Social Care Services	6,618	-	-	-	1,841	-
Family Health Service - General Medical Services	10	113	10	130	-	113
Family Health Service - Dental Services	23,310	-	21,873	-	22,682	-
Health Support Services	4,125	-	2,675	-	2,545	-
Public Health Services	1,295	-	1,243	-	1,619	-
Health Service Contributions	517,591	-	495,752	-	495,751	
Total for RfR A:	*578,378	**113	546,280	130	548,955	113

^{*} Amount that may be applied as operating accruing resources arising from National Insurance Fund contributions for healthcare costs; hospital and paramedic services; social care services; family health services; contributions for Surestart projects; grants and other receipts for joint, co-funded and other projects; Vulnerable Persons Resettlement Scheme; research and development; licence fees; training services; sales of literature and training materials; conference fees; rental income; Lottery Funding; European Union receipts; interest on financial transaction capital loans; recoupment of salaries and associated costs for seconded staff; recovery of administration costs; related income and sundry receipts.



154

^{**} Amount that may be applied as non-operating accruing resources arising from disposals of assets; repayments of financial transaction capital loans; related income and sundry receipts.



Analysis of Notional Charges in Non-Budget

£'000

				2017-18					2016-17	2015-16
		F	Resources				Cap	ital	Provision	Outturn
	1	2	3	4	5	6	7	8	9	10
	Admin	Other Current	Grants	Gross Total	Accruing Resources	Net Total	Capital	Non - operating Accruing Resources	Net Total Resources	Net Total Resources
RfR A:										
Hospital and F	aramedi	c Services								
	311	5	-	316	-	316	-	-	355	286
Social Care Se	ervices									
	859	13	-	872	-	872	-	-	1,117	789
Family Health	Service	- General M	Iedical Servi	ices						
	67	1	-	68	-	68	-	-	76	61
Family Health	Service	- Pharmace	utical Servic	es						
	31	-	-	31	-	31	-	-	36	29
Family Health	Service	- Dental Ser	vices							
	16	-	-	16	-	16	-	-	18	15
Family Health	Service	- Ophthalm	ic Services							
	16	-	-	16	-	16	-	-	18	15
Health Suppo	rt Service	es								
	3,489	52	-	3,541	-	3,541	-	-	4,235	3,204
Public Health	Services									
	256	4	-	260	-	260	-	-	6	235
Total RfR A:	5,045	75	-	5,120	-	5,120	-	-	5,861	4,634







5,045

75

5,120

5,120

5,861

4,634



Detail

	2017-18 Provision	2016-17 Provision	2015-16 Outturn
RfR A:	110110101	110000	o utturii
Accommodation	2,700	3,100	2,062
Shared services	2,200	2,600	2,350
Audit	170	110	177
Other	50	51	45
Total RfR A:	5,120	5,861	4,634
Total Notional Charges:	5,120	5,861	4,634







Consolidated Fund Extra Receipts (CFERs) Analysis

£'000

In addition to accruing resources the following income and receipts relate to this Department and are payable to the Consolidated Fund (*cash receipts being shown in italics*):

	2017-18 Provision		2016-17 Provision		2015-16 Outturn	
	Income	Receipts	Income	Receipts	Income	Receipts
Operating Income and Receipts Operating income not classified as						
accruing resources			_		112	139
Total:	-	-	-	-	112	139







Explanation of Accounting Officer Responsibilities

The Department of Finance has appointed the Permanent Head of the Department of Health, Mr Richard Pengelly as Accounting Officer for the Department of Health with responsibility for preparing this Estimate.

The responsibilities of an Accounting Officer, including responsibility for the propriety and regularity of the public finances for which an Accounting Officer is answerable, for keeping proper records and for safeguarding the Department of Health's assets, are set out in Managing Public Money Northern Ireland.

Notes to the Estimate: $\mathfrak{E}'000$

- 1. The provision sought for 2017-18 is 8.0% higher than the final net provision for 2016-17.
- 2. This Estimate includes grant-in-aid provision above £1million to the following:-

Northern Ireland Fire and Rescue Service - Firefighters Pension Schemes

R	<u>tR</u>	A:	

Health and Social Care Trusts	4,251,257
Business Services Organisation	37,966
Northern Ireland Guardian Ad Litem Agency	4,156
Northern Ireland Medical and Dental Training Agency	18,500
Northern Ireland Practice and Education Council for Nursing and Midwifery	1,196
Northern Ireland Social Care Council	2,677
Patient and Client Council	1,640
Regulation and Quality Improvement Authority	7,105
Food Safety Promotion Board	1,792
RfR B:	
Northern Ireland Fire and Rescue Service	90,853





6,565



Main Estimate 2017-18

Department of Health
- Health and Social Care
Pension Scheme





• 10973 NI Main Estimate 2017-18 v1_3.indb 160

160



DEPARTMENT OF HEALTH - HEALTH AND SOCIAL CARE PENSION SCHEME

Introduction

1. This Estimate provides for expenditure by the Department of Health on the Health and Social Care Pension Scheme.

DoH-HSCP





Part I

RfR A: Providing a pension scheme for persons employed in health and social care.

Net Resource Requirement

1,141,550,000

Net Cash Requirement

Amounts required in the year ending 31 March 2018 for use by the Department of Health on:

RfR A: Providing a pension scheme for persons employed in health and social care:

pension scheme benefits to or in respect of persons engaged in health and social care or other approved employment and associated non-cash items.

The **Department of Health** will account for this Estimate.

£ Net **Total**

RfR A:

Net Resource Requirement

1,141,550,000

Net Cash Requirement



16/10/2017 16:47



Part II: Subhead Detail and Resource to Cash Reconciliation

	2017-18								2016-17	2015-16
	Resources					Сар	ital	Provision	Outturn	
	1	2	3	4	5	6	7	8	9	10
								Non- operating		
	4.1	Other	0 1	Gross	Accruing	NT 475 4 1	0 4 1	Accruing	Net Total	Net Total
	Admin	Current	Grants	Total	Resources	Net Total	Capital	Resources	Resources	Resources
RfR A:	RfR A: Providing a pension scheme for persons employed in health and social care.									
	-	1,607,500	-	1,607,500	465,950	1,141,550	-	-	833,655	894,972
Departme	ental Expend	iture in DE	L:							
A-1:	Health and	Social Care	Pension Sc	heme						
	-	1,607,500	-	1,607,500	465,950	1,141,550	-	-	833,655	894,972
Total:	-	1,607,500	-	1,607,500	465,950	1,141,550	-	-	833,655	894,972

Resource to Cash Reconciliation			£'000
	2017-18 Provision	2016-17 Provision	2015-16 Outturn
Net Resource Requirement	1,141,550	833,655	894,972
Accruals to Cash Adjustments			
New provisions and adjustments to previous provisions	-1,607,500	-1,289,700	-1,341,801
Movement in working capital	-6,745	25,182	16,158
Use of provisions	426,401	411,980	386,279
Excess cash to be surrendered to the Consolidated Fund	46,294	18,883	44,392
Total Accruals to Cash Adjustments	-1,141,550	-833,655	-894,972
Net Cash Requirement	-	-	-







Part III: Extra Receipts Payable to the Consolidated Fund

£'000

In addition to accruing resources, the following income and receipts relate to the Health and Social Care Pension Scheme and are payable to the Consolidated Fund (cash receipts being shown in italics):

	2017-18 Provision		2016-17 Provision		2015-16 Outturn	
	Income	Receipts	Income	Receipts	Income	Receipts
Operating income and receipts - excess accruing resources	-	-	-	-	-	2,979
Excess cash to be surrendered to the Consolidated Fund	-	46,294	-	18,883	-	44,392
Total:	-	46,294	-	18,883	-	47,371







Supporting Statements, Tables and Notes



166



Statement of Comprehensive Net Expenditure

	2017-18 Provision	2016-17 Provision	2015-16 Outturn
Income			
Contributions receivable	459,240	447,335	440,907
Transfers in	6,700	8,700	6,517
Other income	10	10	13
Total Income	465,950	456,045	447,437
Expenditure			
Increase in scheme liabilities	956,600	678,300	711,801
Interest on scheme liabilities	650,900	611,400	630,000
Other expenditure			608
Total Expenditure	1,607,500	1,289,700	1,342,409
Net Operating Cost	1,141,550	833,655	894,972
Net Resource Requirement	1,141,550	833,655	894,972
Resource Budget	1,141,550	833,655	894,972









Reconciliation of Resource Expenditure between Estimates, Accounts and Budgets

	2017-18 Provision	2016-17 Provision	2015-16 Outturn
Net Resource Requirement (Estimates)	1,141,550	833,655	894,972
Net Operating Cost (Accounts)	1,141,550	833,655	894,972
Resource Budget	1,141,550	833,655	894,972
Of which:			
Departmental Expenditure Limit (DEL)	-	-	-
Annually Managed Expenditure (AME)	1,141,550	833,655	894,972







Accruing Resources Analysis

	2017-18 Provision		2016-17 Provision		2015-16 Outturn	
	Operating Accruing Resources	Non- operating Accruing Resources	Operating Accruing Resources	Non- operating Accruing Resources	Operating Accruing Resources	Non- operating Accruing Resources
RfR A:						
Contributions receivable	459,240	-	447,335	-	440,907	-
Transfers in	6,700	-	8,700	-	6,517	-
Other income	10	-	10	-	13	-
Total for RfR A:	*465,950	-	456,045	-	447,437	-

^{*} Amount that may be applied as operating accruing resources arising from employee and employer pension contributions; transfer values received; recovery of contribution equivalent premiums; refunds of pension scheme payments; related income and sundry receipts.







Consolidated Fund Extra Receipts (CFERs) Analysis

£'000

In addition to accruing resources, the following income and receipts relate to the Health and Social Care Pension Scheme and are payable to the Consolidated Fund (*cash receipts being shown in italics*):

	2017-18 Provision		2016-17 Provision		2015-16 Outturn	
	Income	Receipts	Income	Receipts	Income	Receipts
Operating Income and Receipts						
Excess accruing resources	-	-	-	-	-	2,979
Excess cash to be surrendered to the Consolidated Fund	-	46,294	_	18,883		44,392
Total:	-	46,294	-	18,883	-	47,371







Explanation of Accounting Officer Responsibilities

The Department of Finance has appointed the Permanent Head of the Department of Health, Mr Richard Pengelly, as Accounting Officer for the Health and Social Care Pension Scheme with responsibility for preparing this Estimate.

The responsibilities of an Accounting Officer, including responsibility for the propriety and regularity of the public finances for which an Accounting Officer is answerable, for keeping proper records and for safeguarding the Health and Social Care Pension Scheme's assets, are set out in Managing Public Money Northern Ireland.

Note to the Estimate:

1. The provision sought for 2017-18 is 36.9% higher than the final net provision for 2016-17.





172

①



Main Estimate 2017-18

Department for Infrastructure



174

DEPARTMENT FOR INFRASTRUCTURE

Introduction

- 1. In support of the Department for Infrastructure's aim of building for the future by shaping the region and promoting economic growth; developing our infrastructure in a sustainable way; and connecting people to opportunities and services.
- 2. Symbols are explained in the guide at the front of this volume.



Part I

RfR A: Building for the future by shaping the region and promoting economic growth; developing our infrastructure in a sustainable way; and connecting people to opportunities and services.

£

Net Resource Requirement

786,738,000

Net Cash Requirement

845,246,000

Amounts required in the year ending 31 March 2018 for use by the Department for Infrastructure on:

RfR A: Building for the future by shaping the region and promoting economic growth; developing our infrastructure in a sustainable way; and connecting people to opportunities and services:

design, construction and maintenance of roads, bridges, walking and cycling infrastructure, footpaths, street lighting and car parks; purchase of land, property, vehicles, ferries, plant, computer software, equipment and stores; public liability claims; costs associated with the decriminalisation of parking enforcement; costs associated with the enforcement of moving traffic offences; maintenance of designated watercourses and sea defences, construction of drainage and flood defence structures, protection of drainage function of all watercourses, implementation of European Union Floods Directive, enhancing community resilience to flooding, development of reservoir safety legislation and support for Drainage Council for Northern Ireland; road safety services; driver licensing, driver and vehicle testing, transport licensing and enforcement; issue of Commercial Bus Service Permits; operation and maintenance of the Strangford Ferry; support for and grants in respect of the Rathlin Island ferry service and works to Ballycastle and Rathlin Harbours; support for air and sea ports; support for transport services including grants in respect of rail and road passenger services including fare concessions, fuel duty rebate, transport for people with disabilities, rural transport, provision and maintenance of bus shelters, purchase of buses and rolling stock and capital works; sustainable transport, Active School Travel programme; Ultra Low Emission Vehicle strategies; energy matters; planning services, support for regional planning, transport planning and visioning; the management and disposal of legacy sites; payments under European Union Programmes; grants in respect of certain inland waterways; grant-in-aid to Waterways Ireland; payment of income subsidies; equity injections, grants and net lending to Northern Ireland Water Limited, the Shareholder and water, flooding, drainage and reservoirs policy functions; repayment of loans; consultants' and other fees; administration costs; severance payments; related services including services to other departments; and associated non-cash items.

The **Department for Infrastructure** will account for this Estimate.

£ Net Total

RfR A:

Net Resource Requirement 786,738,000

Net Cash Requirement 845,246,000









Part II: Subhead Detail and Resource to Cash Reconciliation

				2017-18						
			Resources				Сар	oital	2016-17 Provision	2015-16 Outturn
	1	2	3	4	5	6	7	8	9	10
	Admin	Other Current	Grants		Accruing Resources	Net Total	Capital	Non- operating Accruing Resources	Net Total Resources	Net Total Resources
RfR A:	: Building for the future by shaping the region and promoting economic growth; developing our infrastructure in a sustainable way; and connecting people to opportunities and services.									
	95,828	708,428	112,783	917,039	130,301	786,738	242,848	2,640	784,182	781,212
Departme	ental Expend	iture in DE	EL:							
A-1:	Roads									
	58,554	143,053	-	201,607	25,097	176,510	134,331	250	183,780	222,646
A-2:	Rivers									
	-	14,886	270	15,156	230	14,926	8,050	-	16,159	19,677
A-3:	Road Safety									
	5,176	3,794	100	9,070	2,338	6,732	200	-	8,929	8,187
A-4:	Driver and		•							
	713	2,983	2,710	6,406	3,224	3,182	4,780	2,390	4,049	6,938
A-5:	Ferry Servi									
	-	732	2,208	2,940	1,105	1,835	60	-	1,223	401
A-6:	Railway Ser		60.025	02.444	2.050	01 00 4			100.260	62.462
A 7	- D4D	32,609	60,835	93,444	2,050	91,394	-	-	100,369	63,462
A-7:	Road Passes			F < F 0.4	215	.	0.50		40.501	54105
4.0	4,890	31,488	20,206	56,584	215	56,369	8,569	-	43,521	54,125
A-8:	Water Polic	y and Othe	r Services	1 525		1 525			1 122	1,228
A-9:	Inland Wat		-	1,535	-	1,535	-	-	1,133	1,220
A-9.	217	561	15	793	_	793	_	_	675	3,019
A-10:	Planning as		10	,,,,		,,,,			0,3	5,019
	2,021	5,559	90	7,670	200	7,470	150	-	5,765	9,775
A-11:	Reinvestme			ŕ						
	-	666	-	666	177	489	208	-	492	-1,482
A-12	EU Interreg									
	-	-	21,299	21,299	23,104	-1,805	2,000	-	_	4,161
A-13	Central Po	licy and Ot	her Service	S						
	4,304	267	-	4,571	4	4,567	-	-	5,403	4,212



₽	

	2017-18								2016-17	2015-16
			Resources				Cap	ital	Provision	Outturn
	1	2	3	4	5	6	7	8	9	10
	Admin	Other Current	Grants	Gross Total	Accruing Resources	Net Total	Capital	Non- operating Accruing Resources	Net Total Resources	Net Total Resources
Annually Managed Expenditure (AME):										
A-14:	Depreciatio	n and Impa	airment Cos	sts						
	2,687	168,769	-	171,456	-	171,456	-	-	168,348	149,617
A-15:	Provisions									
	300	7,064	-	7,364	-	7,364	20,500	-	6,700	6,853
Non-Bud	lget:									
A-16:	Northern II	eland Wate	er Limited †							
	-	295,937	-	295,937	72,557	223,380	64,000	-	215,138	212,071
A-17:	Waterways	Ireland								
	-	-	5,050	5,050	-	5,050	-	-	3,550	3,423
A-18:	Notional Cl	narges								
	15,491	-	-	15,491	-	15,491	-	-	18,948	12,899
Total:	95,828	708,428	112,783	917,039	130,301	786,738	242,848	2,640	784,182	781,212





Resource to Cash Reconciliation			£'000
	2017-18 Provision	2016-17 Provision	2015-16 Outturn
Net Resource Requirement	786,738	784,182	781,212
Capital Items			
Capital	242,848	232,050	194,491
Non-operating accruing resources	-2,640		-46,974
Net Capital	240,208	232,050	147,517
Accruals to Cash Adjustments			
Depreciation, impairments and revaluations	-208,391	-209,914	-165,179
New provisions and adjustments to previous provisions (Capital)	-20,500	-21,000	-102
New provisions and adjustments to previous provisions (Revenue)	-7,364	-6,700	-6,853
Notional charges	-15,491	-18,948	-12,899
Movement in working capital	39,507	22,584	6,574
Use of provisions	30,539	1,444	14,442
Total Accruals to Cash Adjustments	-181,700	-232,534	-164,017
Net Cash Requirement	845,246	783,698	764,712





Part III: Extra Receipts Payable to the Consolidated Fund

£'000

In addition to accruing resources, the following income and receipts relate to this Department and are payable to the Consolidated Fund (*cash receipts being shown in italics*):

	2017-18 Provision		2016-17 Provision		2015-16 Outturn	
	Income	Receipts	Income	Receipts	Income	Receipts
Operating income and receipts not classified as accruing resources	-	-	-	-	-578	-578
Non-operating income and receipts not classified as accruing resources	-	_	-	_	-767	-767
Total:	_	_	-		-1,345	-1,345







Supporting Statements, Tables and Notes





182





Statement of Comprehensive Net Expenditure

	2017-18 Provision	2016-17 Provision	2015-16 Outturn
Net Administration Costs			
Request for Resources A	94,042	98,310	106,545
Total Net Administration Costs	94,042	98,310	106,545
Net Programme Costs			
Request for Resources A	693,465	687,372	673,344
Total Net Programme Costs	693,465	687,372	673,344
Net Operating Cost	787,507	785,682	779,889
Net Resource Requirement	786,738	784,182	781,212
Resource Budget	691,270	682,315	646,709





(

Reconciliation of Resource Expenditure between Estimates, Accounts and Budgets

£'000

	2017-18 Provision	2016-17 Provision	2015-16 Outturn
Net Resource Requirement (Estimates)	786,738	784,182	781,212
Adjustments to include:			
Consolidated Fund Extra Receipts (CFERs) in the SoCNE	-	-	-1,345
Non-voted expenditure in the SoCNE	769	1,500	-
Net Operating Cost (Accounts)	787,507	785,682	779,867
Adjustments to remove:			
Voted resource expenditure outside the budget	-243,921	-237,636	-228,393
Capital grants	-67,402	-69,847	-84,071
Consolidated Fund Extra Receipts (CFERs) outside the budget	-	-	745
Adjustments to include:			
Full resource consumption of Northern Ireland Water Limited & Waterways Ireland	215,855	205,616	178,539
Other adjustments - Trust Ports Loan	-769	-1,500	22
Resource Budget	691,270	682,315	646,709
Of which:			
Departmental Expenditure Limit (DEL)	486,521	483,580	500,090
Annually Managed Expenditure (AME)	204,749	198,735	146,619

184

341,966

-4,085



Reconciliation of Capital Expenditure between Estimates and Budgets £'000 2017-18 2016-17 2015-16 Provision Outturn Provision 147,517 **Net Capital (Estimates)** 240,208 232,050 Adjustments to remove: Voted non-budget capital -64,000 -45,000 -36,000 Trust Ports Loan -769 1,500 3,036 Adjustments to include: Capital grants 67,402 69,847 84,071 Capital expenditure of Northern Ireland Water Limited 170,800 146,700 140,002 & Waterways Ireland Consolidated Fund Extra Receipts (CFERs) -745 Capital Budget 337,881 413,641 405,097 Of which:

414,338

-697

384,097

21,000



Departmental Expenditure Limit (DEL)

Annually Managed Expenditure (AME)



•

Accruing Resources Analysis

	2017-18 Provision		2016-17 Provision		2015-16 Outturn	
	Operating Accruing Resources	Non- operating Accruing Resources	Operating Accruing Resources	Non- operating Accruing Resources	Operating Accruing Resources	Non- operating Accruing Resources
RfR A:						
Roads	25,097	250	16,354	-	17,946	46,967
Rivers	230	-	210	-	439	-
Road Safety Services	2,338	-	3,091	-	3,012	-
Driver and Vehicle Agency	3,224	2,390	759	-	920	-
Ferry services, air and sea ports	1,105	-	511	-	1,000	-
Railway services	2,050	-	-	-	5,203	-
Road passenger services	215	-	-	-	1,587	-
Planning and Policy	200	-	200	-	414	-
Reinvestment & Reform	177	-	-	-	160	-
EU Interreg	23,104	-	-	-	7,263	-
Central Policy and other services	4	-	55	-	47	7
Northern Ireland Water Limited	72,557	-	70,262	-	71,251	-
Total for RfR A:	*130,301	**2,640	91,442	-	109,242	46,974

- * Amount that may be applied as operating accruing resources arising from receipts for car parking charges, Decriminalised Parking Enforcement; enforcement of moving traffic offences; various goods and services provided by Rivers Agency; leases held by Rivers Agency; dividend and loan interest on the investment in the trading fund function of DVA and other services provided; issue of Commercial Bus Roads Transport Service Permits; sponsorship for road safety publicity and from the sale of rights to use publicity campaigns; ferry charges for carriage of passengers and vehicles; street works inspection fees; fees charged to the construction industry and other bodies for laboratory services; charges and deposits retained for works carried out by, or at the request of, individuals or other bodies; private street inspections; developers' contributions; sale of assets; contributions in respect of Plugged in Places project; contributions in respect of the Active School Travel Programme; charges in respect of the use of waterways; planning applications and appeals, property certifications, compensation; tourism and events held in Crumlin Road Gaol; services provided by the Department's Graphics Unit; the recoupment of salaries and associated costs for seconded staff; dividend and loan interest from Northern Ireland Water; European Union (EU) income and other miscellaneous receipts.
- ** Amount that may be applied as non-operating accruing resources arising from receipts of sale of surplus TNI land and land transfer from DoF to DVA for the purposes of the DVA Transformation Project.



Analysis of Notional Charges in Non-Budget

£'000

			20	017-18					2016-17	2015-16
		Re	sources				Ca	pital	Provision	Outturn
	1	2	3	4	5	6	7	Non-	9	10
	Admin	Other Current	Grants	Gross Total	Accruing Resources	Net Total	Capital	operating Accruing Resources	Net Total Resources	Net Total Resources
RfR A:										
Roads										
	9,903	-	-	9,903	-	9,903	-	-	11,840	8,071
Rivers										
	1,223	-	-	1,223		1,223	-	-	1,626	1,246
Road Safety Se	rvices									
	329	-	-	329	-	329	-	-	438	335
Road Passenge	r Services									
	3,131	-	-	3,131	-	3,131	-	-	3,898	2,386
Planning and I	Policy									
	658	-	-	658	-	658	-	-	875	653
Water Policy as	nd Other se	rvices								
	247	-	-	247	-	247	-	-	271	208
Total RfR A:	15,491	-	-	15,491	_	15,491	-	-	18,948	12,899
Total Notional	l Charges:									
	15 401			15 401		15 401			10.040	12 000

15,491 - - 15,491 - - 18,948 12,899







Detail

	2017-18 Provision	2016-17 Provision	2015-16 Outturn
RfR A:			
Accommodation	7,950	5,441	4,471
Land Valuation	940	562	668
Audit	123	211	204
Departmental Solicitors Office	205	221	225
Enterprise Shared Services Centre	3,683	4,935	4,316
Account NI	2,100	3,153	2,847
Centre for Applied Learning	12	59	11
Records NI	375	518	1
Miscellaneous	103	3,848	156
Total RfR A:	15,491	18,948	12,899
Total Notional Charges:	15,491	18,948	12,899










Consolidated Fund Extra Receipts (CFERs) analysis

£'000

In addition to accruing resources the following income and receipts relate to this Department and are payable to the Consolidated Fund (*cash receipts being shown in italics*):

	2017-18 Provision		2016-17 Provision		2015-16 Outturn	
	Income	Receipts	Income	Receipts	Income	Receipts
Operating Income and Receipts						
Roads	-	-	-	-	-181	-181
Core	-	-	-	-	-389	-389
Crumlin Road Gaol	-	-	-	-	-8	-8
Non-operating Income and Receipts						
Roads	-	-	-	-	-219	-219
Core	-	-	-	-	-526	-526
NI Water					-22	-22
Total:		_	_	-	-1,345	-1,345







Explanation of Accounting Officer Responsibilities

The Department of Finance has appointed the Permanent Head of the Department for Infrastructure, Mr Peter May, as Accounting Officer for the Department with responsibility for preparing this Estimate.

The responsibilities of an Accounting Officer, including responsibility for the propriety and regularity of the public finances for which an Accounting Officer is answerable, for keeping proper records and for safeguarding the Department's assets, are set out in Managing Public Money Northern Ireland.

Notes to the Estimate: £'000

- 1. The provision sought for 2017-18 is 0.33% higher than the final net provision for 2016-17.
- 2. This Estimate includes grant-in-aid provision above £1million to the following:

Northern Ireland Water Limited Waterways Ireland

3. RFR A contains provision sought under the sole authority of Part I of the Estimate and of the confirming Budget Act as follows:

Northern Ireland Plugged in Places ■

15

223,380

5,050







Main Estimate 2017-18

Department of Justice





192



DEPARTMENT OF JUSTICE

Introduction

- 1. The aims of the Department of Justice are to support, develop and administer an efficient, effective and responsive justice system; to uphold and sustain the rule of law; to prevent crime; to maintain a secure and humane prison service and to reduce the risks of re-offending.
- 2. Symbols are explained in the guide at the front of this volume.





Δ





RfR A: To support, develop and administer an efficient, effective and responsive justice system; to uphold and sustain the rule of law; to prevent crime; to maintain a secure and humane prison service and reduce the risks of re-offending.

£.

Net Resource Requirement

1,362,968,000

Net Cash Requirement

1,268,995,000

Amounts required in the year ending 31 March 2018 for use by the Department of Justice on:

RfR A: To support, develop and administer an efficient, effective and responsive justice system; to uphold and sustain the rule of law; to prevent crime; to maintain a secure and humane prison service and reduce the risks of re-offending.

policy development and service improvement; Access to Justice services; forensic science services; crime and public protection services; civil and criminal justice including youth justice services; reducing offending; probation and after-care; state pathology; compensation schemes; Safer Communities including policing and police pensions; historical investigations and other legacy costs; implementation of the Stormont House Agreement and Fresh Start Agreement; search and rescue costs; payments in relation to proceeds of crime; security costs; expenditure arising from the Northern Ireland Act 2009; expenditure arising from the Justice Act (NI) 2011; the Police Ombudsman for Northern Ireland; the Northern Ireland Policing Board; Access Northern Ireland; the Northern Ireland Police Fund; Police Rehabilitation and Retraining Trust; RUC George Cross Foundation; Independent Assessor of PSNI Recruitment Vetting; prisons, the Parole Commissioners for Northern Ireland, the Independent Monitoring Boards and the Prisoner Ombudsman; the Northern Ireland Law Commission; the Northern Ireland Courts and Tribunals Service including the administration of Tribunals and other functions managed under Service Level Agreements; the Legal Services Agency Northern Ireland; Criminal Justice Inspection Northern Ireland; other grants; administration costs; settlement of equal pay claims, severance payments, pension scheme payments, related services and associated non-cash items.

The **Department of Justice** will account for this Estimate.

£ Net Total

RfR A:

Net Resource Requirement1,362,968,000Net Cash Requirement1,268,995,000



Part II: Subhead Detail and Resource to Cash Reconciliation

				2017-18					2016-17	2015-16
]	Resources				Cap	oital	Provision	Outturn
	1	2	3	4	5	6	7	8	9	10
	Admin	Other Current	Grants	Gross Total	Accruing Resources	Net Total	Capital	Non- operating Accruing Resources	Net Total Resources	Net Total Resources
RfR A:	RfR A: To support, develop and administer an efficient, effective and responsive justice system; to uphold and sustain the rule of law; to prevent crime; to maintain a secure and humane prison service and reduce the risks of re-offending.									
	51,807	433,370	927,840	1,413,017	50,049	1,362,968	32,174	1,700	1,446,871	1,254,361
Departme	ental Expend	iture in DE	L:							
A-1:	Forensic Sc	ience North	ern Ireland	d♥						
	-	13,636	-	13,636	10,237	3,399	320	-	2,069	2,803
A-2:	Access to Ju	istice								
	8,400	9,274	171	17,845	1,323	16,522	498	-	25,035	14,806
A-3:	Compensat	ion Service	S							
	-	2,487	-	2,487	100	2,387	10	-	15,647	2,349
A-4:	Safer Comn									
	9,322	18,410	6,000	33,732	1,628	32,104	1,175	-	33,544	27,941
A-5:	Northern II									
	12,636	104,785	1,824	119,245	3,591	115,654	25,552	1,700	106,910	111,448
A-6:	Youth Justic		•							
	-	16,575	-	16,575	30	16,545	120	-	17,046	17,722
A-7:	Northern II		ts and Trit			20.2	600		20.452	42.500
4.0	5,780	63,160	- NT (1 T	68,940	30,565	38,375	633	-	38,453	43,790
A-8:	Legal Servio	9,609	Northern 1 65	9,674	2,575	7,099	3,866		93,823	<i>E</i> 412
Annually	Managed Ex	-		9,074	2,373	7,099	3,800	-	93,623	5,413
A-9:	Northern I	•								
11).	-	20,266	-	20,266	_	20,266	_	_	13,909	4,899
A-10:	Youth Justic			20,200		20,200			10,505	1,077
	-	10,140	_	10,140	_	10,140	_	-	150	8,767
A-11:	Access to Ju			-, -						
	-	6,203	-	6,203	-	6,203	-	-	1,203	4,745
A-12:	Compensat		S							
	-	37,100	-	37,100	-	37,100	-	-	14,400	11,098



(

				2017-18					2016-17	2015-16
			Resources				Cap	ital	Provision	Outturn
	1	2	3	4	5	6	7	8	9	10
	Admin	Other Current	Grants		Accruing Resources	Net Total	Capital	Non- operating Accruing Resources	Net Total Resources	Net Total Resources
A-13:	Northern Ir	eland Cou	rts and Trib	ounals Serv	ice					
	-	10,505	-	10,505	-	10,505	-	-	545	815
A-14:	Legal Servic	ces Agency	Northern I	reland						
	-	111,200	-	111,200	-	111,200	-	-	102,000	98,304
A-15:	Forensic Sci	ience North	nern Irelan	d						
	-	20	-	20	-	20	-	-	20	-35
	Safer Comn	ıunities								
	-	-	-	-	-	-	-	-	_	14
Non-Bu	dget:									
A-16:	Police Servi	ce of North	ern Ireland	d♥						
	-	-	733,392	733,392	-	733,392	-	-	790,494	720,927
A-17:	Police Pensi	ion Scheme	s ♥							
	-	-	149,044	149,044	-	149,044	-	-	145,515	134,373
A-18:	Police Omb	udsman for	r Northern	Ireland ♥						
	-	-	9,002	9,002	-	9,002	-	-	8,557	8,645
A-19:	Northern Ir	eland Polic	ing Board	♥						
	-	-	5,930	5,930	-	5,930	-	-	6,177	5,312
A-20:	Probation B	Board for N	orthern Ire	land ♥						
	-	-	18,057	18,057	-	18,057	-	-	16,258	18,021
A-21:	Criminal Ju	stice Inspe	ction Nort	hern Irelan	d ♥					
	-	-	1,139	1,139	-	1,139	-	-	1,132	1,116
A-22:	RUC Georg	e Cross Fou	ındation ♥							
	-	-	131	131	-	131	-	-	133	439
A-23:	Northern Ir	eland Polic	e Fund ♥							
	-	-	1,463	1,463	-	1,463	-	-	1,485	1,481
A-24:	Police Reha	bilitation a	nd Retrain	ing Trust ♥						
	-	-	1,622	1,622	-	1,622	-	-	1,818	1,736
A-25:	Notional Ch	narges								
	15,669	-	-	15,669	-	15,669	-	-	10,548	7,432
Total:	51,807	433,370	927,840	1,413,017	50,049	1,362,968	32,174	1,700	1,446,871	1,254,361
	,00.	- ,- , -	,5 = 5	,, ,,	,	,,	, - , -	_,, 00	,,,	,,



Resource to Cash Reconciliation			£'000
	2017-18 Provision	2016-17 Provision	2015-16 Outturn
Net Resource Requirement	1,362,968	1,446,871	1,254,361
Capital Items			
Capital	32,174	30,769	18,387
Non-operating accruing resources	-1,700		-38
Net Capital	30,474	30,769	18,349
Accruals to Cash Adjustments			
Depreciation, impairments and revaluations	-41,739	-48,212	-23,432
New provisions and adjustments to previous provisions	-193,884	-127,677	-129,073
Notional charges	-15,965	-10,812	-7,753
Other non-cash items	-	-5	-2,183
Movement in working capital	25,000	25,000	-9,174
Use of provisions	102,141	45	117,907
Total Accruals to Cash Adjustments	-124,447	-161,661	-53,708
Net Cash Requirement	1,268,995	1,315,979	1,219,002





Part III: Extra Receipts Payable to the Consolidated Fund

£'000

In addition to accruing resources, the following income and receipts relate to this Department and are payable to the Consolidated Fund (cash receipts being shown in italics):

	2017-18 Provision		2016-17 Provision		2015-16 Outturn	
	Income	Receipts	Income	Receipts	Income	Receipts
Operating income and receipts not classified as accruing resources	-	-	-	-	120	126
Operating income and receipts - excess accruing resources	-	-	-	-	16	16
Amounts collected on behalf of the Consolidated Fund	8,000	8,000	8,000	8,000	5,398	5,398
Asset Recovery Incentivisation Scheme	3,000	3,000	_		1,677	1,677
Total:	11,000	11,000	8,000	8,000	7,211	7,217







198



Supporting Statements, Tables and Notes









Statement of Comprehensive Net Expenditure

	2017-18 Provision	2016-17 Provision	2015-16 Outturn
Net Administration Costs			
Request for Resources A	50,827	59,347	47,777
Total Net Administration Costs	50,827	59,347	47,777
Net Programme Costs			
Request for Resources A	1,312,141	1,387,524	1,206,584
Consolidated Fund Extra Receipts in the SoCNE	-	-	-16
Consolidated Fund Standing Services	7,854	8,229	8,310
Total Net Programme Costs	1,319,995	1,395,753	1,214,878
Net Operating Cost	1,370,822	1,455,100	1,262,655
Net Resource Requirement	1,362,968	1,446,871	1,254,361
Resource Budget	1,507,905	1,623,966	1,429,156





€

Reconciliation of Resource Expenditure between Estimates, Accounts and Budgets

	2017-18 Provision	2016-17 Provision	2015-16 Outturn
Net Resource Requirement (Estimates)	1,362,968	1,446,871	1,254,361
Adjustments to include:			
Consolidated Fund Extra Receipts (CFERs) in the SoCNE	-	-	-16
Consolidated Fund Standing Services	7,854	8,229	8,310
Net Operating Cost (Accounts)	1,370,822	1,455,100	1,262,655
Adjustments to remove:			
Voted resource expenditure outside the budget	-919,780	-971,569	-892,050
Notional charges	-15,669	-10,548	-7,432
Capital grants	-	-	-2,091
Research and Development (R&D) expenditure	-243	-	-
Other Consolidated Fund Extra Receipts (CFERs) within the budget	-3,000	-	-1,678
Adjustments to include:			
Full resource consumption of NDPBs or other bodies	1,075,775	1,150,983	1,069,752
Resource Budget	1,507,905	1,623,966	1,429,156
Of which:			
Departmental Expenditure Limit (DEL)	1,116,319	1,134,683	1,118,376
Annually Managed Expenditure (AME)	391,586	489,283	310,780



Reconciliation of Capital Expenditure between Estimates and Budgets

	2017-18 Provision	2016-17 Provision	2015-16 Outturn
Net Capital (Estimates)	30,474	30,769	18,248
Adjustments to include:			
Research and Development (R&D) expenditure	243	-	-
Capital expenditure of NDPBs or other bodies	20,499	27,258	58,450
Capital Budget	51,216	58,027	76,698
Of which:			
Departmental Expenditure Limit (DEL)	51,216	58,027	44,166
Annually Managed Expenditure (AME)	-	-	32,532





Accruing Resources Analysis

	2017-18 Provision			2016-17 Provision		5-16 urn
	Operating Accruing Resources	Non- operating Accruing Resources	Operating Accruing Resources	Non- operating Accruing Resources	Operating Accruing Resources	Non- operating Accruing Resources
RfR A:						
Forensic Science Northern Ireland	10,237	-	9,840	-	10,321	-
Access to Justice Directorate	1,323	-	256	-	392	-
Compensation Services	100	-	100	-	66	-
Safer Communities Directorate	1,628	-	2,787	-	3,733	-
Northern Ireland Prison Service	3,591	1,700	2,825	-	2,551	-
Youth Justice Agency	30	-	41	-	77	-
Northern Ireland Courts and Tribunals Service	30,565	-	25,710	-	26,208	-
Legal Services Agency	2,575	-	3,000	-	2,915	-
Total for RfR A:	*50,049	**1,700	44,559	-	46,263	

- Amount that may be applied as operating accruing resources arising from the use of video link and conferencing facilities; pension contributions and superannuation liability charges; work done for other departments and NDPB's; recoupment of salaries and associated costs for seconded staff; recovery of costs from staff; freedom of information and data protection act receipts; recovery of compensation paid; recoupment of grant funding; recovery of costs associated with providing forensic science services; receipts in connection with the Justice Act (NI) 2011; other Access to Justice receipts; Safer Communities receipts; fireworks and explosives licensing and inspection; proceeds of prison goods and services; prisoner productions; staff accommodation; European Union (EU) income; contributions to community programmes and initiatives; student placement; Youth Justice and Prison Service tuck shop sales; criminal history checks; fees and costs recovered or received for the use of the Department of Justice estate; court and tribunal fees; proceeds of crime; fines and fixed penalty notices; recoveries of legal aid monies; administration fees in respect of funds in court; monies recovered in respect of third party claims; recoveries from the National Insurance Fund for the costs of Office of the Social Security and Child Support Commissioner; other fees; related income and sundry receipts.
- Amount that may be applied as non-operating accruing resources arising from the sale or transfer of land and buildings; disposal of property, plant and equipment; related income and sundry receipts.







Analysis of Notional Charges in Non-Budget

			2	017-18					2016-17	2015-16
	Resources								Provision	Outturn
	1	2	3	4	5	6	7	8	9	10
	Admin	Other Current	Grants	Gross Total	Accruing Resources	Net Total	Capital	Non- operating Accruing Resources	Net Total Resources	Net Total Resources
RfR A:										
Forensic Science	e Northern	Ireland								
	66	-	-	66	-	66	-	-	66	40
Access to Justic	e									
	4,040	-	-	4,040	-	4,040	-	-	2,438	2,117
Compensation	Services									
	45	-	-	45	-	45	-	-	45	-
Safer Commun	ities									
	3,540	-	-	3,540	-	3,540	-	-	1,938	1,691
Northern Irelan	nd Prison So	ervice								
	4,463	-	-	4,463	-	4,463	-	-	3,127	2,041
Youth Justice A	gency ♥									
	707	-	-	707	-	707	-	-	707	502
Northern Irelan	nd Courts a	nd Tribuna	ıls Service							
	2,343	-	-	2,343	-	2,343	-	-	1,762	629
Legal Services A	Agency Nor	thern Irela	nd							
	465	-	-	465	_	465	-	-	465	412
Total RfR A:	15,669	-	-	15,669	_	15,669	-	-	10,548	7,432
Total Notional	Charges:									
	15,669	-	-	15,669	-	15,669	-	-	10,548	7,432





•

Detail

	2017-18 Provision	2016-17 Provision	2015-16 Outturn
RfR A:			
Accommodation	2,429	1,380	1,360
Shared services	12,552	7,873	5,386
Other	688	1,295	686
Total RfR A:	15,669	10,548	7,432
Total Notional Charges:	15,669	10,548	7,432





206

Consolidated Fund Extra Receipts (CFERs) Analysis

£'000

In addition to accruing resources the following income and receipts relate to this Department and are payable to the Consolidated Fund (*cash receipts being shown in italics*):

	2017-18 Provision		2016-17 Provision		2015-16 Outturn	
	Income	Receipts	Income	Receipts	Income	Receipts
Operating Income and Receipts						
Fines and miscellaneous	8,000	8,000	8,000	8,000	5,398	5,398
Asset Recovery Incentivisation Scheme	3,000	3,000	-	-	1,677	1,677
Excess operating income	-	-	-	-	16	16
Operating income and receipts not classified as accruing resources	-	-	-	-	120	126
Total:	11,000	11,000	8,000	8,000	7,211	7,217





Explanation of Accounting Officer Responsibilities

The Department of Finance has appointed the Permanent Head of the Department of Justice, Mr Nick Perry, as Accounting Officer for the Department with responsibility for preparing this Estimate.

The responsibilities of an Accounting Officer, including responsibility for the propriety and regularity of the public finances for which an Accounting Officer is answerable, for keeping proper records and for safeguarding the Department's assets, are set out in Managing Public Money Northern Ireland.

Notes to the Estimate: £'000

- 1. The provision sought for 2017-18 is 5.8% lower than the final net provision for 2016-17.
- 2. This Estimate includes grant-in-aid provision above £1million to the following:

Police Service of Northern Ireland	733,392
Police Pension Schemes	149,044
Police Ombudsman for Northern Ireland	9,002
Northern Ireland Policing Board	5,930
Probation Board for Northern Ireland	18,057
Criminal Justice Inspection Northern Ireland	1,139
Northern Ireland Police Fund	1,463
Police Rehabilitation and Retraining Trust	1,622







Main Estimate 2017-18

Department of Justice -Northern Ireland Judicial Pension Scheme







DEPARTMENT OF JUSTICE - NORTHERN IRELAND JUDICIAL PENSION SCHEME

Introduction

1. This Estimate provides for expenditure by the Department of Justice to cover changes in the value of liabilities and interest on liabilities of the Northern Ireland Judicial Pension Scheme.







Part I

RfR A: Providing a pension scheme for persons covered by the Northern Ireland Judicial Pension Scheme.

£

Net Resource Requirement

500,000

Net Cash Requirement

350,000

Amounts required in the year ending 31 March 2018 for use by the Department of Justice on:

RfR A: Providing a pension scheme for persons covered by the Northern Ireland Judicial Pension Scheme.

pension scheme benefits to or in respect of persons covered by the Northern Ireland Judicial Pension Scheme and associated non-cash items.

The **Department of Justice** will account for this Estimate.

Net Total

RfR A:

Net Resource Requirement

500,000

Net Cash Requirement

350,000







Part II: Subhead Detail and Resource to Cash Reconciliation

£'000

2017-18									2016-17	2015-16
		R	esources				Сар	ital	Provision	Outturn
	1	2	3	4	5	6	7	8	9	10
								Non- operating		
		Other	0 1	Gross	Accruing	N. 475 4 1	0 4 1	Accruing	Net Total	Net Total
	Admin	Current	Grants	Total	Resources	Net Total	Capital	Resources	Resources	Resources
RfR A:		a pension so reland Judi	-		•	e				
	-	1,200	-	1,200	700	500	-	-	200	-27
Annual	ly Managed Exp	penditure (A	AME):							
A-1:	Northern Irela	nd Judicial l	Pension Sch	eme						
	-	1,200	-	1,200	700	500	-	-	200	-27
Total:	-	1,200	-	1,200	700	500	-	-	200	-27

Resource to Cash Reconciliation			£'000
	2017-18 Provision	2016-17 Provision	2015-16 Outturn
Net Resource Requirement	500	200	-27
Accruals to Cash Adjustments			
New provisions and adjustments to previous provisions	-1,200	-606	-322
Use of provisions	1,050	-	-
Excess cash to be surrendered to the Consolidated Fund	-	406	349
Total Accruals to Cash Adjustments	-150	-200	27
Net Cash Requirement	350	-	-







Part III: Extra Receipts Payable to the Consolidated Fund

£'000

In addition to accruing resources, the following income and receipts relate to the Northern Ireland Judicial Pension Scheme and are payable to the Consolidated Fund (*cash receipts being shown in italics*):

	2017-18 Provision		2016-17 Provision		2015-16 Outturn	
	Income	Receipts	Income	Receipts	Income	Receipts
Excess cash to be surrendered to the Consolidated Fund				406	349	319
Total:	_			406	349	319











Supporting Statements, Tables and Notes







Statement of Comprehensive Net Expenditure

£'000

	2017-18 Provision	2016-17 Provision	2015-16 Outturn
Income			
Contributions receivable	700	406	349
Total Income	700	406	349
Expenditure			
Increase in scheme liabilities	1,140	592	316
Interest on scheme liabilities	60	14	6
Total Expenditure	1,200	606	322
Net Operating Cost	500	200	-27
Net Resource Requirement	500	200	-27
Resource Budget	500	200	-27







Reconciliation of Resource Expenditure between Estimates, Accounts and Budgets

£'000

	2017-18 Provision	2016-17 Provision	2015-16 Outturn
Net Resource Requirement (Estimates)	500	200	-27
Net Operating Cost (Accounts)	500	200	-27
Resource Budget	500	200	-27
Of which:			
Departmental Expenditure Limit (DEL)	-	-	-
Annually Managed Expenditure (AME)	500	200	-27







Accruing Resources Analysis

£'000

	2017-18 Provision		2016-17 Provision		2015-16 Outturn	
	Operating Accruing Resources	Non- operating Accruing Resources	Operating Accruing Resources	Non- operating Accruing Resources	Operating Accruing Resources	Non- operating Accruing Resources
RfR A:						
Pension contributions receivable	700	-	406	-	349	-
Total for RfR A:	*700	-	406	-	349	_

^{*} Amount that may be applied as operating accruing resources arising from employee and employer pension contributions; transfer values received; recovery of contribution equivalent premiums; refunds of pension scheme payments; related income and sundry receipts.







Consolidated Fund Extra Receipts (CFERs) Analysis

£'000

In addition to accruing resources the following income and receipts relate to the Northern Ireland Judicial Pension Scheme and are payable to the Consolidated Fund (*cash receipts being shown in italics*):

	2017-18 Provision		2016-17 Provision		2015-16 Outturn	
	Income	Receipts	Income	Receipts	Income	Receipts
Operating Income and Receipts						
Excess cash to be surrendered to the Consolidated Fund		<u>-</u>		406	349	319
Total:	-	-	-	406	349	319







Explanation of Accounting Officer Responsibilities

The Department of Finance has appointed the Permanent Head of the Department of Justice, Mr Nick Perry, as Accounting Officer for the Department with responsibility for preparing this Estimate.

The responsibilities of an Accounting Officer, including responsibility for the propriety and regularity of the public finances for which an Accounting Officer is answerable, for keeping proper records and for safeguarding the Department's assets, are set out in Managing Public Money Northern Ireland.

Note to the Estimate:

1. The provision sought for 2017-18 is 150% higher than the final net provision for 2016-17.





222

•

①



Main Estimate 2017-18

The Executive Office



•

224

①



THE EXECUTIVE OFFICE

Introduction

- 1. This Estimate provides for expenditure for The Executive Office to drive investment and sustainable development; to make people's lives better through support for equality, human rights and community relations; and for the effective operation of the institutions of Government.
- 2. Symbols are explained in the guide at the front of this volume.







Net Cash Requirement

Part I

RfR A: Driving investment and sustainable development; making people's lives better through support for equality, human rights and community relations; and the effective operation of the institutions of Government.

£.

Net Resource Requirement 199,013,000

196,012,000

Amounts required in the year ending 31 March 2018 for use by The Executive Office on:

RfR A: Driving investment and sustainable development; making people's lives better through support for equality, human rights and community relations; and the effective operation of the institutions of Government:

support for the Executive; the North-South Ministerial Council; the British-Irish Council; civil contingencies; the Reinvestment and Reform Initiative; delivery of a Programme for Government, including strategic delivery of NICS of the Future; promotion of human rights, equality of opportunity and social inclusion and the alleviation of disadvantage including in situations of severe stress, crisis or emergency; actions associated with the preparation and implementation of the Historical Institutional Abuse Inquiry Report and Findings; the actions and commitments contained in the Executive's Good Relations Strategy Together: Building a United Community including the Racial Equality Strategy; the European Union Programme for Peace and Reconciliation; district council programmes; delivering social change including the associated Executive Funds; victims and survivors; implementation of the Stormont House Agreement and the Fresh Start Agreement; North West Development Fund; grant-in-aid to the Strategic Investment Board Limited, Ilex Urban Regeneration Company Limited, the Maze/Long Kesh Development Corporation, the Northern Ireland Judicial Appointments Commission, the Equality Commission for Northern Ireland, the Commission for Victims and Survivors for Northern Ireland, the Northern Ireland Community Relations Council, the Victims and Survivors Service Limited; expenses of the Attorney General for Northern Ireland and the Commissioner for Public Appointments for Northern Ireland; Public appointments including the appointment of the Commissioner for Children and Young People for Northern Ireland and the Commissioner for Older People for Northern Ireland; support for the Compact Civic Advisory Panel; the Commission on Flags, Identity, Culture and Tradition; administration and other services including the European Taskforce Working Group, supporting the region's interests in Europe; policy development in respect of EU future relations; International Relations for devolved issues; settlement of NICS equal pay claims; severance payments and associated non-cash items.

The Executive Office will account for this Estimate.

£ **Net Total**

RfR A:

Net Resource Requirement 199,013,000

Net Cash Requirement 196,012,000







Part II: Subhead Detail and Resource to Cash Reconciliation

£'000

				2017-18					2016-17	2015-16	
			Resources				Cap	ital	Provision	Outturn	
	1	2	3	4	5	6	7	8	9	10	
	Admin	Other Current	Grants	Gross Total	Accruing Resources	Net Total	Capital	Non- operating Accruing Resources	Net Total Resources	Net Total Resources	
RfR A:	Driving inv people's live and commu institutions	es better th inity relati	rough suppons; and th	port for eq	uality, hum	an rights					
	17,144	15,119	171,896	204,159	5,146	199,013	4,000	-	65,083	94,428	
Departm	ental Expend	iture in DE	L:								
A-1:	Executive S	upport and	Policy Dev	relopment							
	12,859	9,857	1,254	23,970	154	23,816	4,000	-	22,678	23,522	
A-2:	Community	y Relations									
	-	-	3,067	3,067	-	3,067	-	-	3,469	2,786	
A-3:	Delivering S	Social Char	nge								
	-	103	-	103	-	103	-	-	-	388	
A-4:	Shared Futu	ıre									
	-	624	5,332	5,956	-	5,956	-	-	-	4,515	
A-5:	Social Inves		d								
	-	670	24,467	25,137	-	25,137	-	-	-	5,957	
A-6:	North-Sout										
	43	859	1,000	1,902	-	1,902	-	-	965	975	
A-7:	Attorney G	eneral for N	lorthern Ir							1.01	
A 0	1,274	- C D	- 1 D	1,274	-	1,274	-	-	1,357	1,814	
A-8:	EU Progran					001				265	
A	- · Managad Ew	- 	5,873	5,873	4,992	881	-	-	-	265	
Annually A-9:	Managed Exp Strategic Sit		AIVIE):								
Λ-7.	strategic sit	3,000		3,000		3,000			2,000	1,222	
A-10:	Provisions	2,000	-	3,000	-	3,000	-	-	2,000	1,444	
11 10.	-	6	_	6	_	6	_	_	6	160	



1

Notional Charges

15,119

2,968

17,144

5

6

2016-17

Provision

1,000

2,968

65,083

2,391

2,800

94,428

8

Capital

2015-16

Outturn

10

2017-18

4

Resources

3

14

171,896

14

2,968

204,159

2,968

4,000

199,013

5,146

2

Main	Estim

	Admin	Other Current	Grants	Gross Total	Accruing Resources	Net Total	Capital	Non- operating Accruing Resources	Net Total Resources	Net Total Resources
Non-Bud	get:									
A-11:	Equality Co	ommission f	or Norther	n Ireland 🕈	•					
	-	-	5,109	5,109	-	5,109	-	-	6,088	5,762
A-12:	Commissio	n for Victin	ns and Surv	vivors for N	Jorthern Ire	land ♥				
	-	-	838	838	-	838	-	-	881	913
A-13:	Northern II	eland Judic	ial Appoint	ments Cor	nmission v					
	-	-	1,031	1,031	-	1,031	-	-	1,090	818
A-14:	Maze/Long	Kesh Devel	opment Co	rporation	~					
	-	-	1,278	1,278	-	1,278	-	-	1,215	1,527
A-15:	Victims and	d Survivors	Service Lin	nited ♥						
	-	-	13,220	13,220	-	13,220	-	-	13,220	13,500
A-16:	Strategic In	vestment Bo	oard Limite	ed ♥						
	-	-	106,674	106,674	-	106,674	-	-	5,220	22,116
A-17:	Northern In	eland Com	munity Rel	ations Cou	ncil ♥					
	-	-	2,739	2,739	-	2,739	-	-	2,926	2,997
A-18:	Ilex Urban	Regeneratio	n Company	y Limited 9	•					



A-19:

Total:



Resource to Cash Reconciliation			£'000
	2017-18 Provision	2016-17 Provision	2015-16 Outturn
Net Resource Requirement	199,013	65,083	94,428
Capital Items			
Capital	4,000	5,000	1,848
Non-operating accruing resources	-	-	-2,701
Net Capital	4,000	5,000	-853
Accruals to Cash Adjustments			
Depreciation, impairments and revaluations	-4,027	-3,145	-2,115
New provisions and adjustments to previous provisions	-6	-6	-160
Notional charges	-2,968	-2,968	-2,800
Movement in working capital	-	-	-9,048
Use of provisions	-	-	379
Total Accruals to Cash Adjustments	-7,001	-6,119	-13,744
Net Cash Requirement	196,012	63,964	79,831





Part III: Extra Receipts Payable to the Consolidated Fund

£'000

In addition to accruing resources, the following income and receipts relate to this Department and are payable to the Consolidated Fund (*cash receipts being shown in italics*):

	2017-18 Provision		2016-17 Provision		2015-16 Outturn	
	Income	Receipts	Income	Receipts	Income	Receipts
Operating income and receipts not classified as accruing resources	-	-	-	-	-3	3
Operating income and receipts - excess accruing resources	-	-	-	-	2	2
Total:	_		-	_	-1	5









Supporting Statements, Tables and Notes

①

16/10/2017 16:47



Statement of Comprehensive Net Expenditure

£'000

	2017-18 Provision	2016-17 Provision	2015-16 Outturn
Net Administration Costs			
Request for Resources A	16,990	13,591	16,934
Total Net Administration Costs	16,990	13,591	16,934
Net Programme Costs			
Request for Resources A	182,023	51,492	77,495
Total Net Programme Costs	182,023	51,492	77,495
Net Operating Cost	199,013	65,083	94,429
Net Resource Requirement	199,013	65,083	94,428
Resource Budget	80,450	61,395	77,903







Reconciliation of Resource Expenditure between Estimates, Accounts and Budgets

£'000

16/10/2017 16:47

	2017-18 Provision	2016-17 Provision	2015-16 Outturn
Net Resource Requirement (Estimates)	199,013	65,083	94,428
Adjustments to include:			
Consolidated Fund Extra Receipts (CFERs) in the SoCNE	-	-	1
Net Operating Cost (Accounts)	199,013	65,083	94,429
Adjustments to remove:			
Voted resource expenditure outside the budget	133,871	34,608	52,824
Capital grants	14,271	-	1,866
Adjustments to include:			
Full resource consumption of NDPBs or other bodies	29,579	30,920	38,164
Resource Budget	80,450	61,395	77,903
Of which:			
Departmental Expenditure Limit (DEL)	78,784	60,450	74,834
Annually Managed Expenditure (AME)	1,666	945	3,069



16/10/2017 16:47



Reconciliation of Capital Expenditure between Estimates and Budgets £'000 2017-18 2016-17 2015-16 Provision Provision Outturn **Net Capital (Estimates)** 4,000 5,000 -853 Adjustments to include: Capital expenditure of NDPBs or other bodies 102,088 6,000 15,040 Capital grants 14,271 1,866 Capital Budget 120,359 11,000 16,053 Of which: Departmental Expenditure Limit (DEL) 120,359 11,000 16,053 Annually Managed Expenditure (AME)







Accruing Resources Analysis

£'000

	2017-18 Provision		2016-17 Provision		2015-16 Outturn	
	Operating Accruing Resources	1	Operating Accruing Resources	Non- operating Accruing Resources	Operating Accruing Resources	Accruing
RfR A:						
Recovery of Secondee costs	154	-	113	-	189	-
Support for the government and other services	-	-	-	-	81	1
EU Income	4,992	-	-	-	794	-
Reinvestment and Reform Initiative	-	-	-	-	-	2,700
Total for RfR A:	*5,146	-	113	-	1,064	2,701

^{*} Amount that may be applied as accruing resources arising from fees for recovery of secondee costs and receipts from the European Union in relation to the EU Programme for Peace and Reconciliation.









Analysis of Notional Charges in Non-Budget

£'000

	2017-18								2016-17	2015-16
		Re	esources				Cap	pital	Provision	Outturn
	1	2	3	4	5	6	7	8	9	10
								Non		
								-		
		Other		Gross	Accruing			operating Accruing	Net Total	Net Total
	Admin	Current	Grants	Total	Resources	Net Total	Capital	Resources	Resources	Resources
RfR A:										
Executive Supp	port and Po	olicy Develo	pment							
	2,968	-	-	2,968	-	2,968	-	-	2,968	2,800
Total RfR A:	2,968	-	-	2,968	-	2,968	-	-	2,968	2,800
Total Notiona	l Charges:									
	2,968	-	-	2,968	-	2,968	-	-	2,968	2,800

Detail

	2017-18 Provision	2016-17 Provision	2015-16 Outturn
RfR A:			
Accommodation	1,467	1,467	1,221
Shared services	1,210	1,210	1,310
Audit	65	65	58
Other	226	226	211
Total RfR A:	2,968	2,968	2,800
Total Notional Charges:	2,968	2,968	2,800



Consolidated Fund Extra Receipts (CFERs) analysis

£'000

In addition to accruing resources the following income and receipts relate to this Department and are payable to the Consolidated Fund (cash receipts being shown in italics):

	2017-18 Provision		2016-17 Provision		2015-16 Outturn	
	Income	Receipts	Income	Receipts	Income	Receipts
Operating Income and Receipts						
Rental Income	-	-	-	-	4	2
Miscellaneous	-	-	-	-	-5	3
Total:	_	_	_	<u>-</u>	-1	5







Explanation of Accounting Officer Responsibilities

The Department of Finance has appointed the Permanent Head of The Executive Office, Dr Mark Browne, as Accounting Officer for the Department with responsibility for preparing this Estimate.

The responsibilities of an Accounting Officer, including responsibility for the propriety and regularity of the public finances for which an Accounting Officer is answerable, for keeping proper records and for safeguarding the Department's assets, are set out in Managing Public Money Northern Ireland.

Notes to the Estimate: £'000

- 1. The provision sought for 2017-18 is 205.8% higher than the final net provision for 2016-17.
- 2. This Estimate includes grant-in-aid provision above £1million to the following:

Strategic Investment Board Limited	106,674
Victims and Survivors Service Limited	13,220
Equality Commission for Northern Ireland	5,109
Northern Ireland Community Relations Council	2,739
Maze/Long Kesh Development Corporation	1,278
Northern Ireland Judicial Appointments Commission	1,031

3. RfR A contains provision sought under the sole authority of Part 1 of the Estimate and of the confirming Budget Act as follows:

A-5	Social investment Fund ■	25,137
Δ_6	North-South Ministerial Council	1,000













Main Estimate 2017-18

Food Standards Agency



(



242

16/10/2017 16:47



FOOD STANDARDS AGENCY

Introduction

1. The aim of the Food Standards Agency is to protect public health from risks which may arise in connection with the consumption of food and otherwise protect the interests of consumers in relation to food.







Part I

RfR A:Improving food safety and promoting healthy eating.£Net Resource Requirement8,301,000Net Cash Requirement8,889,000

Amounts required in the year ending 31 March 2018 for use by the Food Standards Agency on:

RfR A: Improving food safety and promoting healthy eating:

food safety inspection and enforcement; incident management; consumer awareness of food safety, choice and healthy eating options; research; training and education; administration; related services and associated non-cash items.

The Food Standards Agency will account for this Estimate.

	£
	Net Total
RfR A:	
Net Resource Requirement	8,301,000
Net Cash Requirement	8,889,000







Part II: Subhead Detail and Resource to Cash Reconciliation

£'000

2017-18									2016-17	2015-16	
]	Resources				Cap	ital	Provision	Outturn	
	1	2	3	4	5	6	7	8	9	10	
	Admin	Other Current	Grants	Gross Total	Accruing Resources	Net Total	Capital	Non- operating Accruing Resources	Net Total Resources	Net Total Resources	
RfR A:	Improving	food safety	and prom	oting healt	thy eating.						
	-	11,204	1,040	12,244	3,943	8,301	103	-	8,163	8,431	
Departm	ental Expend	iture in DE	L:								
A-1:	Food Safety	, Nutrition a	and Standa	rds							
	-	11,184	1,040	12,224	3,943	8,281	103	-	8,143	8,426	
Annually	y Managed Ex	penditure ((AME):								
	Food Safety,	Nutrition a	nd Standa	rds							
	-	-	-	-	-	-	-	-	_	-8	
Non-Bud	lget:										
A-2:	Notional Cl	narges									
	-	20	-	20	-	20	-	-	20	13	
Total:	-	11,204	1,040	12,244	3,943	8,301	103	-	8,163	8,431	

Resource to Cash Reconciliation			£'000
	2017-18 Provision	2016-17 Provision	2015-16 Outturn
Net Resource Requirement	8,301	8,163	8,431
Capital Items			
Capital	103	50	106
Total Net Capital	103	50	106
Accruals to Cash Adjustments			
Depreciation, impairments and revaluations	-47	-47	-33
New provisions and adjustments to previous provisions	-	-	8
Notional charges	-20	-20	-13
Movement in working capital	552	-	-65
Total Accruals to Cash Adjustments	485	-67	-103
Net Cash Requirement	8,889	8,146	8,434







Supporting Statements, Tables and Notes







Statement of Comprehensive Net Expenditure

£'000

Net Programme Costs	2017-18 Provision	2016-17 Provision	2015-16 Outturn
Request for Resources A	8,301	8,163	8,431
Total Net Programme Costs	8,301	8,163	8,431
Net Operating Cost	8,301	8,163	8,431
Net Resource Requirement	8,301	8,163	8,431
Resource Budget	8,263	8,143	8,418









Reconciliation of Resource Expenditure between Estimates, Accounts and Budgets

£'000

Net Resource Requirement (Estimates)	2017-18 Provision 8,301	2016-17 Provision 8,163	2015-16 Outturn 8,431
Net Operating Cost (Accounts)	8,301	8,163	8,431
Adjustments to remove:			
Voted resource expenditure outside the budget	-20	-20	-13
Research and Development (R&D) expenditure	-18	-	-
Resource Budget	8,263	8,143	8,418
Of which:			
Departmental Expenditure Limit (DEL)	8,263	8,143	8,426
Annually Managed Expenditure (AME)	-	-	-8







Reconciliation of Capital Expenditure between Estimates and Budgets

£'000

	2017-18 Provision	2016-17 Provision	2015-16 Outturn
Net Capital (Estimates)	103	50	106
Adjustments to include:			
Research and Development (R&D) expenditure	18	-	-
Capital Budget	121	50	106
Of which:			100
Departmental Expenditure Limit (DEL)	121	50	106
Annually Managed Expenditure (AME)	-	-	-







Accruing Resources Analysis

£'000

		2017-18 Provision		2016-17 Provision		2015-16 Outturn	
	Operating Accruing Resources	Non- operating Accruing Resources	Operating Accruing Resources	Non- operating Accruing Resources	Operating Accruing Resources	Non- operating Accruing Resources	
RfR A:							
Meat Hygiene Inspections	3,880	-	3,638	-	3,385	-	
Other	63	-	125	-	161	_	
Total for RfR A:	*3,943	-	3,763	-	3,546	-	

^{*} Amount that may be applied as operating accruing resources arising from meat hygiene inspection fees; diet, nutrition and food safety projects and events; rental income; recovery of administration costs; related income and sundry receipts.







Analysis of Notional Charges in Non-Budget

£'000

	2017-18							2016-17	2015-16	
		Re	esources				Cap	ital	Provision	Outturn
	1	2	3	4	5	6	7	8	9	10
								Non - operating		
		Other		Gross	Accruing			Accruing	Net Total	
	Admin	Current	Grants	Total	Resources	Net Total	Capital	Resources	Resources	Resources
RfR A:										
Food Safety, N	utrition an	d Standard	s							
	-	20	-	20	-	20	-	-	20	13
Total RfR A:	-	20	-	20	-	20	-	-	20	13
Total Notional	Charges:									
	-	20	-	20	-	20	-	-	20	13

Detail

	2017-18 Provision	2016-17 Provision	2015-16 Outturn
RfR A:			
Audit	20	20	13
Total RfR A:	20	20	13
Total Notional Charges:	20	20	13



Explanation of Accounting Officer Responsibilities

The Department of Finance has appointed the Chief Executive of the Food Standards Agency, Mr Jason Feeney, as Accounting Officer for the Food Standards Agency with responsibility for preparing this Estimate.

The responsibilities of an Accounting Officer, including responsibility for the propriety and regularity of the public finances for which an Accounting Officer is answerable, for keeping proper records and for safeguarding the Food Standards Agency assets, are set out in Managing Public Money Northern Ireland.

Note to the Estimate:

1. The provision sought for 2017-18 is 1.7% higher than the final net provision for 2016-17.







Main Estimate 2017-18

Northern Ireland Assembly Commission



•





NORTHERN IRELAND ASSEMBLY COMMISSION

Introduction

1. The Northern Ireland Assembly Commission supports Members of the Assembly in discharging their duties in their constituencies, in the Assembly and elsewhere and enhances public awareness of and involvement in the working of the Northern Ireland Assembly.









Part I

RfR A: Supporting the work of the Northern Ireland Assembly.

£

Net Resource Requirement

41,054,000

Net Cash Requirement

36,583,000

Amounts required in the year ending 31 March 2017 for use by the Northern Ireland Assembly Commission on:

RfR A: Supporting the work of the Northern Ireland Assembly:

remunerating and supporting Members of the Assembly in discharging their duties in the Assembly, constituencies and elsewhere; enhancing public awareness and involvement in the working of the Assembly; hosting events; severance payments; administration; related services and associated non-cash items.

The Northern Ireland Assembly Commission will account for this Estimate.

£ Net Total

RfR A:

Net Resource Requirement 41,054,000

Net Cash Requirement 36,583,000







Part II: Subhead Detail and Resource to Cash Reconciliation

£'000

	2017-18						2016-17	2015-16		
		I	Resources				Cap	ital	Provision	Outturn
	1	2	3	4	5	6	7	8	9	10
	Admin	Other Current	Grants	Gross Total	Accruing Resources	Net Total	Capital	Non- operating Accruing Resources	Net Total Resources	Net Total Resources
RfR A:	Supporting	g the work o	of the North	ern Irela	nd Assemb	ly.				
	-	41,144	-	41,144	90	41,054	824	-	45,003	43,763
Depart	tmental Expend	iture in DE	L:							
A-1:	Administratio	on and Suppo	ort Services							
	-	38,899	-	38,899	90	38,809	824	-	42,758	41,826
Annua	lly Managed Ex	penditure (AME):							
A-2:	Administratio	on and Supp	ort Services							
	-	2,200	-	2,200	-	2,200	-	-	2,200	1,900
Non-B	udget:									
A-3:	Notional Chai	rges								
	-	45	-	45	-	45	-	-	45	37
Total:	-	41,144	-	41,144	90	41,054	824	-	45,003	43,763

Resource to Cash Reconciliation			£'000
	2017-18 Provision	2016-17 Provision	2015-16 Outturn
Net Resource Requirement	41,054	45,003	43,763
Capital Items			
Capital	824	1,970	1,490
Non-operating accruing resources	-	-	-18
Net Capital	824	1,970	1,472
Accruals to Cash Adjustments			
Depreciation, impairments and revaluations	-3,395	-3,395	-3,147
New provisions and adjustments to previous provisions	-2,200	-2,200	-1,900
Notional charges	-45	-45	-37
Movement in working capital	345	-	514
Total Accruals to Cash Adjustments	-5,295	-5,640	-4,570
Net Cash Requirement	36,583	41,333	40,665









Part III: Extra Receipts Payable to the Consolidated Fund

£'000

In addition to accruing resources, the following income and receipts relate to the Northern Ireland Assembly Commission and are payable to the Consolidated Fund (*cash receipts being shown in italics*):

	2017-18 Provision		2016-17 Provision		2015-16 Outturn	
	Income	Receipts	Income	Receipts	Income	Receipts
Operating income and receipts not classified as accruing resources	-			<u>-</u>	10	10
Total:	-				10	10









Supporting Statements, Tables and Notes



•





Statement of Comprehensive Net Expenditure

£'000

Not Drogramma Coats	2017-18 Provision	2016-17 Provision	2015-16 Outturn
Net Programme Costs			
Request for Resources A	41,054	45,003	43,753
Total Net Programme Costs	41,054	45,003	43,753
Net Operating Cost	41,054	45,003	43,753
Net Resource Requirement	41,054	45,003	43,763
Resource Budget	41,009	44,958	43,716









Reconciliation of Resource Expenditure between Estimates, Accounts and Budgets

£'000

	2017-18	2016-17	2015-16
	Provision	Provision	Outturn
Net Resource Requirement (Estimates)	41,054	45,003	43,763
Adjustments to include:			
Consolidated Fund Extra Receipts (CFERs) in the SoCNE	-	-	-10
Net Operating Cost (Accounts)	41,054	45,003	43,753
Adjustments to remove:			
Voted resource expenditure outside the budget	-45	-45	-37
Resource Budget	41,009	44,958	43,716
Of which:			
Departmental Expenditure Limit (DEL)	38,809	42,758	41,816
Annually Managed Expenditure (AME)	2,200	2,200	1,900







Reconciliation of Capital Expenditure between Estimates and Budgets						
	2017-18 Provision	2016-17 Provision	2015-16 Outturn			
Net Capital (Estimates)	824	1,970	1,472			
Capital Budget	824	1,970	1,472			
Of which:						
Departmental Expenditure Limit (DEL)	824	1,970	1,472			
Annually Managed Expenditure (AME)	-	-	-			









Accruing Resources Analysis

£'000

	2017-18 Provision		2016-17 Provision		2015-16 Outturn	
	Operating Accruing Resources	Non- operating Accruing Resources	Operating Accruing Resources	Non- operating Accruing Resources	Operating Accruing Resources	Non- operating Accruing Resources
RfR A:						
Administration and Support Services	90	-	46	-	107	18
Total for RfR A:	*90	-	46	-	107	18

^{*} Amount that may be applied as operating accruing resources arising from the recoupment of costs for hosted events; certain retail outlet sales; recoupment of salaries and associated costs for seconded staff; recovery of administration costs; related income and sundry receipts.







Analysis of Notional Charges in Non-Budget

£'000

2017-18							2016-17	2015-16		
		Reso	ources				Caj	oital	Provision	Outturn
	1	2	3	4	5	6	7	8	9	10
	Admin	Other Current	Grants	Gross Total	Accruing Resources	Net Total	Capital	Non - operating Accruing Resources	Net Total Resources	Net Total Resources
RfR A:										
Administration	and Suppo	ort Services								
	-	45	-	45	-	45	-	-	45	37
Total RfR A:	-	45	-	45	-	45	-	-	45	37
Total Notional	Charges:					,				
	-	45	-	45	_	45	-	-	45	37

Detail

	2017-18 Provision	2016-17 Provision	2015-16 Outturn
RfR A:			
Audit	40	40	37
Other	5	5	-
Total RfR A:	45	45	37
Total Notional Charges:	45	45	37







Consolidated Fund Extra Receipts (CFERs) Analysis

£'000

In addition to accruing resources the following income and receipts relate to the Northern Ireland Assembly Commission and are payable to the Consolidated Fund (*cash receipts being shown in italics*):

	2017-18 Provision			2016-17 Provision		2015-16 Outturn	
	Income	Receipts	Income	Receipts	Income	Receipts	
Operating Income and Receipts							
Recovery of prior year payments	-	-	-	-	4	4	
Non-retainable income	-	-	-	-	5	5	
Other	-	-	_	-	1	1	
Total:	-	-	-	-	10	10	







Explanation of Accounting Officer Responsibilities

The Department of Finance has appointed the Clerk to the Assembly/Chief Executive, Mrs Lesley Hogg, as Accounting Officer for the Northern Ireland Assembly Commission with responsibility for preparing this Estimate.

The responsibilities of an Accounting Officer, including responsibility for the propriety and regularity of the public finances for which an Accounting Officer is answerable, for keeping proper records and for safeguarding the Northern Ireland Assembly Commission's assets, are set out in Managing Public Money Northern Ireland.

Note to the Estimate:

1. The provision sought for 2017-18 is 8.8% lower than the final net provision for 2016-17.







•

①



Main Estimate 2017-18

Northern Ireland Audit Office









16/10/2017 16:47



NORTHERN IRELAND AUDIT OFFICE

Introduction

1. The Northern Ireland Audit Office provides independent assurance on the proper accounting for public expenditure, revenue, assets and liabilities, including compliance with laws and regulations; promotes economy, efficiency and effectiveness in the use of public resources and undertakes exercises to assist in the prevention and detection of fraud.







Part I

RfR A: Providing audit and other assurance services and promoting economy, efficiency and effectiveness in the use of public funds and resources.

£

Net Resource Requirement 7,778,000

Net Cash Requirement 8,002,000

Amounts required in the year ending 31 March 2018 for use by the Northern Ireland Audit Office on:

RfR A: Providing audit and other assurance services and promoting economy, efficiency and effectiveness in the use of public funds and resources:

audit and assurance services; promoting economy, efficiency and effectiveness in the use of public funds and resources; conducting exercises to assist in fraud prevention and detection; severance payments; administration; related services and associated non-cash items.

The Comptroller and Auditor General for Northern Ireland will account for this Estimate.

	£
	Net Total
RfR A:	
Net Resource Requirement	7,778,000
Net Cash Requirement	8,002,000







Part II: Subhead Detail and Resource to Cash Reconciliation

£'000

	2017-18						2016-17	2015-16		
		R	Resources				Cap	ital	Provision	Outturn
	1	2	3	4	5	6	7	8	9	10
	Admin	Other Current	Grants	Gross Total	Accruing Resources	Net Total	Capital	Non- operating Accruing Resources	Net Total Resources	Net Total Resources
RfR A: Providing audit and other assurance services and promoting economy, efficiency and effectiveness in the use of public funds and resources.										
	-	10,224	-	10,224	2,446	7,778	40	-	8,006	8,237
Departme	ental Expend	liture in DE	L :							
A-1:	Audit and A	Assurance Se	rvices							
	-	10,214	-	10,214	2,446	7,768	40	-	7,995	8,235
Annually	Managed Ex	xpenditure (AME):							
	Audit and A	Assurance Sei	vices							
	-	-	-	-	-	-	-	-	1	-
Non-Bud	get:									
A-2:	Notional Cl	harges								
	-	10	-	10	-	10	-	-	10	2
Total:	-	10,224	-	10,224	2,446	7,778	40	-	8,006	8,237







Resource to Cash Reconciliation			£'000
	2017-18 Provision	2016-17 Provision	2015-16 Outturn
Net Resource Requirement	7,778	8,006	8,237
Capital Items			
Capital	40	40	36
Net Capital	40	40	36
Accruals to Cash Adjustments			
Depreciation, impairments and revaluations	-325	-215	-199
New provisions and adjustments to previous provisions	-	-1	-
Notional charges	-10	-10	-2
Movement in working capital	500	500	-531
Use of provisions	19	21	63
Total Accruals to Cash Adjustments	184	295	-669
Net Cash Requirement	8,002	8,341	7,604





Part III: Extra Receipts Payable to the Consolidated Fund

£'000

In addition to accruing resources, the following income and receipts relate to the Northern Ireland Audit Office and are payable to the Consolidated Fund (cash receipts being shown in italics):

	2017-18 Provision		2016-17 Provision		2015-16 Outturn	
	Income	Receipts	Income	Receipts	Income	Receipts
Operating income and receipts not classified as accruing resources	-	-	-	-	1	1
Operating income and receipts – excess accruing resources					107	31
Total:					108	32













Supporting Statements, Tables and Notes









Statement of Comprehensive Net Expenditure

£'000

	2017-18 Provision	2016-17 Provision	2015-16 Outturn
Net Administration Costs			
Request for Resources A	7,778	8,012	8,237
Consolidated Fund Extra Receipts in the SoCNE	-	-	-108
Consolidated Fund Standing Services	164	191	196
Total Net Administration Costs	7,942	8,203	8,235
Net Operating Cost	7,942	8,203	8,235
Net Resource Requirement	7,778	8,006	8,237
Resource Budget	7,932	8,193	8,323







Reconciliation of Resource Expenditure between Estimates, Accounts and Budgets

£'000

	2017-18 Provision	2016-17 Provision	2015-16 Outturn
Net Resource Requirement (Estimates)	7,778	8,006	8,237
Adjustments to include:			
Consolidated Fund Extra Receipts (CFERs) in the SoCNE	-	-	-108
Consolidated Fund Standing Services	164	197	196
Net Operating Cost (Accounts) Adjustments to remove:	7,942	8,203	8,325
Voted resource expenditure outside the budget	-10	-10	-2
Resource Budget Of which:	7,932	8,193	8,323
Departmental Expenditure Limit (DEL)	7,951	8,213	8,386
Annually Managed Expenditure (AME)	-19	-20	-63









Reconciliation of Capital Expenditure between Estimates and Budgets £'000

	2017-18 Provision	2016-17 Provision	2015-16 Outturn
Net Capital (Estimates)	40	40	36
Capital Budget	40	40	36
Of which:			
Departmental Expenditure Limit (DEL)	40	40	36
Annually Managed Expenditure (AME)	-	-	-







Accruing Resources Analysis

£'000

	2017-18 Provision		2016-17 Provision		2015-16 Outturn	
	Operating Accruing Resources	Non- operating Accruing Resources	Operating Accruing Resources	Non- operating Accruing Resources	Operating Accruing Resources	Non- operating Accruing Resources
RfR A:						
Audit and Assurance Services	2,446	-	2,607	-	2,398	-
Total for RfR A:	*2,446	-	2,607	-	2,398	-

^{*} Amount that may be applied as operating accruing resources arising from the provision of audit and assurance services; data matching exercises; recoupment of salary and associated costs for seconded staff; recovery of administration costs; related income and sundry receipts.





Analysis of Notional Charges in Non-Budget

£'000

	2017-18								2016-17 201	2015-16
			Resou	irces			Cap	Capital		Outturn
	1	2	3	4	5	6	7	8	9	10
	Admin	Other Current	Grants	Gross Total	Accruing Resources	Net Total	Capital	Non- operating Accruing Resources	Net Total	
RfR A:										
Audit and Ass	surance Se	ervices								
	-	10	-	10	-	10	-	-	10	2
Total RfR A:	-	10	-	10	-	10	-	-	10	2
Total Notion	al Charge	s:								
	-	10	-	10	-	10	-	-	10	2

Detail

	2017-18 Provision	2016-17 Provision	2015-16 Outturn
RfR A:			
Legal services	9	9	2
Property and valuation services	1	1	-
Total RfR A:	10	10	2
Total Notional Charges:	10	10	2



Consolidated Fund Extra Receipts (CFERs) Analysis

£'000

In addition to accruing resources the following income and receipts relate to the Northern Ireland Audit Office and are payable to the Consolidated Fund (*cash receipts being shown in italics*):

	2017-18 Provision		2016-17 Provision		2015-16 Outturn	
	Income	Receipts	Income	Receipts	Income	Receipts
Operating Income and Receipts						
Excess accruing resources	-	-	-	-	107	31
Operating Income not classified as accruing resources		<u>-</u>		<u>-</u>	1	1
Total:	_		_		108	32







MAO

Explanation of Accounting Officer Responsibilities

The Department of Finance has appointed the Comptroller and Auditor General for Northern Ireland, Mr Kieran Donnelly, as Accounting Officer for the Northern Ireland Audit Office with responsibility for preparing this Estimate.

The responsibilities of an Accounting Officer, including responsibility for the propriety and regularity of the public finances for which an Accounting Officer is answerable, for keeping proper records and for safeguarding the Office's assets, are set out in Managing Public Money Northern Ireland.

Note to the Estimate:

1. The provision sought for 2017-18 is 2.8% lower than the final net provision for 2016-17.













Main Estimate 2017-18

The Northern Ireland Authority for Utility Regulation









THE NORTHERN IRELAND AUTHORITY FOR UTILITY REGULATION

Introduction

- 1. The Northern Ireland Authority for Utility Regulation regulates the electricity, gas, water and sewerage industries and protects the interests of consumers with regard to the price and quality of electricity, gas, water and sewerage services.
- 2. The Authority requires access to the Northern Ireland Consolidated Fund for £2,000,000 in respect of services provided for under this Estimate. A corresponding amount will be repaid to the Fund as licence fees are collected.

.







Part I

RfR A: Regulating the electricity, gas, water and sewerage industries.

£

Net Resource Requirement

316,000

Net Cash Requirement

2,895,000

Amounts required in the year ending 31 March 2018 for use by the Northern Ireland Authority for Utility Regulation on:

RfR A: Regulating the electricity, gas, water and sewerage industries:

developing and regulating the electricity, gas, water and sewerage industries and markets; promoting competition; protecting consumers; administration; related services and associated non-cash items.

The Northern Ireland Authority for Utility Regulation will account for this Estimate.

	£ Net Total
RfR A:	
Net Resource Requirement	316,000
Net Cash Requirement	2,895,000







Part II: Subhead Detail and Resource to Cash Reconciliation

£'000

	2017-18							2016-17	2015-16	
]	Resources				Cap	ital	Provision	Outturn
	1	2	3	4	5	6	7	8	9	10
	Admin	Other Current	Grants	Gross Total	Accruing Resources	Net Total	Capital	Non- operating Accruing Resources	Net Total Resources	Net Total Resources
RfR A:	Regulating	the electri	city, gas, wa	ater and so	ewerage ind	lustries.				
	-	12,155	-	12,155	11,839	316	10	-	372	253
Departm	ental Expend	iture in DE	L:							
A-1:	Utility Regu	ılation								
	-	11,991	-	11,991	11,839	152	10	-	208	112
Non-Bud	lget:									
A-2:	Notional Ch	narges								
	-	164	-	164	-	164	-	-	164	141
Total:	-	12,155	-	12,155	11,839	316	10	-	372	253

Resource to Cash Reconciliation			£'000
	2017-18 Provision	2016-17 Provision	2015-16 Outturn
Net Resource Requirement	316	372	253
Capital Items			
Capital	10	43	18
Net Capital	10	43	18
Accruals to Cash Adjustments			
Depreciation, impairments and revaluations	-50	-50	-7
Notional charges	-164	-164	-141
Movement in working capital	2,500	1,500	-217
Use of provisions	283	200	7
Excess cash to be surrendered to the Consolidated Fund	-	-	87
Total Accruals to Cash Adjustments	2,569	1,486	-271
Net Cash Requirement	2,895	1,901	-







Part III: Extra Receipts Payable to the Consolidated Fund

£'000

In addition to accruing resources, the following income and receipts relate to the Northern Ireland Authority for Utility Regulation and are payable to the Consolidated Fund (*cash receipts being shown in italics*):

	2017-18 Provision		2016-17 Provision		2015-16 Outturn	
	Income	Receipts	Income	Receipts	Income	Receipts
Excess cash to be surrendered to the Consolidated Fund	-			_		87
Total:	-	-	-	-	-	87







Supporting Statements, Tables and Notes











Statement of Comprehensive Net Expenditure

£'000

	2017-18 Provision	2016-17 Provision	2015-16 Outturn
Net Programme Costs			
Request for Resources A	316	372	253
Total Net Programme Costs	316	372	253
Net Operating Cost	316	372	253
Net Resource Requirement	316	372	253
Resource Budget	152	208	112







Reconciliation of Resource Expenditure between Estimates, Accounts and Budgets

£'000

	2017-18 Provision	2016-17 Provision	2015-16 Outturn
Net Resource Requirement (Estimates)	316	372	253
Net Operating Cost (Accounts)	316	372	253
Adjustments to remove:			
Notional charges	-164	-164	-141
Resource Budget	152	208	112
Of which:			
Departmental Expenditure Limit (DEL)	152	208	112
Annually Managed Expenditure (AME)	-	-	-







Reconciliation of Capital Expenditure between Estimates and Budgets						
	2017-18 Provision	2016-17 Provision	2015-16 Outturn			
Net Capital (Estimates)	10	43	18			
Capital Budget	10	43	18			
Of which:						
Departmental Expenditure Limit (DEL)	10	43	18			
Annually Managed Expenditure (AME)	-	-	-			







Accruing Resources Analysis

£'000

	2017-18 Provision		2016-17 Provision		2015-16 Outturn	
	Operating Accruing Resources	Non- operating Accruing Resources	Operating Accruing Resources	Non- operating Accruing Resources	Operating Accruing Resources	Non- operating Accruing Resources
RfR A:						
Licence fees	10,866	-	8,044	-	7,367	-
Other	973	-	630	-	634	
Total for RfR A:	*11,839	-	8,674	-	8,001	-

^{*} Amount that may be applied as accruing resources arising from licence fees; dispute resolution; recoupment of salaries and associated costs for seconded staff; recovery of administration costs; related income and sundry receipts.







Analysis of Notional Charges in Non-Budget

£'000

			2	017-18					2016-17	2015-16
		R	esources				Сар	pital Provision		Outturn
	1	2	3	4	5	6	7	8	9	10
								Non- operating		
		Other		Gross	Accruing			Accruing	Net Total	Net Total
	Admin	Current	Grants	Total	Resources	Net Total	Capital	Resources	Resources	Resources
RfR A:										
Utility Regula	ition									
	-	164	-	164	-	164	-	-	164	141
Total RfR A:	-	164	-	164	-	164	-	-	164	141
Total Notiona	al Charges:									
	_	164	-	164	-	164	-	-	164	141

Detail

	2017-18 Provision	2016-17 Provision	2015-16 Outturn
RfR A:			
Shared services	138	141	115
Audit	23	23	23
Other	3	-	3
Total RfR A:	164	164	141
Total Notional Charges:	164	164	141







Consolidated Fund Extra Receipts (CFERs) Analysis

£'000

In addition to accruing resources the following income and receipts relate to the Northern Ireland Authority for Utility Regulation and are payable to the Consolidated Fund (*cash receipts being shown in italics*):

	2017-18 Provision		2016-17 Provision		2015-16 Outturn	
	Income	Receipts	Income	Receipts	Income	Receipts
Operating Income and Receipts						
Excess cash to be surrendered to the Consolidated Fund	-	-				87
Total:	-	-	-	-	-	87







Explanation of Accounting Officer Responsibilities

The Department of Finance has appointed the Chief Executive of the Northern Ireland Authority for Utility Regulation, Mrs Jenny Pyper, as Accounting Officer for the Regulator with responsibility for preparing the Regulator's Estimate.

The responsibilities of an Accounting Officer, including responsibility for the propriety and regularity of the public finances for which an Accounting Officer is answerable, for keeping proper records and for safeguarding the Northern Ireland Authority for Utility Regulation's assets, are set out in Managing Public Money Northern Ireland.

Note to the Estimate:

1. The provision sought for 2017-18 is 15.1% lower than the final net provision for 2016-17.













Main Estimate 2017-18

Northern Ireland Public Services Ombudsman











NORTHERN IRELAND PUBLIC SERVICES OMBUDSMAN

Introduction

The Northern Ireland Public Services Ombudsman investigates complaints from individuals who claim to have suffered
injustice through maladministration by government departments, statutory agencies, public bodies, local government
and health and social care bodies, general and independent health care providers, colleges, universities and boards of
governors of grant-aided schools and investigates and adjudicates on local government ethical standards complaints
against councillors.







Part I

RfR A: Investigating complaints of maladministration and investigating and adjudicating on local government ethical standards.

Net Resource Requirement 2,5

2,586,000

Net Cash Requirement

2,538,000

Amounts required in the year ending 31 March 2018 for use by the Northern Ireland Public Services Ombudsman on:

RfR A: Investigating complaints of maladministration and investigating and adjudicating on local government ethical standards:

investigating complaints of injustice suffered through maladministration by government departments, statutory agencies, public bodies, local government and health and social care bodies, general and independent health care providers, colleges, universities and boards of governors of grant-aided schools; investigating and adjudicating on complaints on local government ethical standards against councillors; severance payments; administration; related services and associated non-cash items.

The Northern Ireland Public Services Ombudsman will account for this Estimate.

	£ Net Total
RfR A:	
Net Resource Requirement	2,586,000
Net Cash Requirement	2,538,000







Part II: Subhead Detail and Resource to Cash Reconciliation

£'000

	2017-18								2016-17	2015-16
		1	Resources				Cap	ital	Provision	Outturn
	1	2	3	4	5	6	7	8	9	10
RfR A:		Other Current ng complain cating on lo					Capital	Non- operating Accruing Resources	Net Total Resources	Net Total Resources
	-	2,586	-	2,586	-	2,586	15	-	2,229	1,951
Departm	ental Expend	iture in DE	L:							
A-1:	Investigatio	n and Adjud	dication							
	-	2,571	-	2,571	-	2,571	15	-	2,214	1,920
Annually	Managed Ex	penditure (AME):							
	Investigation	n and Adjud	lication							
	-	-	-	-	-	-	-	-	-	18
Non-Bud	get:									
A-2:	Notional Ch	narges								
	-	15	-	15	-	15	-	-	15	13
Total:	-	2,586	-	2,586	-	2,586	15	-	2,229	1,951

Resource to Cash Reconciliation			£'000
	2017-18 Provision	2016-17 Provision	2015-16 Outturn
Net Resource Requirement	2,586	2,229	1,951
Capital Items			
Capital	15	12	2
Total Net Capital	15	12	2
Accruals to Cash Adjustments			
Depreciation, impairments and revaluations	-49	-49	-20
New provisions and adjustments to previous provisions	-	-	-18
Notional charges	-15	-15	-13
Movement in working capital	1	-22	6
Use of provisions	-	-	133
Total Accruals to Cash Adjustments	-63	-86	88
Net Cash Requirement	2,538	2,155	2,041











16/10/2017 16:47



Supporting Statements, Tables and Notes















Statement of Comprehensive Net Expenditure

£'000

Net Programme Costs	2017-18 Provision	2016-17 Provision	2015-16 Outturn
Request for Resources A	2,586	2,229	1,951
Consolidated Fund Standing Services	155	155	115
Total Net Programme Costs	2,741	2,384	2,066
Net Operating Cost	2,741	2,384	2,066
Net Resource Requirement	2,586	2,229	1,951
Resource Budget	2,726	2,369	2,053







Reconciliation of Resource Expenditure between Estimates, Accounts and Budgets

£'000

	2017-18 Provision	2016-17 Provision	2015-16 Outturn
Net Resource Requirement (Estimates)	2,586	2,229	1,951
Adjustments to include:			
Consolidated Fund Standing Services	155	155	115
Net Operating Cost (Accounts)	2,741	2,384	2,066
Adjustments to remove:			
Voted resource expenditure outside the budget	-15	-15	-13
Resource Budget	2,726	2,369	2,053
Of which:			
Departmental Expenditure Limit (DEL)	2,726	2,369	2,168
Annually Managed Expenditure (AME)	-	-	-115







Reconciliation of Capital Expenditure between Estimates and Budgets £'000

	2017-18	2016-17	2015-16
	Provision	Provision	Outturn
Net Capital (Estimates)	15	12	2
Capital Budget	15	12	2
Of which:			
Departmental Expenditure Limit (DEL)	15	12	2
Annually Managed Expenditure (AME)	-	-	-







Accruing Resources Analysis

£'000

	2017-18 Provision		2016-17 Provision		2015-16 Outturn	
	Operating Accruing Resources	Non- operating Accruing Resources	Operating Accruing Resources	Non- operating Accruing Resources	Operating Accruing Resources	Non- operating Accruing Resources
RfR A:						
Investigation and Adjudication	-	-	-	-	5	
Total for RfR A:	-	-	-	-	5	-







Analysis of Notional Charges in Non-Budget

£'000

	2017-18								2016-17	2015-16
	Resou		Resources		urces Caj		ital	Provision	Outturn	
	1	2	3	4	5	6	7	8	9	10
								Non- operating		
		Other		Gross	Accruing			Accruing	Net Total	Net Total
	Admin	Current	Grants	Total	Resources	Net Total	Capital	Resources	Resources	Resources
RfR A:										
Investigation	and Adjuc	lication								
	-	15	-	15	-	15	-	-	15	13
Total RfR A:	-	15	-	15	-	15	-	-	15	13
Total Notion	al Charge	s:								
	_	15	-	15	-	15	-	_	15	13

Detail

	2017-18 Provision	2016-17 Provision	2015-16 Outturn
RfR A:			
Audit	13	13	12
Other	2	2	1
Total RfR A:	15	15	13
Total Notional Charges:	15	15	13







Explanation of Accounting Officer Responsibilities

The Department of Finance has appointed the Northern Ireland Public Services Ombudsman, Mrs Marie Anderson, as Accounting Officer for the office of the Northern Ireland Public Services Ombudsman with responsibility for preparing this Estimate.

The responsibilities of an Accounting Officer, including responsibility for the propriety and regularity of the public finances for which an Accounting Officer is answerable, for keeping proper records and for safeguarding the Northern Ireland Public Services Ombudsman's assets, are set out in Managing Public Money Northern Ireland.

Note to the Estimate:

1. The provision sought for 2017-18 is 16.0% higher than the final net provision for 2016-17.







Main Estimate 2017-18

Public Prosecution Service for Northern Ireland









320



PUBLIC PROSECUTION SERVICE FOR NORTHERN IRELAND

Introduction

This Estimate provides for expenditure by the Public Prosecution Service for Northern Ireland (PPS) to facilitate its aim to provide the people of Northern Ireland with an independent, fair and effective prosecution service.







Part I

£

RfR A: Increasing public confidence in the criminal justice system through independent, fair and effective prosecutions.

Net Resource Requirement 36,977,000

Net Cash Requirement 37,596,000

Amounts required in the year ending 31 March 2018 for use by the Public Prosecution Service for Northern Ireland on:

RfR A: Increasing public confidence in the criminal justice system through independent, fair and effective prosecutions:

the prosecution of offences; legal services; employment of independent counsel; court costs and costs awarded; payments and services to other departments and public sector bodies; trainee grants; payments under the Asset Recovery Incentivisation Scheme; staffing; administration costs; settlement of other claims; other related services; severance payments and associated non-cash items.

The Public Prosecution Service for Northern Ireland will account for this Estimate.

	£ Net Total
RfR A:	
Net Resource Requirement	36,977,000
Net Cash Requirement	37,596,000







Part II: Subhead Detail and Resource to Cash Reconciliation

£'000

2017-18										2015-16
	Resources							Capital		Outturn
	1	2	3	4	5	6	7	8	9	10
RfR A:			Grants idence in the fair and effe			Net Total	Capital	Non- operating Accruing Resources	Net Total Resources	Net Total Resources
	2,068	35,715	-	37,783	806	36,977	800	-	32,631	38,073
Departme	ntal Expendi	ture in DEl	L :							
A-1:	Public Prose	ecution Serv	vice - Admin	1						
	2,068	33,739	-	35,807	806	35,001	800	-	32,403	37,912
Annually	Managed Exp	oenditure (A	AME):							
A-2:	Public Prose	ecution Serv	vice - AME							
	-	1,916	-	1,916	-	1,916	-	-	168	123
Non-Budg	et:									
A-3:	Notional Ch	narges								
	-	60	-	60	-	60	-	-	60	38
Total:	2,068	35,715	-	37,783	806	36,977	800	-	32,631	38,073







Resource to Cash Reconciliation			£'000
	2017-18 Provision	2016-17 Provision	2015-16 Outturn
Net Resource Requirement	36,977	32,631	38,073
Capital Items			
Capital	800	1,517	1,171
Net Capital	800	1,517	1,171
Accruals to Cash Adjustments			
Depreciation, impairments and revaluations	-1,438	-1,438	-1,411
New provisions and adjustments to previous provisions	-1,916	-168	-123
Notional charges	-60	-60	-38
Other non-cash items	397	-	-593
Movement in working capital	2,656	1,230	-899
Use of provisions	180	175	164
Total Accruals to Cash Adjustments	-181	-261	-2,900
Net Cash Requirement	37,596	33,887	36,344







Supporting Statements, Tables and Notes









•



Statement of Comprehensive Net Expenditure

£'000

	2017-18 Provision	2016-17 Provision	2015-16 Outturn
Net Administration Costs			
Request for Resources A	2,068	2,053	1,859
Total Net Administration Costs	2,068	2,053	1,859
Net Programme Costs			
Request for Resources A	34,909	30,578	36,214
Total Net Programme Costs	34,909	30,578	36,214
Net Operating Cost	36,977	32,631	38,073
Net Resource Requirement	36,977	32,631	38,073
Resource Budget	36,917	32,571	38,035









Reconciliation of Resource Expenditure between Estimates, Accounts and Budgets

£'000

	2017-18 Provision	2016-17 Provision	2015-16 Outturn
Net Resource Requirement (Estimates)	36,977	32,631	38,073
Net Operating Cost (Accounts)	36,977	32,631	38,073
Adjustments to remove:			
Voted resource expenditure outside the budget	-60	-60	-38
Resource Budget	36,917	32,571	38,035
Of which:			
Departmental Expenditure Limit (DEL)	35,001	32,403	37,912
Annually Managed Expenditure (AME)	1,916	168	123








Reconciliation of Capital Expenditure between Estimates and Budgets						
	2017-18 Provision	2016-17 Provision	2015-16 Outturn			
Net Capital (Estimates)	800	1,517	1,171			
Capital Budget	800	1,517	1,171			
Of which:						
Departmental Expenditure Limit (DEL)	800	1,517	1,171			
Annually Managed Expenditure (AME)	-	-	-			









Accruing Resources Analysis

£'000

	2017-18 Provision		2016-17 Provision		2015-16 Outturn	
	Operating Accruing Resources	Accruing	Operating Accruing Resources	Non- operating Accruing Resources	Operating Accruing Resources	Accruing
RfR A:						
Court Costs recovered	81	-	81	-	47	-
Incentivisation Receipts	600	-	-	-	364	-
Departmental Receipts	125	-	-	-	53	_
Total for RfR A:	*806	-	81	-	464	

^{*} Amount that may be applied as operating accruing resources arising from fines and court costs recovered by the NI Court and Tribunals Service on behalf of the Public Prosecution Service for Northern Ireland; receipts from services provided to departments and other public bodies and payments from the Department of Justice under the Asset Recovery Incentivisation Scheme.





16/10/2017 16:47

330



Analysis of Notional Charges in Non-Budget

£'000

2017-18									2016-17	2015-16
		Res	ources				Ca	pital	Provision	Outturn
	1	2	3	4	5	6	7	8	9	10
	Admin	Other Current	Grants	Gross Total	Accruing Resources	Net Total	Capital	Non- operating Accruing Resources		
RfR A:										
Public Prosecu	ition Servic	e Admin								
	-	60	-	60	-	60	-	-	60	38
Total RfR A:	-	60	-	60	-	60	-	-	60	38
Total Notiona	l Charges:									
	-	60	_	60	-	60	-	_	60	38

Detail

	2017-18 Provision	2016-17 Provision	2015-16 Outturn
RfR A:			
Audit	39	60	38
Welfare Support Service	21	-	-
Total RfR A:	60	60	38
Total Notional Charges:	60	60	38







Explanation of Accounting Officer Responsibilities

The Department of Finance has appointed the Director of the Public Prosecution Service, Mr Barra McGrory QC, as Accounting Officer for the Public Prosecution Service with responsibility for preparing this Estimate.

The responsibilities of an Accounting Officer, including responsibility for the propriety and regularity of the public finances for which an Accounting Officer is answerable, for keeping proper records and for safeguarding the Public Prosecution Service's assets, are set out in Managing Public Money Northern Ireland.

Note to the Estimate:

1. The provision sought for 2017-18 is 13.3% higher than the final net provision for 2016-17.





16/10/2017 16:47

