

Performance Management Dashboard

December 2015

Paper No: SET/03/16



December 2015 Performance Summary

Overview

Attendances at the Ulster ED were reduced on recent figures, 7213 in December. Attendances fell during the week commencing 19th December after media coverage of the unscheduled care pressures facing the hospital.

Ulster Hospital - 86% of attendees who did not require admission were treated and discharged within the 4 hour target. In December the Trust performed best in the region – 79% of patients achieved the 4 hour target

The breast cancer performance improved considerably this month with 78.1% of patients seen within 14 days. It is anticipated the Trust will be performing to 100% by the end of January.



	Activity	and Performance S	Summary – Decembe	er 2015				
	N&	UP Attendances	Seen < 4hrs	Wai	ted > 12 hrs			
ULSTER Hosp Emergency Dept	Oct	7736	73.6% (5691)		106			
	Nov	7666	69.3% (5311)		93			
	Dec	7213	71% (5123)		162			
	Emerç	gency Admissions*	Elective Admission	s Total	Admissions*			
ULSTER Hosp Adult Wards (non-maternity)	Oct	1932	337		2269			
	Nov	2017	372		2389			
	Dec	2011	294		2305			
	*Excludes Emergency Admissions via A&E discharged under AE specialty							
	New	Patients Sent For	New DNA (or cancelled on day)	New DN	IA Rate			
HOSP. Services (All sites. Consled)	Oct 6999		459	6.6	6.6%			
(New) Outpatients	Nov	7428	511 6.		9%			
	Dec 6424		490	7.1	%			
	Referrals (GP Red Flags)		Pats. begun Treatment	%Started <62 days	(Number not Started)			
CANCER Services (incl.	Oct	1683 (1016)	60	57%	26			
breast)	Nov	1616 (1029)	71	54%	33			
	Dec	1376 (864)	51	69%	22.5			



Acti	vity and	Performance S	Summary – December	2015			
CHILD PROTECTION	Referrals	received (allocated <24hrs)	Initial assessments completed in month	No. (%) completed within 15 days of receipt of referral			
	Oct	82 (100%)	74	65 (87.8%)			
	Nov	94 (96.6%)	62	59 (95.2%)			
	Dec	43 (100%)	31	24 (77.4%)			
		al assessments pleted in month	No. (%) completed within 14 days of the date of the child becoming looked after				
LOOKED-AFTER	Oct	22	22 (100%)				
Children	Nov 36		36 (100%)				
	Dec	15	13 (86.7%)				
	In SET Hospital Beds		Discharged < 48hrs	Delayed > 7days			
Complex	Oct	627	76.7% (473)	7.8% (49)			
Discharges	Nov	617	76.2% (470)	6.3% (39)			
	Dec	610	78.5% (479)	7.2% (44)			



ELECTIVE WAITS

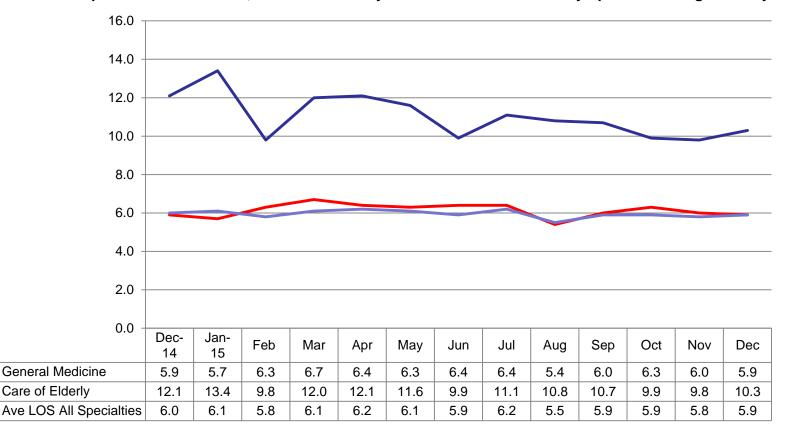
Outpatient Target - 60% in 9wks, All in 18wks Inpatient Target - 65% in 13wks, All in 26wk Suspect Cancer Target – 2wks

Specialty	Suspect Cancer/Red Flag OP Position January 16	Routine Outpatient Position Jan 16	Inpatient Position Jan 2016
Symptomatic Breast Clinic	2 weeks	19 weeks	16 weeks
Cardiology	-	48 weeks	36 weeks
Dermatology	5 weeks	98 weeks	13 weeks
ENT	4 weeks	80 weeks	52+ weeks
General Medicine /Gastroenterology	11 weeks	98 weeks	-
General Surgery	4 weeks	49 weeks	52+ weeks
Geriatric Medicine	-	33 weeks	-
Gynaecology	3 weeks	72 weeks	52+ weeks
Haematology	2 weeks	18 weeks	-
Nephrology	2 weeks	13 weeks	-
Neurology	5 weeks	70 weeks	-
Maxillo Facial	3 weeks	78 weeks	52+ weeks
Paediatrics	2 weeks	64 weeks	13 weeks
Paediatric Surgery	-	13 weeks	30 weeks
Pain Management	-	29 weeks	21 weeks
Plastic Surgery	9 weeks	58 weeks	52+ weeks
Thoracic Medicine	3 weeks	55 weeks	-
Rheumatology	-	82 weeks	-
Urology	2 weeks	113 weeks	52+ weeks
Diagnostic Scopes	-	-	52+ weeks

HSC South Eastern Health and Social Care Trust

Ulster Hospital General Medicine, Care of the Elderly and All Adult Non Maternity Specialties Length of Stay

AVERAGE LENGTH OF STAY



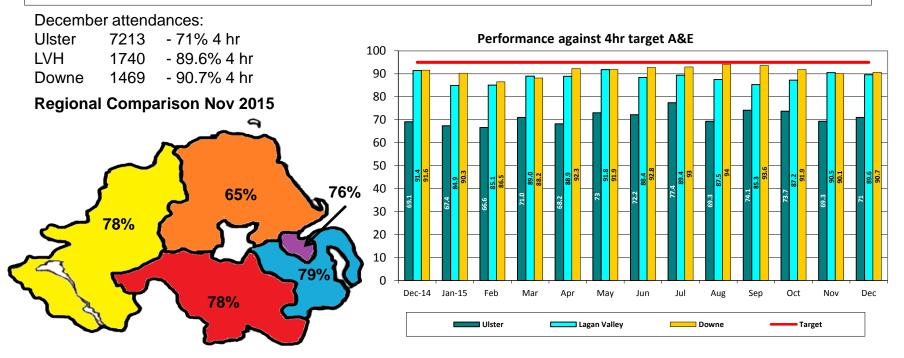
General Medicine

Care of Elderly

——Ave LOS All Specialties



TARGET: 95% of patients attending any Type 1, 2 or 3 Emergency Department are either treated and discharged home, or admitted, within 4 hours of their arrival in the department.



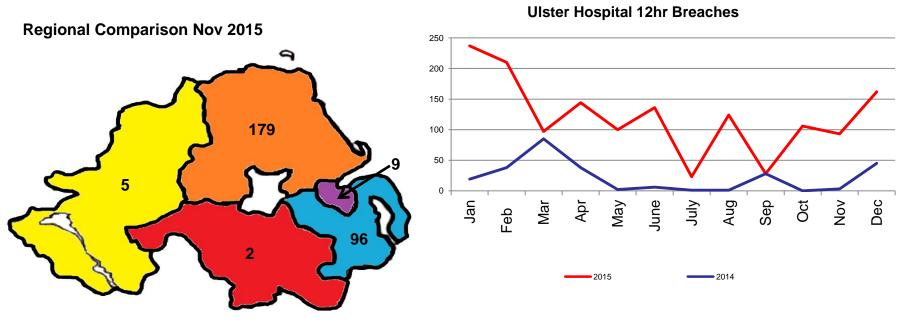
	4 HOUR MONTHLY POSITION											
SITE	DEC 14 JAN	FEB	MAR	APR 15	MAY 15	JUN 15	JUL 15	AUG 15	SEP 15	OCT 15	NOV 15	DEC 15
SET	78.4% 76.8%	76.2%	79.6%	75.3%	81.6%	81.3%	84.2%	78.9%	81.8%	81.4%	78.6%	79.7%
UHD	69.1% 67.4%	66.6%	71%	68.2%	73%	72.2%	77.4%	69.3%	74.1%	73.7%	69.3%	71%
LVH	91.4% 84.9%	85.1%	88.2%	88.9%	91.8%	88.4%	89.4%	87.5%	85.3%	87.2%	90.5%	89.6%
DH	91.6% 90.3%	86.5%	89%	92.2%	91.9%	92.8%	93%	94%	93.6%	91.9%	90.1%	90.7%

Page 21 of Scorecard



TARGET: NO PATIENT SHOULD WAIT LONGER THAN 12 HOURS IN A&E DEPT TO BE TREATED, DISCHARGED HOME OR ADMITTED

There were 175 12 hour breaches in December



		MONTHLY POSITION											
SITE	DEC	JAN	FEB	MAR	APR	MAY	JUN	JUL	AUG	SEP	OCT 15	NOV	DEC 15
SET	45	237	229	100	149	100	136	23	124	28	106	96	175
UHD	45	237	210	97	147	100	133	21	123	28	106	93	162
LVH	0	0	3	1	0	0	0	0	0	0	0	0	0
DH	0	0	16	2	2	0	3	2	1	0	0	3	13

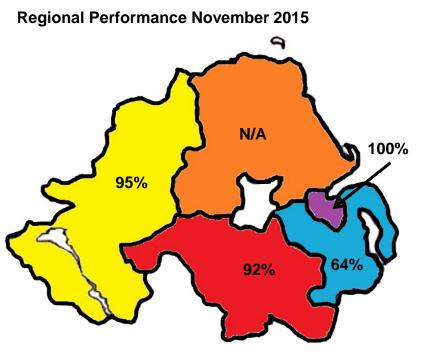
Page 21 of Scorecard

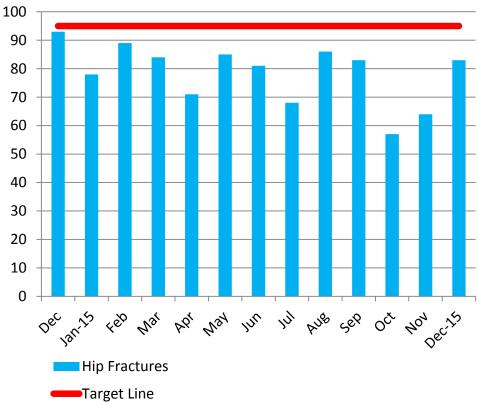


Target: 95% of patients should, where clinically appropriate, wait no longer than 48 hours for inpatient treatment of hip fractures

Compliance - 83% in December

- 116 fracture cases in total
- 42 neck of femur with 35 treated < 48 hrs.

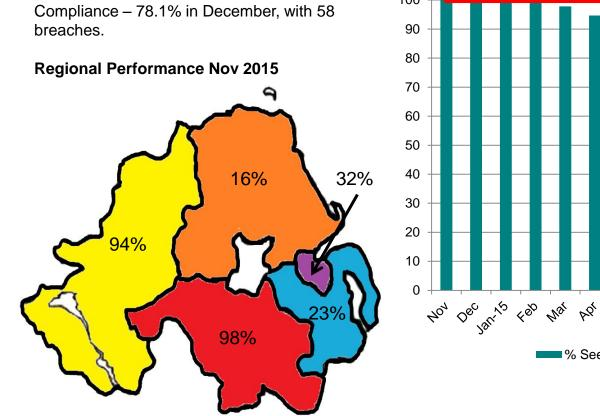


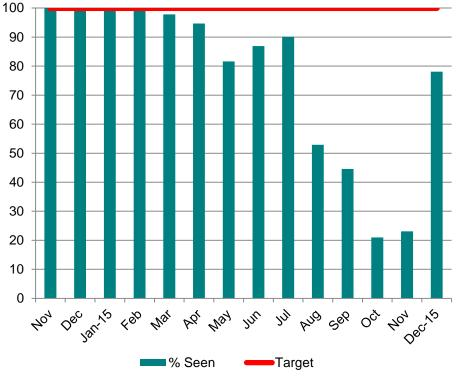


Page 22 of Scorecard



Target: All urgent breast cancer referrals should be seen within 14 days





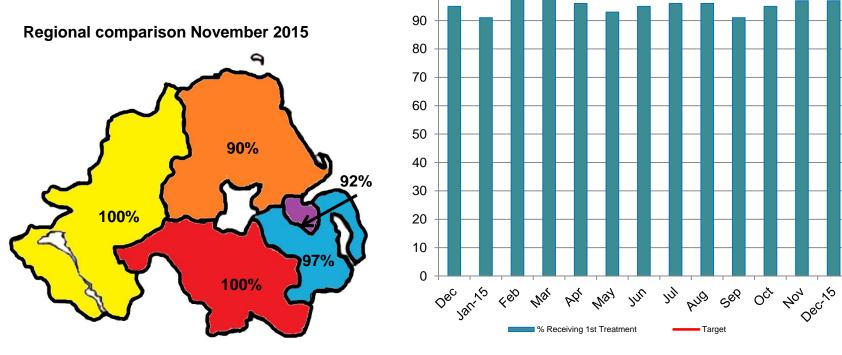
Page 24 of Scorecard



TARGET: At least 98% of patients diagnosed with cancer should receive their first definitive treatment within 31 days of a decision to treat.

100

December performance was 97% with 3 breaches.



	% RECEIVING FIRST TREATMENT - MONTHLY POSITION											
DEC	JAN	FEB	MAR	APR	MAY	JUN	JUL	AUG	SEP	OCT	NOV	DEC
95.0%	91.0%	98.0%	99.0%	96.0%	93.0%	96%	96%	97%	91%	95%	97%	97%

Page 24 of Scorecard



TARGET: At least 95% of patients urgently referred with a suspected cancer should begin their first definitive treatment within 62 days

69

Dec

5

ö

Nov

December performance was 69% with 51 breaches 100 90 **Regional comparison Nov 2015** 80 70 60 50 73% 40 64% 52 3 61 09 30 96% 20 10 0 Dec Ę Jan Feb Vay η Aug Sep Apr Mar 87% 62 DayTarget Target Line ••••••• 62 day Trend

	SUSPECT CANCER REFERRALS										
		% INC OCT – DEC									
	OCT – DEC 13	OCT – DEC 14	13 VS 14	OCT – DEC 15	14 VS 15						
GP Red Flag	1877	2339	+24.6%	2904	24.2%						
Other Red Flag	1405	1585	+12.8%	1781	+12.4%						
Total	3282	3924	+19.6%	4685	+19.4%						

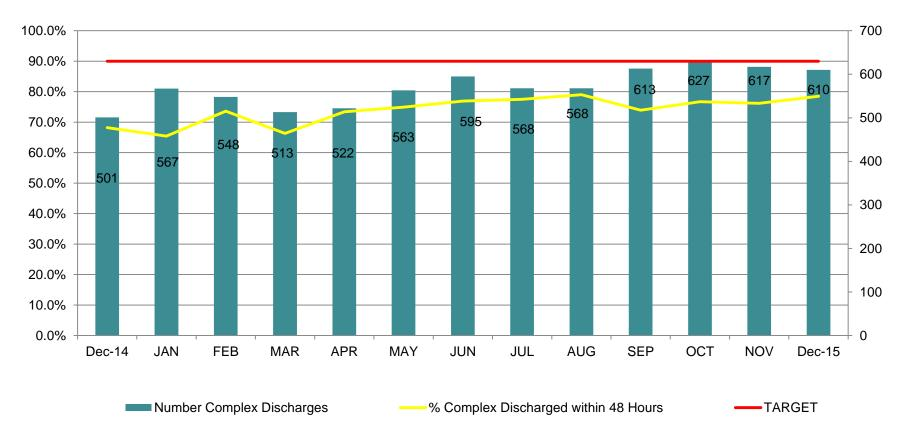
Page 24 of Scorecard



LEAD DIRECTOR: NICKI PATTERSON, DIRECTOR NURSING OLDER PEOPLE & PRIMARY CARE

Target: 90% of complex discharges should take place within 48 Hours

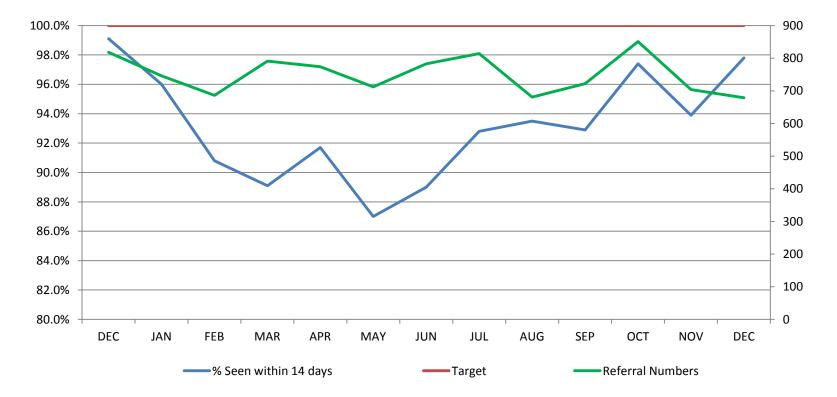
Number of Complex Discharges and Percentage of Complex Patients



Page 31 of Scorecard



Prison Healthcare - Following triage by Healthcare staff, where a prisoner is found to require a nonurgent appointment with a doctor this will be accommodated within 14 days.



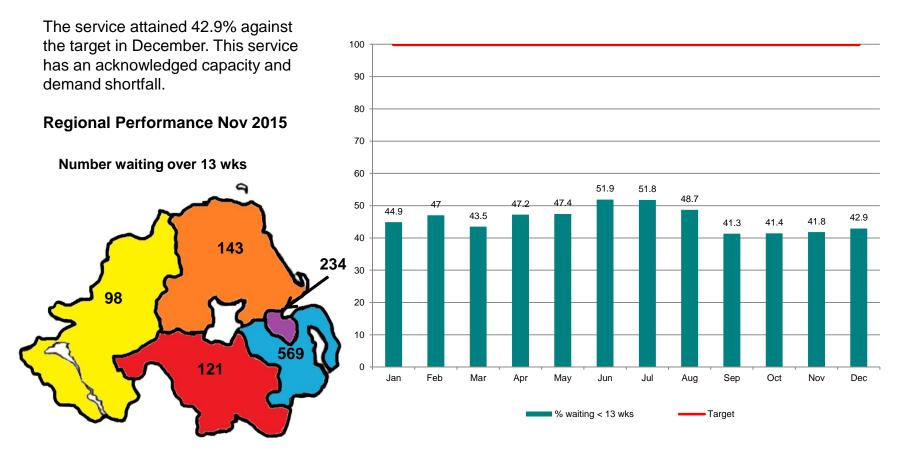
Number of Referrals for GP Appointments and % Seen within 14 Days

Page 44 of Scorecard



LEAD DIRECTOR: BRIA MONGAN, DIRECTOR OF ADULT SERVICES

Target: No patient of any age to wait longer than 13 weeks from referral to assessment and commencement of treatment in Psychological Therapies



Page 46 of Scorecard