# NI CENTRAL INVESTMENT FUND FOR CHARITIES Fund Update March 2024

## **Fund Background**

Established in 1965 through the Charities Act (Northern Ireland) 1964, the Northern Ireland Central Investment Fund for Charities (the Fund) aims to provide trustees of charities with the opportunity to invest all or part of their funds with the benefit of expert supervision. It is managed by the Department through recognised fund managers (currently LGT Wealth Management, formerly abrdn), and its investment policy is guided by a locally based Advisory Committee appointed by the Department.

#### **Fund Aim & Risk Profile**

**Aim:** The primary objective of the Fund is to generate income and thereafter long-term capital growth in real terms. The recommended investment timeframe is 5 years and over. The Fund aims to achieve an annual return of 3.5% (net of fees and charges) above the UK rate of inflation as measured by CPI, over the medium term through a combination of income and capital growth.

**Income:** The fund aims to distribute an income of 3% per annum to investors.

**Risk Profile:** Based on the definitions of risk determined by LGT Wealth Management, the portfolio is categorised as being managed with a medium high risk approach.

Fund Facts		
Launch Date:	March 1965	
Share Price:	1564.09 pence	
Fund Value:	£53,532,737	
Portfolio Manager:	LGT Wealth Management	
Cost Associated With Management Of the Fund:	0.69%*	
Dividend Payment:	Biannual - June & December	
*Information based on 2023 calendar year and % calculated against 31 December 2023 valuation.		

Performance against Benchmark (%)				
	3 Months	Rolling- 12 Months	3 Years Annualised	5 Years Annualised
Fund	4.4	10.1	5.1	6.7
Benchmark	1.5	6.8	16.0	8.2
Difference	2.9	3.3	(10.9)	(1.5)
Discrete Calendar Year Performance (%)				

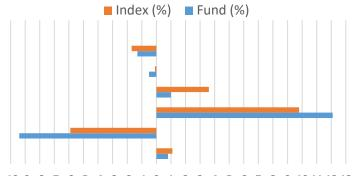
	2023	2022	2021	2020	2019	2018
Fund	9.1	-9.3	13.8	7.4	17.6	-2.8
Benchmark	6.9	14.4	9.1	4.1	12.1	-5.3
Difference	2.2	(23.7)	4.7	3.3	5.5	2.5

Current Benchmark UK CPI +3.5% p.a. (from 01/04/2019) prior to this the benchmark was a composite of 12.5% FTSE UK Gilts All Stocks, 12.5% ICE BoAML Stg non-Gilts, 50% FTSE All Share, 20% FTSE World Index Series, 5% UK LIBID 7-day rate.

All performance returns are Total Returns unless otherwise specified. Performance figures for the Fund are calculated net of the management fee.

#### **Performance Attribution for 3 Months**

Asset Class	Fund (%)	Index(%)
Government Bonds	-1.3	-1.7
Corporate Bonds	-0.5	-0.1
UK Equities	1.0	3.6
Overseas Equities	12.1	9.8
Alternatives	-9.4	-5.9
Cash	0.8	1.1



-10-9 -8 -7 -6 -5 -4 -3 -2 -1 0 1 2 3 4 5 6 7 8 9 10 11 12 13

		Benchmark	
	Fund (%)	(%)	
Total Assets	4,4	1.5	



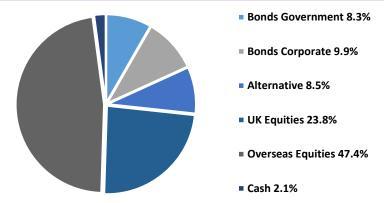
# NI CENTRAL INVESTMENT FUND FOR CHARITIES Fund Update March 2024

### **Top 10 Holdings**

- 1. Volare Offshore Fixed Interest
- 2. Shell
- 3. Microsoft
- 4. ASML
- 5. BP
- 6. UK Gov Gilts 0.25%
- 7. Taiwan Semiconductor Manufacturing
- 8. Astrazeneca
- 9. Eli Lilly & Company
- 10. CRH Ord

Total Holdings: 64 – the top 10 holdings make up 33.2% of the Fund.


# **Investment Mix**



# **Share Price Trend (Pence)**



# **Income Yield Trend (%)**



#### **Market Outlook**

Financial markets have been behaving as if central banks have won the fight against inflation, at little cost to the health of the economy. It looks possible that inflation in the US can be brought under control without a recession, although we may have to wait longer than the market initially expected before cuts begin. The UK should exit recessionary conditions in 2024.

Expectations are still finely balanced. A scenario where immaculate disinflation prevails would likely be positive for equities. However, an economic slowdown, followed by a rapid monetary policy response would be an attractive environment for high-quality fixed income. Although resilient economic activity could keep rates from moving meaningfully lower. LGT Wealth Management believe fixed income holdings should play the traditional role of providing predictable income and diversification from equities.

As inflation pressures recede, markets will turn their focus to economic growth. In a lower growth environment, companies capable of sustaining growth appear move attractive to investors. Furthermore, quality companies provide defensive characteristics in periods of market weakness. LGT have a well-established preference for high-quality equities and as such expect companies with pricing power, strong balance sheets, and durable competitive advantages to be better placed to deliver against expectations than the broader market.

LGT expect regional dispersion in economic growth, policy trajectories and sector leadership. Furthermore, elevated geopolitical tensions continue to present a risk. Cash has offered a reasonable home whilst reviewing the available opportunities, however its attraction will decline with rate cuts, not to mention the opportunity cost for long-term investors. Elsewhere, new structural growth drivers like Al are creating a host of exciting new investment opportunities for long-term investors

#### Contact

If you would like further information on the NICIFC you can contact us on:

Tel: (028) 90512604 E-mail: nicifc@communities-ni.gov.uk

Address: NICIFC, Level 5 Causeway Exchange, 1-7 Bedford Street, Belfast, BT2 7EG

Website: https://www.communities-ni.gov.uk/articles/northern-ireland-central-investment-fund-charities

Issued by Northern Ireland Central Investment Fund for Charities(NICIFC).

All information (excluding Historic Fund Performance) is sourced from LGT Wealth Management.

Past performance (actual or simulated) is not a reliable indicator of future results. The value of an investment in the Fund may fall as well as rise and investors may not get back the amount originally invested.

Portfolio and benchmark returns are preliminary estimates provided by LGT Wealth Management and have not been verified externally. They could, therefore, be liable to subsequent adjustment.

All data as at 31 March 2024