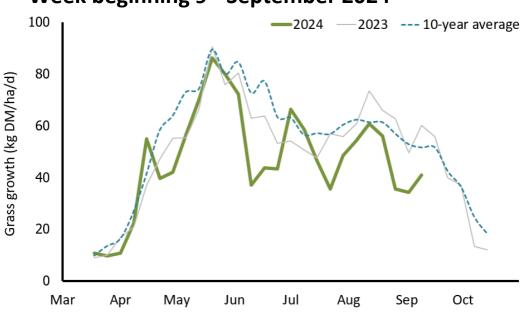


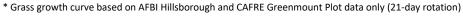


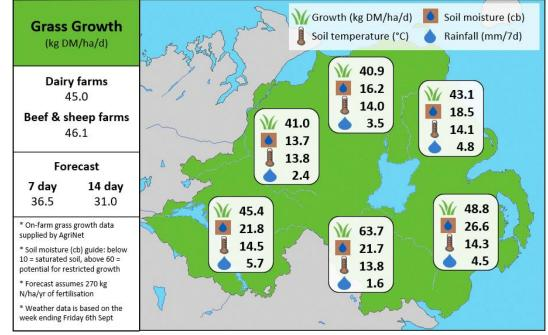




## Week beginning 9th September 2024







## **MANAGEMENT NOTES:**

- Grass growth continues to fall below the LT. av. and it is forecast to remain below.
- Sustained lower growth rates have been making it difficult to build covers. When supplementing at grass, use 12 or 24 allocations and budget the grass available.
- Adding supplement, building covers and extending the grazing season is the ideal but where ground conditions are on a knife-edge, the decision of adding supplement to build covers will be based on the likelihood of being able to utilise the grass later.
- Prioritise grazing paddocks with higher covers and heavier soils while conditions remain favourable to minimise sward damage and achieve good grass utilisation.
- The closed period for the spreading of chemical Nitrogen and Phosphorus fertiliser begins on the 15th of September 2024 and continues until 31st January 2025.

Value of Grass		Grass Quality	
Dairy — maintenance plus (M+) (kg/cow/day) *	10.1	DM (%)	13.9
Growing animals — live weight gain (kg/head/day) **	0.92	ME (MJ/kg DM)	10.8
*M+ calculated assuming: 650kg cow, and 15 kg DMI. Maintenance=75 MJ/day, 5.3 MJ/kg milk		CP (% DM)	20.0
**Beef daily gain assuming: 300 kg beef steer, and 6.6 kg DMI. Maintenance=35 MJ/day, 40 MJ/kg gain		WSC (% DM)	8.3





