

# Northern Ireland Housing Bulletin





**April-June 2021** 

Release Date: 09 September 2021

**Coverage: Northern Ireland** 

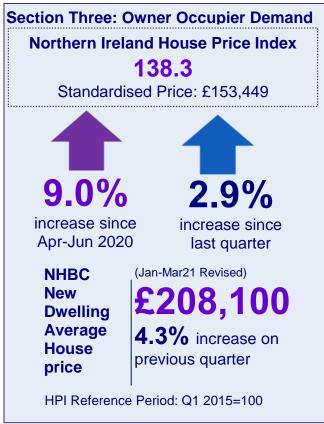
**Publication Frequency: Quarterly** 

### **Key Facts**



Between April and June 2021 there were a total of **39** Social Housing Development Programme (SHDP) starts and **96** SHDP completions.





### **Contents**

Section 1 - Supply	Page 2
Section 2 - Homelessness	
	Page 4
Section 3 - Owner Occupied Housing Demand	5 5
 Notes	Page 5
	Page 8

#### **Housing Publications**

If you have any queries or comments relating to this issue of the Housing Bulletin, please contact Professional Services Unit (PSU) via:

Telephone: (028) 9082 3585

E-mail: <a href="mailto:psu@communities-ni.gov.uk">psu@communities-ni.gov.uk</a></a><br/>Lead Statistician: Douglas Luke

Housing Team: Lesley Curry, Katie Fulton

Quarterly Housing Bulletins, along with the more comprehensive biannual 'Homelessness' report and annual 'Housing Statistics' reports, can be found at: <u>Housing Statistics homepage</u>.

If you wish to receive notification of the publications by email, please contact the above email address.

This report presents figures for the period April-June 2021. Users should note that Government rules in response to the global COVID-19 pandemic would have impacted housing market activity and subsequent collection of data in this quarter.

The Northern Ireland Housing Bulletin is produced each quarter by the Professional Services Unit (PSU) of the Department for Communities. The Bulletin contains information on starts and completions, homelessness, the House Price Index and NHBC registered new dwelling sales and prices.

PSU receives data for the Housing Bulletin from a number of data providers. PSU carries out a number of validation checks to quality assure all data received, however, responsibility for accuracy of the data supplied lies primarily with the source.

National Statistics status means that our statistics meet the highest standards of trustworthiness, quality and public value, and it is our responsibility to maintain compliance with these standards.

The continued designation of the Northern Ireland Housing Bulletin as National Statistics was confirmed in January 2019 following a <u>compliance check</u> by the Office for Statistics Regulation.

We have made a number of improvements to comply with the Code of Practice for Statistics, such as providing additional breakdowns of homelessness within the data tables and the release to add value and insight, and including hyperlinks to the data tables and appendix within the release allowing users to access them directly to enhance accessibility.

For further examples and more information, see Notes page 8.

### **SECTION ONE: SUPPLY**

Supporting information can be found in the accompanying tables and appendix

This publication reports on two different measures of social housing: Building Control Starts & Completions (page 2) and Social Housing Development Programme (SHDP) Starts & Completions (page 3). These figures often differ from each other, but this is not due to error. The same social housing units are recorded by both data providers, the difference lies in the recording criteria. See appendix for further information.

### **Building Control Starts and Completions**

- There was a total of 2,239 new dwelling starts in April-June 2021, an increase of 81.3% on the same quarter in 2020 (1,235).
- The number of private owner/speculative development new dwelling starts was 1,994, an increase of 88.6% on the same quarter in 2020 (1,057). For social housing, this figure was 245, an increase of 37.6% for the same quarter 2020 (178).
- There was a total of 2,003 new dwelling completions in April-June 2021, an increase of 189.9% on the same quarter in 2020 (691).
- The number of private owner/speculative development new dwelling completions was 1,733, an increase of 156.7% on the same quarter in 2020 (675). For social housing this figure was 270, an increase of almost 17 times the figure in the same quarter in 2020 (16).
- It is important to note that housing market activity in the period April-June 2020 was particularly affected by the COVID-19 pandemic and so the figures were much lower than would have been expected for that period.

**New Dwelling Starts** 

2,239

81.3% increase on this quarter in 2020



Private Sector

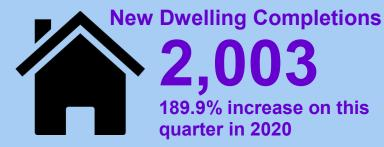
1,994
new dwelling
starts

1,733 new dwelling completions

Social Housing

245 new dwelling starts

270 new dwelling completions



## Social Housing Development Programme (SHDP) Starts and Completions

- There was a total of 39 SHDP social housing dwelling starts in April-June 2021: all were self-contained, with none shared.
- The largest proportion of SHDP new social housing dwelling starts in this quarter were New Build (87.2%). A further 7.7% were Rehabilitation, 5.1% were Existing Satisfactory Purchase and there were no Off-the-Shelf or Re-Improvement dwellings.
- There was a total of 96 SHDP social housing dwelling completions in April-June 2021: all were self-contained, with none shared.
- The largest proportion of SHDP new social housing dwelling completions in this quarter were New Build (52.1%). A further 40.6% were Off-the-Shelf, 5.2% were Existing Satisfactory Purchase, 2.1% were Rehabilitation, and there were no Reimprovement dwellings.

**SHDP Starts** 

39

87.2% were New Build in April-June 2021



Starts

39 SHDP self-contained

> 0 SHDP shared

**Completions** 

96 SHDP self-contained

> 0 SHDP shared



**SHDP Completions** 

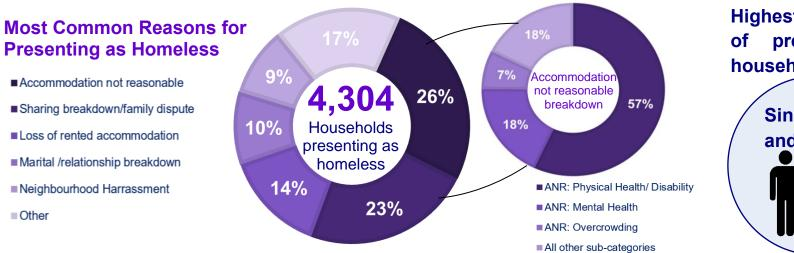
96 52.1% were New Build in April-June 2021

### **SECTION TWO: HOMELESSNESS**

Supporting information can be found in the accompanying tables and appendix.

- In total, 4,304 households presented as homeless to the Northern Ireland Housing Executive during April-June 2021. This is an increase of 596 (16.1%) on the same quarter in 2020 (3,708). It is important to note that the number of households presenting as homeless in April-June 2020 was lower than in previous years due to the COVID-19 pandemic.
- The household types with the highest proportion of homeless presenters during April-June 2021 were single males (33.8%) and families (30.4%).

  The age group with the highest number of presenters for both single males and single females was the 26 to 59 age group with 1,105 and 435 presenters respectively.
- A full duty applicant is an applicant considered by the Housing Executive to be eligible, homeless (or threatened with homelessness), in priority need and unintentionally homeless, to whom the Housing Executive owes full housing duty.
- The number of households accepted as full duty applicants for the quarter April-June 2021 was 2,712, an increase of 586 (27.6%) on the same quarter in 2020 (2,126). As with households presenting, the number of households accepted as homeless in April-June 2020 was lower than in previous years due to the COVID-19 pandemic.
- The most common reason for presenting as homeless reported by full duty applicants was accommodation not reasonable (894).
- Of those households accepted as full duty applicants during the quarter, 172 were discharged.



### SECTION THREE: OWNER OCCUPIED HOUSING DEMAND

Supporting information can be found in the accompanying tables and appendix.

#### **Northern Ireland House Price Index**

- The House Price Index, produced by Land and Property Services, provides a measure of change in the price of a standardised residential property sold in Northern Ireland. The index uses information on all verified residential property sales as recorded by Her Majesty's Revenue & Customs (HMRC).
- The reference base is Quarter 1 2015 at which the index is set to 100. Results for the most recent quarter are provisional and subject to revision. More information on the index is available at: Northern Ireland House Price Index.
- For April-June 2021, the NI House Price Index stands at 138.3. This is an increase of 2.9% on the previous guarter and an increase of 9.0% on the same guarter in 2020.
- The standardised price across all property types for this quarter is £153,449.
- Between April-June 2021 there were 7,187 verified residential property sales in Northern Ireland. This is a decrease of 2.0% from the previous quarter (7,337). The proportions of detached, semi-detached and terrace houses were relatively similar (33.3%, 31.0% and 27.7% respectively), while 8.0% were apartments.



Terrace house 142.2 £107,240

**Apartment 134**.8 £117,823

Semi-detached house 135.5 £148,083

Detached house 138.6 £232,917

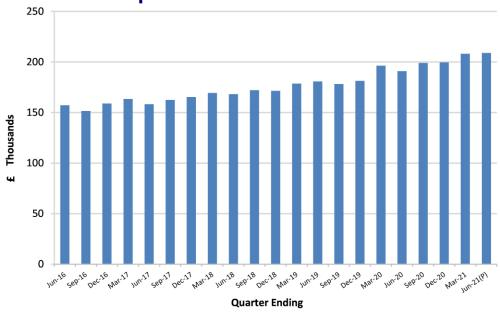


### **New Dwelling Sales and Prices**

The new dwelling sales and prices information in this section is presented by the 11 Local Government Districts (LGDs). Whilst provisional figures are provided for the latest quarter, the text will report on revised figures for January-March 2021.

- During the quarter ending March 2021, 398 (revised figure) new National House Building Council (NHBC) registered dwellings were sold, a decrease of 17.8% from the previous quarter (484) and an increase of 35.8% from the same quarter in 2020 (293).
- The average price stood at £208,100 for January-March 2021 (revised figure), which is an increase of 4.3% on the previous quarter (£199,600), and an increase of 6.0% on the same quarter in 2020 (£196,400).
- The largest number of new dwelling sales during the quarter ending March 2021 was in the Lisburn and Castlereagh LGD (80), with an average price of £227,400.

### Average Price of New Dwellings Sold – Qtr Apr-Jun 2016 to Apr-Jun 2021



### **NI Average New Dwelling Price**

January-March 2021
(Revised)

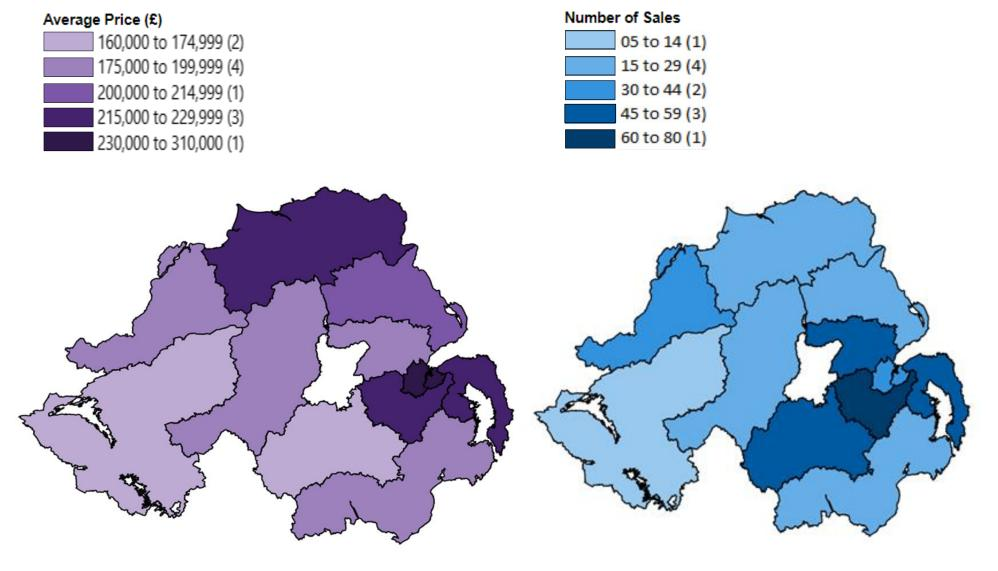
£208,100



Change since previous Quarter: 4.3% increase

Change since Jan-Mar 2020: 6.0% increase

### **New Dwelling Sales and Prices January-March 2021**



Maps produced by Professional Services Unit (DfC) using National House Building Council Sales and Prices data and OSNI mapping. This is based upon Crown Copyright Intellectual Property and is reproduced with the permission of Land and Property Services under delegated authority from the Keeper of Records of Public Records © Crown copyright and database rights MOU577.1

### **NOTES**

### 1. Symbols and Conventions

The following symbols are used in the tables accompanying this publication:

- .. Not available
- Not Applicable
- (P) Provisional
- (R) Revised
- \* Statistical disclosure applied

### 2. Changes for this release

N/A

#### 3. Changes from previous releases

In May 2020, data prior to 2016 has been removed from the accompanying publications tables. This historical data is available on request by contacting PSU.

In November 2019, to improve timeliness of information released PSU published both the April-June 2019 and July-September 2019 bulletins.

In November 2019, user engagement survey was reviewed and revised to be more in line with the homeless user engagement survey and moved to Citizen Space in order to improve accessibility.

From May 2019, 'Reasons for Homelessness' categories have been expanded for "Accommodation not Reasonable" and this is illustrated in bulletin. Building Control starts/completions and SHDP starts/completions are now displayed on separate pages. This is

From February 2019 'Reasons for Homelessness' categories have been expanded for "Accommodation not Reasonable" and "Intimidation" in Tables 2.1 and 2.3.

From November 2018, in Section Two, homelessness comparisons with the previous quarter are no longer reported. Instead comparisons with the same quarter of the previous year are made. This is based on user feedback and the potential for misinterpretation due to seasonal patterns and end of year adjustment.

### 4. User Engagement

Quarterly Housing Bulletin:

User feedback is welcome so we would like to encourage your participation in our user engagement survey, and thank you in advance:

#### **User Engagement Survey**

### 5. National Statistics

Since the latest review by the Office for Statistics Regulation, the following improvements have been made in order to continue to comply with the Code of Practice for Statistics:

- Release accessibility enhanced by including hyperlinks to the data tables and appendix within the release. This allows users to access them directly.
- House Price Index clarity and context introduced by including the reference period for HPI on the front page.

### **NOTES**

- Supply clarity and insight increased by displaying Building Control starts/completions and SHDP starts/completions on separate pages. This reduces the potential for misinterpretation.
- Homelessness value and insight added by providing additional breakdowns of homelessness within the data tables and the release.
- Appendix clarity increased by labelling each section in the appendix e.g. "SECTION 1. SUPPLY". This gives a clearer link to users between each chapter, the associated data tables and the appendix.

The statistics last underwent a <u>full assessment</u> against the <u>Code of Practice</u> in 2012-2013.

It is the Department for Communities' responsibility to maintain compliance with the standards expected of National Statistics. If we become concerned about whether these statistics are still meeting the appropriate standards, we will discuss any concerns with the Authority promptly. National Statistics status can be removed at any point when the highest standards are not maintained, and reinstated when standards are restored.

For enquiries about National Statistics, including production or achieving the standards set out by the Code of Practice for Statistics you can email the authority enquiries team (authority.enquiries@statistics.gsi.gov.uk) or phone 0845 604 1857 (Calls cost 5p per minute in addition to your phone company's access charge). If you would like to write to the National Statistics office, please send letters to: UK Statistics Authority, 1 Drummond Gate, London, SW1V 2QQ.