

Northern Ireland Benefits Statistics Summary August 2020

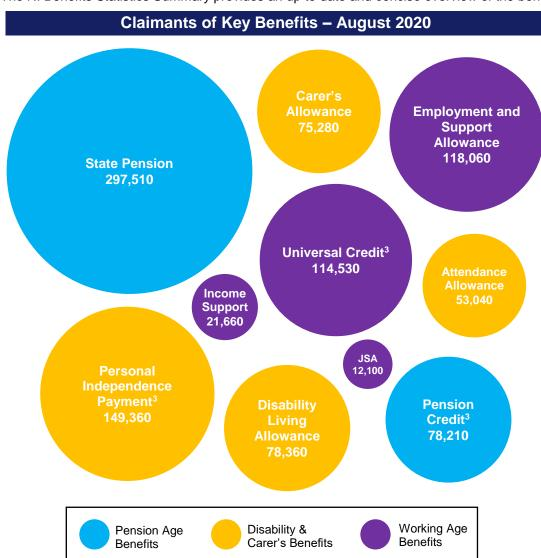


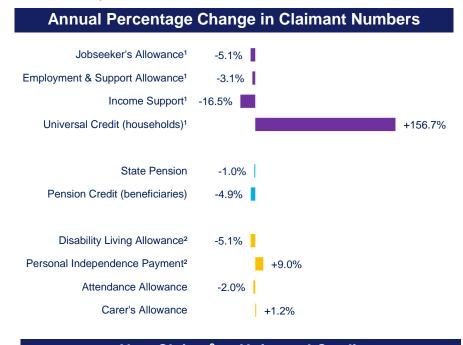
Quarterly

Coverage: Northern Ireland

Published: 25th November 2020 by Professional Services Unit (Department for Communities)

The NI Benefits Statistics Summary provides an up to date and concise overview of the benefits administered by DfC. Additional benefits statistics are available here.







¹With the introduction of Universal Credit (UC), there will be no new claimants to Income-based JSA, Income-related ESA and Income Support. UC was rolled out on a phased geographical basis from September 2017 to December 2018.

² The fall in Disability Living Allowance (DLA) claimants is due to the introduction of Personal Independence Payment (PIP) in June 2016. The rise in PIP claims is due to a combination of new claims and reassessed DLA claims.

³ Figures typically refer to claimants although Personal Independence Payment figures refer to claims in payment, Pension Credit refers to beneficiaries (claimants and partners) and Universal Credit refers to households.

Contents

Universal Credit 3 Jobseeker's Allowance 4 Employment and Support Allowance 5 Income Support 6 Disability Living Allowance 7 Personal Independence Payment 8 State Pension & Pension Credit 9 Attendance Allowance & Carer's Allowance 10 Notes 11

Issued by:

Professional Services Unit Department for Communities Causeway Exchange 1-7 Bedford Street Belfast BT2 7EG

Telephone: 028 90515424

Email: PSU@communities-ni.gov.uk

Statistician: Ben Simpson

Email: Ben.Simpson@communities-ni.gov.uk

Published: 25th November 2020 Next Publication: 24th February 2021

ISSN 2049-5773

What you need to know

The Department for Communities (DfC) publishes the Benefits Statistics Summary Bulletin each quarter. The DfC Benefit Statistics Summary brings together key statistics on the main DfC administered benefits.

Detailed **Personal Independence Payment (PIP)** and **Universal Credit (UC)** statistics are published in separate publications, available here.

Housing Benefit statistics are published in a separate publication. Housing statistics can be found here.

Note: The "Client Group Analysis" series of statistics has been suspended from this publication until further notice. These statistics will be resumed once a method of incorporating Universal Credit data into the analysis has been assessed as suitably robust.

Data notes

Figures are rounded to the nearest ten to protect individual records and some additional disclosure control has also been applied - figures are only slightly affected by these procedures. Totals may not sum due to rounding.

Time series are presented as a 5-year rolling period. Older figures are available on request.

Additional tables and data

In addition to the summary document, there are a large number of tables which enable the user to examine in further detail each benefit. These are provided to the user as:

- Supplementary benefit statistics tables for each Benefit Statistics Summary release, Excel spreadsheets are produced containing a large number of tables with much more detailed breakdowns for each benefit:
 - https://www.communities-ni.gov.uk/topics/benefits-statistics
- Jobseeker Statistics for Northern Ireland statistics are available via NOMIS: https://www.nomisweb.co.uk/Default.asp
- Department for Work and Pensions (DWP) statistics are available at: https://www.gov.uk/government/organisations/department-for-work-pensions
- Geographic statistics are available on NINIS: http://www.ninis.nisra.gov.uk/

Further information on individual benefits including eligibility criteria is available from NI Direct: https://www.nidirect.gov.uk/information-and-services/money-tax-and-benefits/benefits-and-financial-support

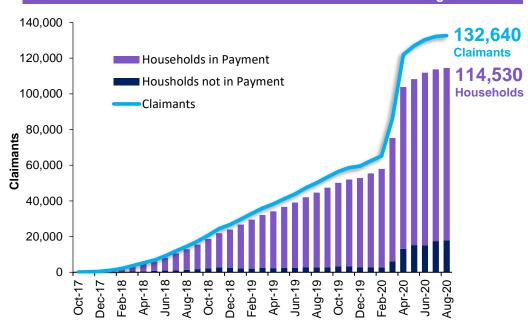
About these statistics

All of the statistics in this report are National Statistics except Universal Credit and Personal Independence Payment statistics. These are designated as Experimental Statistics.

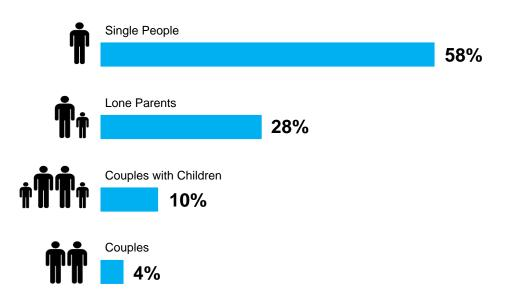
The United Kingdom Statistics Authority has designated these statistics as National Statistics, in accordance with the Statistics and Registration Service Act 2007 and signifying compliance with the Code of Practice for Official Statistics. See Note 2 for further information.

Universal Credit – Experimental Statistics

Universal Credit Households & Claimants: October 2017 - August 2020



Structure of Households in Payment – August 2020

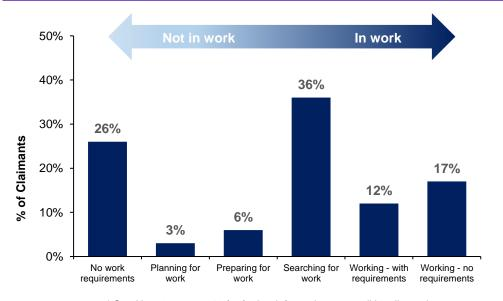


Key Facts

Universal Credit was introduced on a phased geographical basis from September 2017 to December 2018.

- The number of households on Universal Credit rose from 108,260 in May 2020 to 114,530 in August 2020. The number of claimants reached 132,640.
- Of the 132,640 claimants on Universal Credit, 36% (47,990) were in the "searching for work" conditionality regime.
- The majority of households (96,720) were in paid receipt of Universal Credit.
- In August 2020, 58% (55,880) of Universal Credit households in payment were single people without children and 28% (27,080) were lone parents.
- The average amount of Universal Credit paid to the 96,720 households in payment was £690 per month.
- See Universal Credit publication for further information.

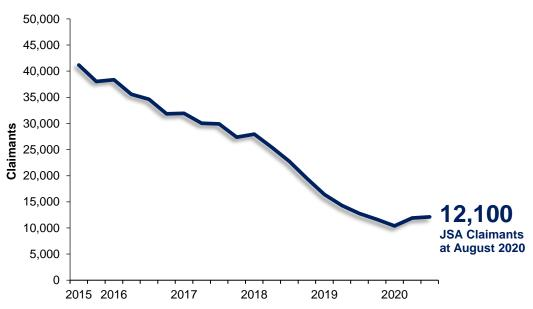
Universal Credit Claimants by Conditionality Regime – August 2020



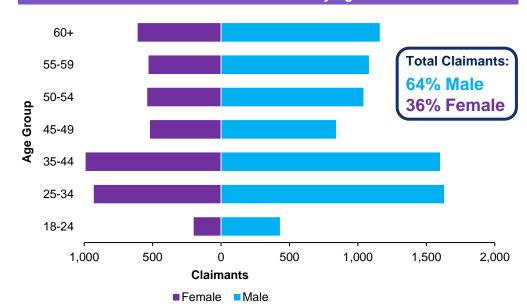
^{*} See Note 6 on page 12 for further information on conditionality regimes.

Jobseeker's Allowance - National Statistics

Jobseeker's Allowance Claimants: August 2015 - August 2020



Jobseeker's Allowance Claimants by Age and Gender

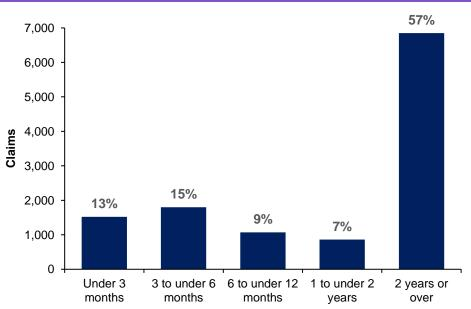


Key Facts

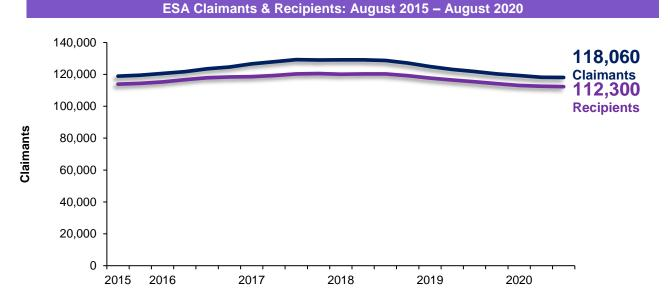
The official source of statistics for unemployment related benefits is the experimental Claimant Count, which includes Jobseeker's Allowance claimants and out-of-work Universal Credit claimants who are claiming principally for the reason of being unemployed. Details can be found here. The DfC JSA figures are presented here to enable cross-benefit analysis and provide a wider range of breakdowns.

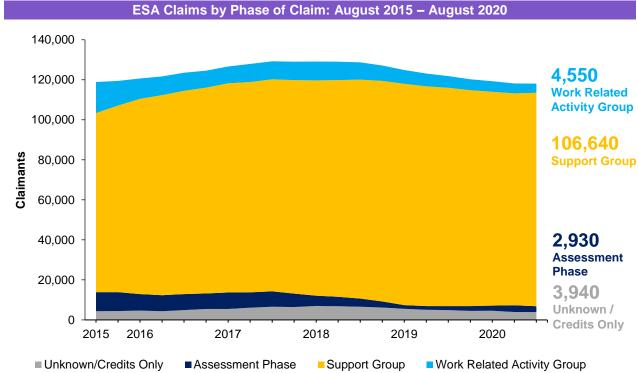
- With the introduction of Universal Credit, there will be no new claimants to Income-based JSA. However claims can still be made to New Style JSA, depending on claimants' National Insurance contributions.
- At August 2020, there were 12,100 claimants of Jobseeker's Allowance. This represents a decrease of 5.1% (650) on a year earlier and an increase of 1.8% (210) since May 2020. The decreasing trend is largely due to the introduction of Universal Credit (UC) and the recent rise in claimants can be attributed to the economic impact of the COVID-19 pandemic.
- 57% (6,850) of JSA claims had a duration of 2 years or longer.
- The average weekly Jobseeker's Allowance benefit payment was £79.25.
- See <u>supplementary tables</u> for further information.

Jobseeker's Allowance Claims by Duration of Claim



Employment and Support Allowance – National Statistics





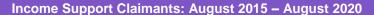
Key Facts

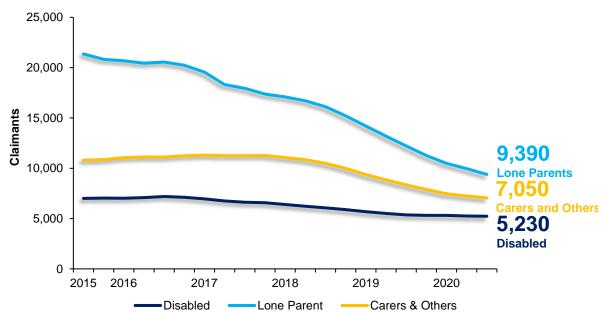
- At August 2020, there were 118,060 claimants of Employment and Support Allowance. This represents a decrease of 3.1% (3,770) on a year earlier. This decrease is mainly due to the introduction of Universal Credit.
- Of the 118,060 claimants, 51% (59,820) were female and 49% (58,240) were male.
- Of the 118,060 claimants, 4% (4,550) were in the Work Related Activity Group, 90% (106,640) were in the Support Group. The remaining 6% (6,870) were either in the assessment phase or were receiving credits only or their phase was unknown.
- The average weekly Employment and Support Allowance benefit payment was £145.70.
- See <u>supplementary tables</u> for further information. Note: due to the diminishing numbers of claimants, supplementary tables are no longer produced for Incapacity Benefit and Severe Disablement Allowance.

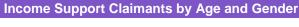
Incapacity Benefit & Severe Disablement Allowance

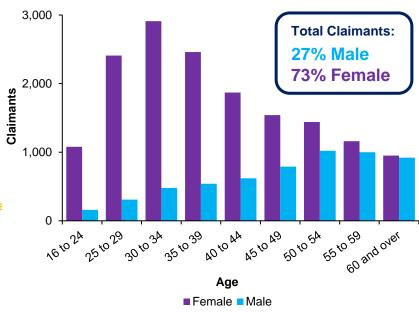
- Between 2010 and 2014, existing Incapacity Benefit and Severe Disablement Allowance customers were moved to ESA by reassessing their eligibility for the benefit. A small number of claimants remained on each benefit with numbers decreasing over time due to attrition.
- At August 2020, there were 1,430 claimants of Incapacity Benefit and 960 claimants of Severe Disablement Allowance, decreases of 90 and 120 respectively on a year earlier.

Income Support – National Statistics










Key Facts

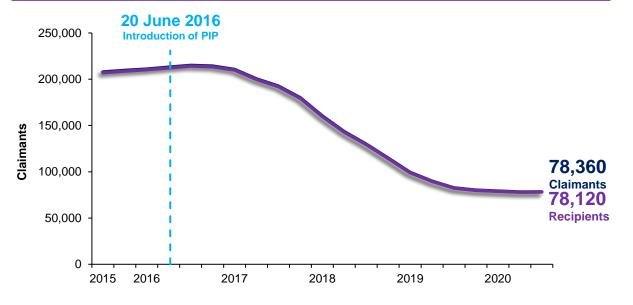
- At August 2020, there were 21,660 Income Support claimants, a decrease of 16.5% (4,290) since August 2019. This decrease is mainly due the introduction of Universal Credit (UC).
- Of the 21,660 claimants, 43% (9,390) are categorised as lone parents and 24% (5,230) are disabled.
- The average weekly Income Support payment was £143.88 for a disabled claimant and £64.07 for a lone parent.
- The number of lone parents has been affected by the Lone Parent Obligations policy changes which came into effect in 2008. An extension of this is that from January 2017 existing Lone Parents with a youngest child aged 5 or over can no longer make a new or repeat claim for income support solely on the basis of their parental status. However, for this series Lone Parents are defined as "single claimants with a child under 16".
- See supplementary tables for further information.

Universal Credit (UC)

- Universal Credit (UC) was introduced for new claims on a phased geographical basis across Northern Ireland from September 2017 to December 2018.
- With the introduction of Universal Credit, there will be no new claimants to the following benefits covered in this publication:
 - Income-based JSA
 - Income-related ESA
 - Income Support
- A summary of UC statistics is included in this bulletin.
 Detailed UC statistics are available via a <u>separate</u> publication.

Disability Living Allowance – National Statistics





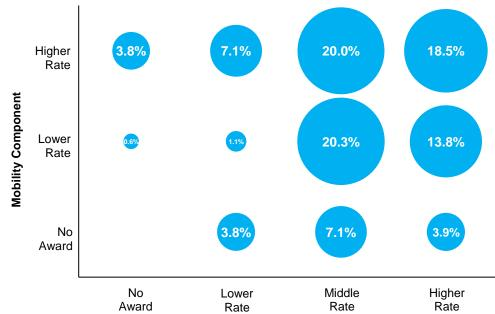
Personal Independence Payment (PIP)

- Personal Independence Payment (PIP) replaced Disability Living Allowance for claimants of working age on 20th June 2016. With the introduction of PIP there have been no new working age claimants to DLA from this date.
- The main reassessment of existing working age DLA claimants to PIP commenced in December 2016 and has now been completed. DLA claimants turning 16 will continue to be reassessed for PIP.
- A summary of PIP statistics is included in this bulletin. Detailed PIP statistics are available via a separate publication.

Key Facts

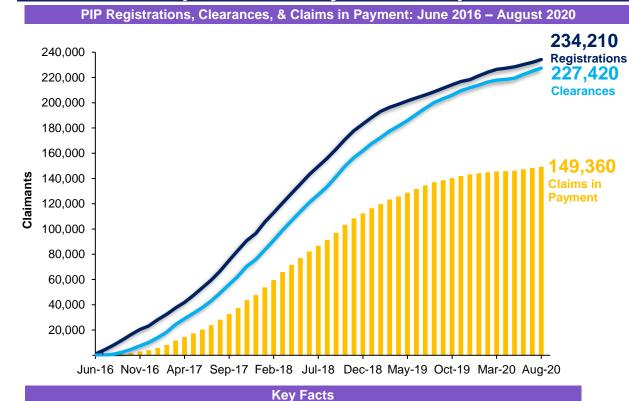
- At August 2020, there were 78,360 claimants of Disability Living Allowance, a fall of 5.1% (4,180) on a year earlier. This fall is due to the introduction of Personal Independence Payment (PIP) for claimants of working age and the managed reassessment of existing working age claimants to PIP.
- There were 78,120 recipients of DLA (those actually in receipt of a payment).
- 33% (25,490) of claimants were children (under 16), 2%, (1,490) were aged between 16 and 64 and 66% (51,390) were aged 65 and over.
- 15% (11,550) of claimants were receiving the care component only, 4% (3,450) were receiving the mobility component only and 81% (63,360) were receiving both the care and mobility components.
- 19% (14,500) of claimants were claiming the highest rate of award (i.e. higher rate mobility and higher rate care components).
- The average weekly Disability Living Allowance benefit payment was £100.97.
- See <u>supplementary tables</u> for further information.

DLA Claimants by Care/Mobility Component



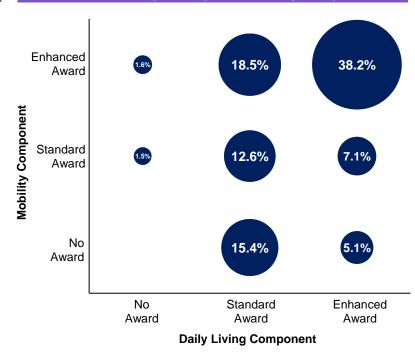
Care Component

Personal Independence Payment – Experimental Statistics



- Personal Independence Payment replaced Disability Living Allowance for claimants of working age on 20th June 2016.
- At August 2020, there were 149,360 Personal Independence Payment claims in payment. The overall award rate for Personal Independence Payment claims was 65%.
- 42% (62,360) of claims in payment had psychiatric disorders as the main disabling condition.
- 21% (30,670) of claims in payment were receiving the daily living component only, 3% (4,670) were receiving the mobility component only and 76% (114,010) were receiving both the daily living and mobility components.
- See Personal Independence Payment publication for further information.

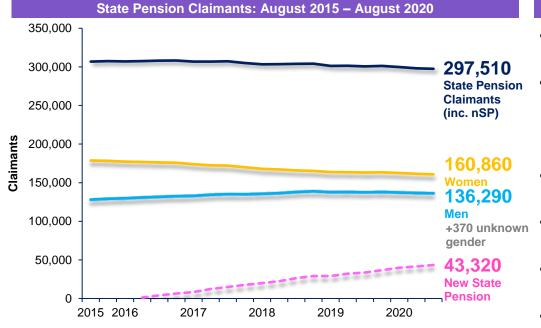
PIP Claims in Payment by Care/Mobility Component



Reassessment of Disability Living Allowance Claimants

- The main reassessment of existing working age DLA claimants to PIP commenced in December 2016 and has now been completed. DLA claimants turning 16 will continue to be reassessed for PIP.
- 76% of DLA reassessed claims are granted an award of PIP (based on initial decision).
- Of the 149,360 claims in payment, 107,630 (72%) of these are reassessed DLA claims.
- Of the 107,630 reassessed DLA claims in payment, 81,960 (76%) received an award at the enhanced rate and 47,390 (44%) received the highest level of award (i.e. enhanced daily living component and enhanced mobility component).

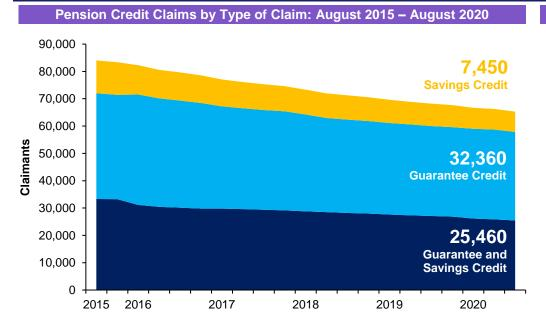
State Pension – National Statistics



Key Facts

- At August 2020, there were 297,510 claimants of State Pension, a fall of 1.0% (3,140) on a year earlier.
- 54% (160,860) of claimants were women and 46% (136,290) were men. The numbers of female State Pension claimants has decreased steadily since 2012 due to increases in women's State Pension age. Pension age for men and women increased from 65 to 66 between November 2018 and October 2020. Further information is available here.
- The average weekly State Pension amount in payment at August 2020 was £158.68, an increase of £6.30 since August 2019.
- New State Pension (nSP) was introduced for people reaching State Pension age from 6 April 2016. At August 2020 there were 43,320 nSP recipients.
- There are a small number of claims (370) for which limited information is available at present. For more information see note 3 on page 12.
- See <u>supplementary tables</u> for further information.

Pension Credit – National Statistics



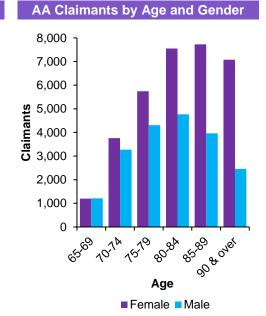
Key Facts

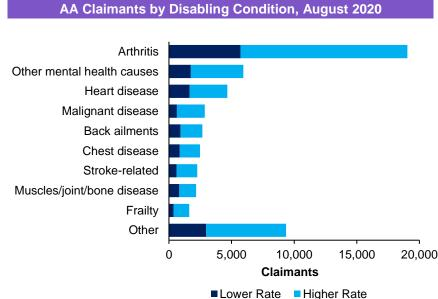
- At August 2020, there were 65,280 claimants of Pension Credit, a fall of 4.3% (2,910) on a year earlier.
- There were 78,210 beneficiaries (claimants and partners), a fall of 4.9% (4,050) on a year earlier. 83% (65,280) of beneficiaries were claimants and 17% (12,930) were partners.
- Of all beneficiaries (claimants and partners), 54% (42,300) were female and 46% (35,910) were male. Of all claimants, 60% (39,320) were female and 40% (25,960) were male.
- The average weekly Pension Credit benefit payment was £69.05.
- The downward trend in the number of Pension Credit claimants is mainly due to the increase in State Pension age and the increase in State Pension amounts.
- See <u>supplementary tables</u> for further information.

Attendance Allowance – National Statistics

Key Facts

- At August 2020 there were 53,040 claimants of Attendance Allowance, a decrease of 2.0% (1,060) on a year earlier.
- Of the 53,040 claimants, 49,940 (94%) were recipients and 3,100 (6%) were receiving credits only.
- 62% (33,060) of claimants were female and 38% (19,980) of claimants were male.
- 63% (33,560) of claimants were aged 80 or over.
- 69% (36,710) of claimants were receiving the higher rate of award.
- See <u>supplementary tables</u> for further information.

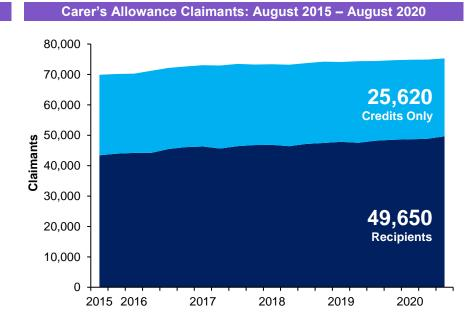


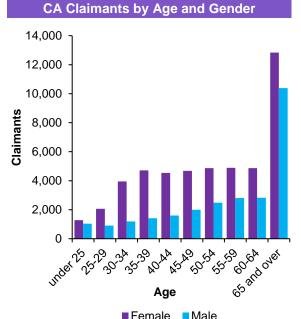


Carer's Allowance – National Statistics

Key Facts

- At August 2020, there were 75,280 claimants of Carer's Allowance, an increase of 1.2% (860) on a year earlier.
- Of the 75,280 claimants, 49,650 were recipients and 25,620 were receiving credits only.
- Of all claimants, 65% (48,660) were female and 35% (26,610) were male.
- Of all claimants, 69% (52,070) were of working age and 31% (23,200) were of pension age.
- See <u>supplementary tables</u> for more information.





Request for User Feedback

DfC are continuing to reach out to users of this publication to better understand how the statistics are being used and whether there are any improvements that can be made.

We want to hear from people who use the figures within the Benefit Statistics Summary. We would like to find out what people use the statistics for and to make sure that the publication is as useful as it can be. PSU also wishes to assess how we communicate with users on an ongoing basis.

We would appreciate if you completed a short questionnaire to give us your views on the publication. An online version of this questionnaire is available at the following link: http://www.smartsurvey.co.uk/s/U2UE1/

Alternatively, a hard copy can be requested by emailing psu@communities-ni.gov.uk

Many thanks for your time.

Notes

1. Glossary of terms

Claimants: The number of clients on the administrative system at the reference date.

Recipients/Beneficiaries: The number of clients on the administrative system at the reference date who received a benefit payment. For Pension Credit this includes

partners.

Households (Universal Credit): Households are counted as being on Universal Credit where a claimant or claimants within the household are included in the count of

claimants.

Credits Only: The number of clients entitled to the benefit, but who do not actually receive a payment.

2. National Statistics Code of Practice

National Statistics status means that our statistics meet the highest standards of trustworthiness, quality and public value and it is our responsibility to maintain compliance with these standards.

In June 2013, the United Kingdom Statistics Authority designated these statistics as National Statistics, in accordance with the Statistics and Registration Service Act 2007 and signifying compliance with the Code of Practice for Official Statistics. In November 2020, the Office for Statistics Regulation conducted a compliance check on these statistics and confirmed that they should continue to be designated as National Statistics. Further details can be found here">here.

It is the Department for Communities' responsibility to maintain compliance with the standards expected of National Statistics. If we become concerned about whether these statistics are still meeting the appropriate standards, we will discuss any concerns with the Authority promptly. National Statistics status can be removed at any point when the highest standards are not maintained, and reinstated when standards are restored.

Since designation as National Statistics, we have continued to comply with the Code of Practice for Statistics, and have made the following improvements:

- Moved to a more simplified and visually appealing format, explaining our statistics so that they can be better understood by all users.
- Introduced improved validation procedures to ensure quality.
- Revised outputs to reflect the impact of Welfare Reform on benefits contained in this publication, including incorporating Experimental Personal Independence Payment and Universal Credit statistics.

3. Data source and quality

All statistics are based on 100% extracts from the benefit administrative systems. Data is partially validated and is deemed of sufficiently high quality to report on. Data is extracted at 2 weekly, 4 weekly or 6 weekly intervals. Data is represented as end of reported month to aid presentation, but actual extract data will not generally be exactly this date. The statistics show the number of people claiming benefit on the extract date.

As data is taken from live administrative systems, it relies on the customer reporting correct information about themselves and staff correctly inputting this data into the system. This does not always occur. Recent estimates (2018) indicate that approximately 2.3% of expenditure on benefits is misallocated due to fraud and error. Additional errors that do not result in an incorrect payment can also occur. The Department engages in initiatives to reduce fraud and error in the benefit systems on an ongoing basis.

From July 2020, some new claims to State Pension have been administered through the new "Get Your State Pension" (GYSP) service. At present, limited information is available from the new system and where it is not available, this is reflected in this publication as "unknown" data. However, there is no overlap with claimants from the existing system and totals from the two systems can be combined to produce an overall total of State Pension claimants. At August 2020, there were 370 live claimants on the new system. We expect to have more information on these claims for future editions of this publication.

4. Rounding/Disclosure control

The accuracy of statistics may be slightly effected by rounding and/or disclosure control. Even when data (either administrative or sample) do not contain National Insurance number, name and address it may still be possible to identify someone. Say, for example, a data table showed disability type, by ethnicity, within small geographic areas. Some of the cells in the table may only contain one person. It is possible in such cases for personal and sensitive information to be deduced. This is data disclosure and in DfC steps are taken to ensure that it doesn't happen. As an additional protective measure, details of the disclosure control methodology are not published.

5. Measure of unemployment related benefits

The official source of statistics for unemployment related benefits is the experimental Claimant Count, which includes Jobseeker's Allowance claimants and out-of-work Universal Credit claimants who are claiming principally for the reason of being unemployed. Details can be found here">here.

The DfC JSA figures are presented in this publication because they are consistent with the other benefits used to produce DfC National Statistics and permit a wider set of breakdowns and cross-benefit analysis.

6. Universal Credit Conditionality Regimes

Conditionality regime specifies the category a claimant is in at the end of any given month. Conditionality refers to those work-related activities an eligible adult will have to carry out in order to retain eligibility for Universal Credit. Each eligible adult will fall into one of six conditionality regimes based on their capacity and circumstances. Different members of a household may be subject to the same or different requirements. As circumstances change claimants can also transition between different levels of conditionality.

The conditionality regimes within this publication have been taken from the Universal Credit Full Service system (UCFS) and renamed in order to aid the reader. 'No work requirements' covers the UCFS category 'no work related requirements', 'planning for work (light touch out of work)', 'preparing for work (work preparation and work focused interview)', 'searching for work (intensive)', 'working with requirements (light touch in work)' and 'working no requirements (no work related requirements)'. Conditionality Regimes are detailed in the following table:

No work requirements	Not expected to work at present. Health or caring responsibility prevents claimant from working or preparing for work.
Planning for work	Expected to work in the future. Lone parent/lead carer of child aged 1. Claimant required to attend periodic interviews to plan for
	their return to work.
Preparing for work	Expected to start preparing for future even with limited capability for work at the present time or parent of a child aged 2. The
	claimant is expected to take reasonable steps to prepare for working including Work Focused Interview.
Searching for work	Not working, or with very low earnings. Claimant is required to take action to secure work - or more/better paid work. The Work
	Coach supports them to plan their work search and preparation activity.
Working - with requirements	In work but could earn more, or not working but has a partner with low earnings.
Working - no requirements	Individual or household earnings over the level at which conditionality applies. Required to inform Department for Communities of
	changes of circumstances, particularly if at risk of decreasing earnings or losing job.

7. Welfare Reform

Universal Credit (UC) was introduced for new claims on a phased geographical basis across Northern Ireland from September 2017 to December 2018. With the introduction of UC, there will be no new claimants to the following benefits covered in this publication: Income-based JSA, Income-related ESA and Income Support. A summary of UC statistics is included in this bulletin. Detailed UC statistics are available via a <u>separate publication</u>.

From 20 June 2016, DLA has been replaced for working age claimants by Personal Independence Payment (PIP). There have been no new working age claimants to DLA from this date. Reassessment of existing DLA claimants to PIP began in December 2016 and has now been completed. Claimants turning 16 will continue to be reassessed for PIP. A summary of PIP statistics is included in this publication as Experimental Statistics. Detailed PIP statistics can be found in a separate publication here.

The age at which women reach State Pension age gradually increased from 60 to 65 between May 2010 and November 2018. From November 2018 to October 2020, the State Pension age for men and women will continue to increase to 66. The changes will introduce a small increase to the number of working age benefit claimants and a small reduction to the number of pension age claimants. More information is available from NI Direct.

The Lone Parent Obligation policy came into effect from 24th November 2008; Lone Parents with a youngest child aged 12 or over were no longer able to make a new or repeat claim for Income Support solely on the basis of their parental status. Existing Income Support Lone Parents with a youngest child aged 12 or over had their eligibility removed over a period of time commencing 2nd March 2009. From October 2009, this policy was extended to Lone Parents with a youngest child aged 10 or 11 and from October 2010, was extended to Lone Parents with a youngest child aged 7 or over. From January 2017, the policy has been extended to Lone Parents with a youngest child aged 5 or over. Many affected Lone Parents will leave Income Support and claim Jobseeker's Allowance. However, there are exceptions to these rules where the youngest child can legitimately be over the ages mentioned above. Similarly, some former Lone Parents remain on Income Support for other reasons (e.g. they have a long term caring responsibility and claim Carer's Allowance). However for this series, lone parents are defined as "single IS claimants with a child under 16".

8. Known issues, changes and revisions

Changes for this release

From July 2020, some new claims to State Pension have been administered through the new "Get Your State Pension" (GYSP) service. At present, limited information is available from the new system and where it is not available, this is reflected in this publication as "unknown" data.

Previous changes - May 2020 (released August 2020)

Client Group Analysis statistics were suspended until a suitably robust method of incorporating Universal Credit data has been established.

Population figures were updated to the most recent mid-year estimates (2019).

9. Great Britain statistics

Benefit statistics to cover Great Britain (England, Scotland and Wales) only are produced by the Department for Work and Pensions (DWP) and are available here.

10. Other National and Official Statistics issued by the Department for Communities

Other National and Official Statistics produced by the Department for Communities can be found on the DfC website here.